PUBLIC ACCESS TO INFORMAL AND FORMAL JUNE 2020 COUNTY COMMISSION MEETINGS

In accordance with the Governor's Executive Order regarding limiting gatherings to prevent the further spread of COVID-19, and allowing public meetings to be conducted by electronic means, the informal and formal June 2020 County Commission meetings will not be open to the public but can be viewed on the county website mcgtn.org via YouTube video. Limiting public access to these meetings is necessary to protect the public health, safety, and welfare in light of COVID-19.

NOTICE TO THE PUBLIC

May 29, 2020

Notice is hereby given that any member of the public who would like to address the Montgomery County Commission regarding a zoning case, or for the budget public hearing, may come to the Montgomery County Courthouse training room on the first floor on June 1 at 5 p.m. for the **budget public hearing, and 6 p.m. for zoning cases**. Comments will start promptly at 5 p.m. and 6 p.m., respectively, and are limited to three minutes.

Residents can address the commission at the informal commission meeting on June 1 by going to the training room on the first floor of the Montgomery County Historic Courthouse at 1 Millennium Plaza to address the county commission through a virtual meeting program called WebEx. A Montgomery County employee will guide the public addressee through the process.

Speakers for zoning cases are limited to three for and three against in each zoning case. Space in the training room will be limited to six people in order to practice social distancing. Individuals will be asked which case they will be speaking on and directed to enter in the order of the zoning cases that will be presented. Depending on the number of people who come to present, some individuals may need to wait for their turn outside before addressing the county commission.

If you have any questions, please contact Shelly Baggett at smbaggett@mcgtn.net, or by calling 931-648-5787.

CALL TO ORDER - Mayor Durrett

ROLL CALL

PUBLIC HEARING ZONING RESOLUTION

NOTICE: The Statutorily mandated Public Comment at any Public Hearing conducted by the Montgomery County Commission as required by law, must be in writing and submitted by email or attachment to Shelly Baggett smbaggett@mcgtn.net. Public comments timely delivered will be identified at the meeting as having been received, and prior to the meeting will have been delivered in writing to each member of the Montgomery County Commission by electronic means and will be retained as a part of the official record. The public comment must be received at the email address above on or before 12:00 noon on the Friday proceeding the informal Montgomery County Commission which will occur normally on the following Monday, but in some cases on Tuesday by notice to the public. The deadline will remain the same Friday before the meeting whether on Monday or Tuesday.

CZ-8-2020 Application of Donna and Roger Wallace from AG to R-1

- Public Comment Attached Chris Blackwell
- Public Comment Attached Ronnie Wallace
- Public Comment Attached Corey Baynham
- Public Comment Attached Millard House, CMCSS
- Public Comment Attached Jennifer Wallin
- Public Comment Attached Dewayne Gee
- Public Comment Attached Andrea Palomaki

Public comments are held onsite via WebEx from HR Training room.

AB-1-2020 Approving the Vacation of a Portion of Butts Drive

CLOSE PUBLIC HEARING

RESOLUTIONS

20-6-1*	Resolution to Accept Office of Domestic Preparedness State Homeland Security		
	Program 34101-18820 and to Appropriate Funds		

- **20-6-2*** Resolution of the Montgomery County Board of Commissioners Appropriating Funds for the Construction of a 12-Classroom Addition at Oakland Elementary School
- **20-6-3*** Resolution of the Montgomery County Board of Commissioners Appropriating Funds for the Construction of a 12-Classroom Addition at West Creek Elementary School
- **20-6-4** Resolution of the Montgomery County Board of Commissioners Approving Amendments to the 2019-20 School Budget
- **20-6-5*** Resolution Requesting Funds in the Amount of Two Million Ninety-Seven Thousand Ninety-Nine Dollars (\$2,097,099) From the State of Tennessee for the Governor's Local Government Support Grant
- **20-6-6** Resolution to Amend the Budgets of Various Funds for Fiscal Year 2020 in Certain Areas of Revenues and Expenditures
- **20-6-7** Resolution to Levy a Tax Rate in Montgomery County, Tennessee for the Fiscal Year Beginning July 1, 2020

- 20-6-8 Resolution Making Appropriations for the Various Funds, Departments, Institutions, Offices, and Agencies of Montgomery County, Tennessee for the Fiscal Year Beginning July 1, 2020 and Ending June 30, 2021 (FY21) and Approving the Funding of Non-Profit Charitable Organizations in Accordance with TCA §5-9-109
- 20-6-9* Resolution Requesting a Study by the Clarksville Montgomery County Regional Planning Commission to Recommend Modification of M2 Zoning for a Proposed Montgomery County Zoning Resolution for Purpose for "Use Permit on Review" for Outdoor Suppressed and Unsuppressed Quality Assurance Testing Applications in the M2 Zone

(will require suspending rules)

20-6-10 Resolution to Accept and Appropriate Funds from the Department of Justice, Office of Justice Programs, Bureau of Justice Assistance Fiscal Year 2020 Coronavirus Emergency Supplemental Funding Program and the Unappropriated Fund Balance

REPORTS

- 1. * Commission Minutes Dated May 11, 2020
- 2. * County Clerk's Report and Notary List
- 3. * Nominating Committee Nominations
- 4. * County Mayor Nominations and Appointments

REPORTS FILED

- 1. Revised April 2020 Trustee's Report
- 2. CMCSS Quarterly Finance Report
- 3. CMCSS Quarterly Construction Report

ANNOUNCEMENTS

- 1. If you have any suggested items for the 2021 Legislative Agenda, please email them to Michelle Newell at manewell@mcgtn.net and Melisa Smith at mfsmith@mcgtn.net.
- 2. Ribbon cutting for the Fredonia Park Community Center is scheduled for Wednesday, June 10 at 4:00 pm.
- 3. Please remind your district's residents to participate in the 2020 Census. Those who have not participated will be visited at their home by a census representative. Participation in the census is critical in determining how much federal funding our community will receive for the next 10 years.

ADJOURN

* CONSENT AGENDA CONSIDERATION

Items in this portion of the agenda are considered to be routine and non-controversial by the County Commission and may be approved by one motion; however, a member of the County Commission may request that an item be removed for separate consideration.

RESOLUTION OF THE MONTGOMERY COUNTY BOARD OF COMMISSIONERS AMENDING THE ZONE CLASSIFICATION OF THE PROPERTY OF DONNA & ROGER WALLACE

WHEREAS, an application for a zone change from AG Agricultural District to R-1 Single-Family Residential District has been submitted by Donna & Roger Wallace and

WHEREAS, said property is identified as County Tax Map 058, parcel 006.00 & 006.01, containing 318 acres, situated in Civil District 13, located Property fronting on the south frontage of Rossview Rd. south of the Rossview Rd. & Browning Way intersection & east of the eastern terminus of Collins View Way; and

WHEREAS, said property is described as follows:

"SEE EXHIBIT A"

WHEREAS, the Planning Commission staff recommends APPROVAL and the Regional Planning Commission recommends APPROVAL of said application.

NOW, THEREFORE, BE IT RESOLVED by the Montgomery County Board of County Commissioners assembled in regular session on this 8th day of June, 2020, that the zone classification of the property of Donna & Roger Wallace from AG to R-1 is hereby approved.

Duly passed and approved	this 8th day of June, 2020.	
	Sponsor	
	Commissioner	Ceck
	Approved	
Attested:	Cour	nty Mayor
County Clerk		

"EXHIBIT A"

Beginning an iron pin (old), said pin being the northwestern corner of the Kitty Seay Properties as recorded in Vol. 551, page 1659 ROMCT, said pin being N 81° 53' E for a distance of 629 feet from the centerline intersection of Browning Way and Fantasia Way, said point also being the southern right of way of Rossview Road and the western property line of the Kitty Seay property, said point also being the north east corner of the herein described parcel; Thence, with said Kitty Seay property, S 10° 05' 45" W for a distance of 165.63 feet to a point on a line, said point being the western property line of the Debra Seay property as described in ORV 382, page 2287; Thence, leaving said Kitty Seay property and with said Debra Seay property, S 10° 05' 45" W for a distance of 175.55 feet to a point on a line, said point being the western property line of the Betty Phillips property as described in ORV 425, page 247; Thence, leaving said Kitty Seay property and with said Phillips property, S 10° 05' 44" W for a distance of 225.28 feet to a point on a line, said point being the western property line of the Meta Silvey Family Limited partnership property as described in ORV 1509, page 688; Thence, leaving said Phillips property and with said Meta Silvey Family Property for the next 4 calls, S 10° 05' 45" W for a distance of 240.16 feet to a point on a line; Thence, S 10° 05' 44" W for a distance of 234.20 feet to a point on a line; Thence, S 87° 09' 04" E for a distance of 529.33 feet to a point on a line; Thence, S 06° 22' 39" W for a distance of 2419.35 feet to a point on a line, said point being the northern line of the Red River; Thence, leaving said Meta Silvey Family Limited partnership property and along said Red River for the next 10 calls, S 50° 39' 51" W for a distance of 344.30 feet to a point on a line; Thence, S 16° 35' 54" W for a distance of 418.03 feet to a point on a line; Thence, S 07° 22' 51" E for a distance of 1196.06 feet to a point on a line; Thence, S 42° 23' 42" E for a distance of 236.60 feet to a point on a line; Thence, S 02° 34' 36" E for a distance of 1328.18 feet to a point on a line; Thence, S 23° 57' 13" W for a distance of 912.36 feet to a point on a line; Thence, S 52° 43' 28" W for a distance of 689.74 feet to a point on a line; Thence, S 74° 16' 12" W for a distance of 463.18 feet to a point on a line; Thence, S 88° 22' 39" W for a distance of 476.60 feet to a point on a line; Thence, N 83° 45' 23" W for a distance of 621.52 feet to a point on a line, said point being the eastern property line of the Moore Construction Inc. property as described in ORV 1561, page 339, said point also being the southwestern corner of the herein described parcel; Thence, with said Moore Construction property for the next 3 calls, N 07° 51' 43" E for a distance of 3254.40 feet to a point on a line; Thence, N 07° 51' 43" E for a distance of 310.59 feet to a point on a line; Thence, N 09° 51' 34" E for a distance of 568.23 feet to a point on a line, said point being the eastern property line of the Stones Manor HOA as described in Plat Book 'G' page 170; Thence, with said Stones Manor Subdivision lots 13-29; for the next 2 calls, N 10° 05' 07" E for a distance of 1027.22 feet to a point on a line; Thence, N 08° 32' 33" E for a distance of 1482.78 feet to a point on a line, said point being the southeastern corner of the Moore Construction Inc. property as described in ORV 1934, page 2110; Thence, leaving said Stones Manor Subdivision and along said Moore Construction Inc. property for the next 2 calls, N 08° 23' 01" E for a distance of 633.35 feet to a point on a line; Thence, N 08° 30' 22" E for a distance of 470.43 feet to a point on a line, said point being the southern right of way of Rossview Road and the north west corner of the herein described parcel; Thence, with said Rossview Road right of way for the next 4 calls, N 56° 42' 14" E for a distance of 24.24 feet to a point on a line; Thence, S 82° 22' 49" E for a distance of 172.35 feet to the beginning of a curve; Said curve turning to the left through an angle of 24° 25' 06", having a radius of 800.06 feet, and whose long chord bears N 85° 24' 35" E for a distance of 338.39 feet; Thence, N 73° 11' 59" E for a distance of 118.64 feet to a point on a line, said point being the north west corner of the Donna Wallace property as described in ORV 1895. Page 147; Thence, continuing with said Rossview Road right of way and along said Donna Wallace property, N 73° 43' 53" E for a distance of 30.06 feet to a point on a line; Thence,

leaving said Donna Wallace property and along with said Rossview Road right of way for the next 3 calls, N 72° 29' 58" E for a distance of 138.06 feet to the beginning of a non-tangential curve, Thence, on a curve turning to the left through an angle of 35° 25' 11", having a radius of 833.93 feet, and whose long chord bears N 55° 10' 27" E for a distance of 507.36 feet to a point on a line; Thence, N 41° 21' 08" E for a distance of 43.42 feet to the point of beginning, said parcel containing 13,876,794 Square Feet or 318.57 Acres, more or less.

COUNTY ZONING ACTIONS

The following case(s) will be considered for final action at the formal session of the Board of County Commissioners meeting on: **Monday, June 8, 2020**. The public hearing will be held on: **Monday, June 1, 2020**.

CASE NUMBER: CZ-8-2020

Applicant:

Donna & Roger Wallace

Agent:

Chris Blackwell

Location:

Property fronting on the south frontage of Rossview Rd. south of the Rossview Rd. &

Browning Way intersection & east of the eastern terminus of Collins View Way.

Request:

AG Agricultural District

to

R-1 Single-Family Residential District

County Commission District: 19

STAFF RECOMMENDATION: APPROVAL

PLANNING COMMISSION RECOMMENDATION: APPROVAL

CLARKSVILLE-MONTGOMERY COUNTY REGIONAL PLANNING STAFF REVIEW - ZONING

<u>RPC MEETING DATE 5/27/2020</u> <u>CASE NUMBER: CZ - 8 - 2020</u>

NAME OF APPLICANT:Donna & Roger Wallace

AGENT: Chris Blackwell

GENERAL INFORMATION

TAX PLAT: 058 PARCEL(S): 006.00 & 006.01

ACREAGE TO BE REZONED: 318

PRESENT ZONING: AG

PROPOSED ZONING: R-1

EXTENSION OF ZONING

CLASSIFICATION: YES TO THE WEST

PROPERTY LOCATION: Property fronting on the south frontage of Rossview Rd. south of the Rossview Rd. &

Browning Way intersection & east of the eastern terminus of Collins View Way.

CITY COUNCIL WARD: COUNTY COMMISSION DISTRICT: 19 CIVIL DISTRICT: 1

DESCRIPTION OF PROPERTY: Rolling hills currently being used for row crops. Areas with treelins & multiple sinkholes

onsite.

APPLICANT'S STATEMENT To allow for single family development **FOR PROPOSED USE:**

GROWTH PLAN AREA: <u>UGB</u> PLANNING AREA: Rossview Planning Area

PREVIOUS ZONING HISTORY:

CLARKSVILLE-MONTGOMERY COUNTY REGIONAL PLANNING STAFF REVIEW - ZONING DEPARTMENT COMMENTS

 ☒ GAS AND WATER ENG. SUPPORT MGR. ☒ GAS AND WATER ENG. SUPPORT COOR. ☐ UTILITY DISTRICT ☒ CITY STREET DEPT. ☐ TRAFFIC ENG ST. DEPT. ☒ COUNTY HIGHWAY DEPT. ☒ CEMC ☐ DEPT. OF ELECTRICITY (CDE) 	 ☑ ATT ☐ FIRE DEPARTMENT ☑ EMERGENCY MANAGEMENT ☐ POLICE DEPARTMENT ☑ SHERIFF'S DEPARTMENT ☐ CITY BUILDING DEPT. ☑ COUNTY BUILDING DEPT. ☑ SCHOOL SYSTEM OPERATIONS ☐ FT. CAMPBELL 	☐ DIV. OF GROUND WATER ☐ HOUSING AUTHORITY ☐ INDUSTRIAL DEV BOARD ☐ CHARTER COMM. ☐ Other	
1. CITY ENGINEER/UTILITY DISTRICT:	Clks. G & W. May require water & se	ewer system upgrades.	
2. STREET DEPARTMENT/ COUNTY HIGHWAY DEPARTMENT:	No Comment(s) Received		
3. DRAINAGE COMMENTS:	Comments received from department	and they had no concerns.	
4. CDE/CEMC:	No Comment(s) Received		
5. FIRE DEPT/EMERGENCY MGT.:	Comments received from department and they had no concerns.		
6. POLICE DEPT/SHERIFF'S OFFICE:	No Comment(s) Received		
7. CITY BUILDING DEPARTMENT/ COUNTY BUILDING DEPARTMENT:	Comments received from department and they had no concerns.		
8. SCHOOL SYSTEM: ELEMENTARY: ROSSVIEW MIDDLE SCHOOL: ROSSVIEW HIGH SCHOOL: ROSSVIEW	Rossview Elem., Rossview Middle & Rossview High are in the 2nd fastest growing region in Mont. County. Rossview Elem. is at 124% capacity and currently has 9 portable classrooms, Rossview Middle is at 117% capacity and currently has 10 portable classrooms, Rossview High is at 110% capacity and currently has 6 portables. CMCSS has added an average of 10 portables each year for the last 4 years. This continued student growth necessitates additional action to address building capacity growth and school bus Transportation needs in Mont. County. This development could contribute at least 400 additional students and neither infrastructure, funding, nor processes are in place at this time to address housing development in this region! In addition, Rossview road transitions from 5 to 2 lanes at the Rossview Campus, and traffic volume will only increase.		
9. FT. CAMPBELL:			

A traffic assessment has been submitted for this application.

10. OTHER COMMENTS:

CLARKSVILLE-MONTGOMERY COUNTY REGIONAL PLANNING STAFF REVIEW - ZONING

PLANNING STAFF'S STUDY AND RECOMMENDATION

IMPACT OF PROPOSED USE ON Increased single family residential density.
SURROUNDING DEVELOPMENT:

INFRASTRUCTURE:

WATER SOURCE: CITY SEWER SOURCE: CITY

STREET/ROAD ACCESSIBILITY: Rossview Road & Collins View Way (Stones Manor Sub.)

DRAINAGE COMMENTS: Topo varies greatly. There are multiple sink holes onsite & Approximately 200+/- acres of land

is encumbered due to steep topography, flood plain & easement.

RESIDENTIAL DEVELOPMENT

APPLICANT'S ESTIMATES HISTORICAL ESTIMATES

LOTS/UNITS: 286 613 / 307

POPULATION: 828

200 +/- acres

are encumbered

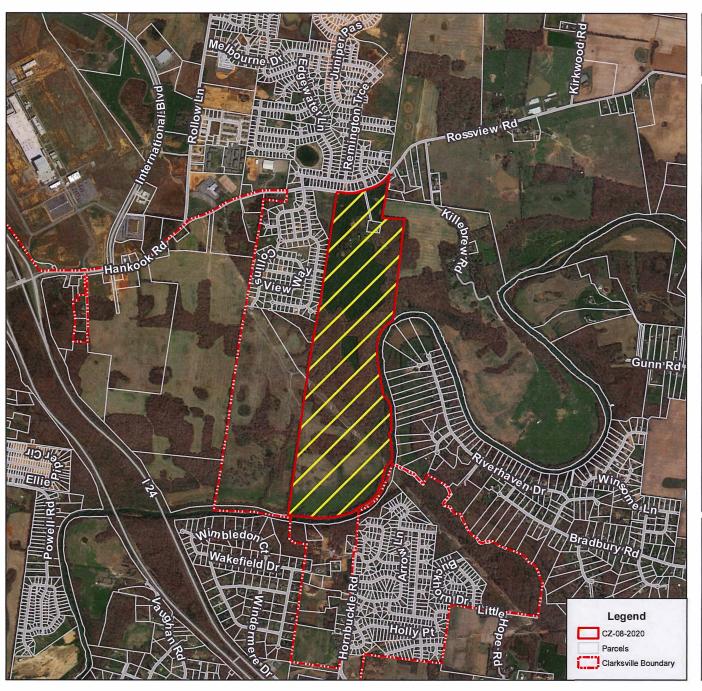
w/ steep topo

APPLICABLE LAND USE PLAN

Rossview Road Planning Area - One of the most diversified areas of the county in terms of land use. It has the best remaining agricultural land. One of the fastest growing sectors of Montgomery County, Factors affecting growth all average to above average. The Industrial Park is also located in this planning area.

STAFF RECOMMENDATION: APPROVAL

- 1. The proposed zoning request is consistent with the adopted Land Use Plan.
- 2. The proposed R-1 Single Family Residential District is the appropriate zoning classification for the area & is an extension of the R-1 zoning classification to the north & west.
- 3. Adequate infrastructure serves the site & no adverse environmental issues were identified relative to this request.
- 4. A traffic assessment was submitted with an acceptable Level of Service & site distance for the entrance at Rossview Road. During the construction stage of this development reservation of future right of way and construction of a turn lane at its entrance will be required.
- 5.



APPLICANT:

DONNA & ROGER WALLACE

REQUEST:

AG

TO


R-1

MAP AND PARCEL

058 00600

058 00601

+/- ACRES





APPLICANT:

DONNA & ROGER WALLACE

REQUEST:

AG

TO


R-1

MAP AND PARCEL

058 00600

058 00601

+/- ACRES





APPLICANT:

DONNA & ROGER WALLACE

REQUEST:

AG

TO

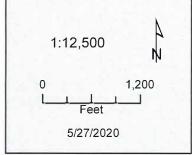
R-1

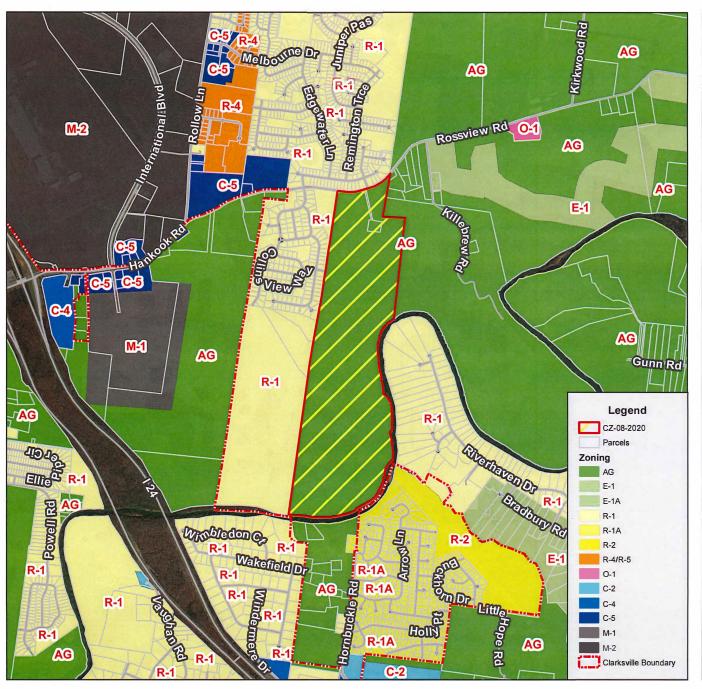
MAP AND PARCEL

058 00600

058 00601

+/- ACRES







CASE NUMBER: CZ 8 2020 MEETING DATE 5/27/2020

APPLICANT: Donna & Roger Wallace

 PRESENT ZONING
 AG
 PROPOSED ZONING
 R-1

 TAX PLAT # 058
 PARCEL 006.00 & 006.01

GEN. LOCATION Property fronting on the south frontage of Rossview Rd. south of the Rossview Rd. & Browning Way intersection & east of the eastern terminus of Collins View Way.

PUBLIC COMMENTS

Krystal Spalding - 1504 Edgewater Lane- Opposed due to increased traffic & construction in the area.

Jamie Keenan - 252 Fantasia Way- Opposed due to traffic, school & bus overcrowding. Also feels the farmland should be preserved.

Danielle Leehy - 2605 Browning Way - Opposed due to school bus & school overcrowding. Rossview Road needs to be widen. The county already has too many people. Stop development & build parks.

Emails received are in the file.



John Spainhoward <john,spainhoward@cityofclarksville.com>

Re: Traffic Assessment Policy

1 message

John Spainhoward < john.spainhoward@cityofclarksville.com> To: Chris Blackwell <cblackwellconst@gmail.com>

Thu, May 21, 2020 at 8:38 AM

Mr. Blackwell,

Thank you for your email. Your comments will be placed into the case file & read into the record for the public hearing portion of the virtual RPC meeting on May 27, 2020.

Our RPC meeting this month will be virtually over the internet.

You can call into the meeting to listen to the day of using this link.

The RPC Agenda is available online: http://www.cmcrpc.com/pdf/RPC%20AGENDA%205-27-2020a.pdf

May RPC Regular Meeting, Wed, May 27, 2020 2:00 PM - 3:30 PM (CDT)

Please join my meeting from your computer, tablet or smartphone.

https://global.gotomeeting.com/join/437719197

You can also dial in using your phone.

United States: +1 (224) 501-3412

Access Code: 437-719-197

New to GoToMeeting? Get the app now and be ready when your first meeting starts: https://global.gotomeeting.com/install/437719197

Regards,

John 7. Spainhoward, Jr.

Deputy Planning Director / Zoning Administrator Clarksville Montgomery County Regional Planning Commission 329 Main Street, Clarksville, TN 37040 931-645-7448

www.cmcrpc.com

On Wed, May 20, 2020 at 9:32 AM Chris Blackwell <cblackwellconst@gmail.com> wrote:

Dear Planning Commissioners, Mayor and County Commissioners, my name is Chris Blackwell owner of C. Blackwell Construction. We have a contract to purchase the property being considered at the May/June meeting. The property is in Ward 19 and located at 2100 Rossview Rd. Contingent on this rezoning and securing several other local and state permits, we are scheduled to close February 26, 2020. After closing it will take at least a year to have the subdivision ready for homes. We are anticipating around 280 lots and a total build out time of 4-5 years after we close on the property.

We are aware of the proposed Rossview Road widening and my engineers McKay-Burchett & Co. have been in contact with the County Engineer and we will coordinate and accommodate the potential widening with his office. We also expect TDOT to require a left turn lane into the proposed development that will be constructed at our expense for the time period until the widening is completed. A traffic assessment was performed and includes adding the turning lane.

As you know this property was recently included in the Urban Growth Boundary of the 2020 Growth Plan and was recently passed by the County Commission and adopted a few months ago. Even though the Urban Growth Boundary allows for more dense zoning, we are requesting R-1 zoning. The property has several unique natural and some man made features on the property including flood plain, sinkholes, a large ravine and TVA transmission lines that must be avoided or developed and designed around which is why this development will be less dense than ordinary R-1 developments.

We hope to have your support for this rezoning and please call, contact me if you have any questions or concerns or would like to visit the property. My contact information is below.

Sincerely,

www.cmcrpc.com

Chris Blackwell C Blackwell Construction 931-237-4717

John 7. Sprinhoward, Jr.

Deputy Planning Director / Zoning Administrator Clarksville Montgomery County Regional Planning Commission 329 Main Street, Clarksville, TN 37040 931-645-7448

On Thu, May 14, 2020 at 9:40 AM Jeffrey Tyndall < jeffrey.tyndall@cityofclarksville.com > wrote: John please reply. Thank you,

Jeffrey R. Tyndall, AICP

Director, Clarksville Montgomery County Regional Planning Commission

Email: jeffrey.tyndall@cityofclarksville.com

Office 931.645.7448 Mobile: 931.551.1024

329 Main Street Clarksville, TN 37040



----- Forwarded message ------

From: Todd Trapnell < ttrapnell 10@gmail.com>

Date: Wed, May 13, 2020 at 9:46 PM

Subject: Question

To: rpc@cityofclarksville.com <rpc@cityofclarksville.com>

Hello We live at 284 Browning Court and received a letter about potential rezoning of the farm land across the street from us. We purchased this house with the sole purpose to have that as our backdrop and are concerned about the request to change from Farm to residential

Despite my best effort's I was unable to pull a map to show me exactly what area is being described. Are you able to assist me in this matter?

My main concern is the loss of property values and the loss of the appearance that we had expected of course. Potentially if it is a nice neighborhood similar to Stone Manor it would not be bad but it's very hard to know what that plan is and you probably do not have that information.

I'm also concerned about the potential widening of the road and how much that would come into my area or my property

Appreciate whatever you could do to assist me

Todd Trapnell 284 Browning Court

John 7. Spainhouard, Ir.

Deputy Planning Director / Zoning Administrator Clarksville Montgomery County Regional Planning Commission 329 Main Street, Clarksville, TN 37040 931-645-7448

www.cmcrpc.com



John Spainhoward < john.spainhoward@cityofclarksville.com>

Re: Question

1 message

John Spainhoward < john.spainhoward@cityofclarksville.com >

Thu, May 14, 2020 at 1:41 PM

To: Todd Trapnell <ttrapnell10@gmail.com>

Cc: Jeffrey Tyndall <jeffrey.tyndall@cityofclarksville.com>

Mr. Trapnell.

The letter has a general description of the location of the property making the request to rezone. The map included in the link shows the boundary of the property in the request that matches the legal description & deed for the property.

JTS

On Thu, May 14, 2020 at 1:32 PM Todd Trapnell <ttrapnell10@gmail.com> wrote:

Hello again.

Your picture didn't reflect what the letter said in terms of its end point; as it was about 3 to 4 houses or more past the Browning Way road.

Can you clarify?

Thank you again.

Todd Trapnell

On Thu, May 14, 2020 at 9:57 AM John Spainhoward <john.spainhoward@cityofclarksville.com> wrote:

Mr. Trapnell,

Good morning & thank you for your email. Here is the link to the zoning case map for CZ-8-2020. http://www.cmcrpc.com/cases/CZ-08-2020A.pdf Your comments have been received. The comments will be placed in the file as a matter of public record & read into the public comments for the application.

Our RPC meeting this month will be virtually over the internet.

You can call into the meeting to listen to the day of using this link.

The RPC Agenda is available online: http://www.cmcrpc.com/pdf/RPC%20AGENDA%205-27-2020a.pdf

May RPC Regular Meeting, Wed, May 27, 2020 2:00 PM - 3:30 PM (CDT)

Please join my meeting from your computer, tablet or smartphone.

https://global.gotomeeting.com/join/437719197

You can also dial in using your phone.

United States: +1 (224) 501-3412

Access Code:

437-719-197

New to GoToMeeting? Get the app now and be ready when your first meeting starts: https://global.gotomeeting.com/install/437719197

Please let me know if you have any additional questions.

Regards,

John 7. Sprinhouard, Jr.

Deputy Planning Director / Zoning Administrator Clarksville Montgomery County Regional Planning Commission 329 Main Street, Clarksville, TN 37040 931-645-7448

www.cmcrpc.com

On Thu, May 14, 2020 at 9:40 AM Jeffrey Tyndall <ieffrey.tyndall@cityofclarksville.com> wrote: John please reply. Thank you,

Jeffrey R. Tyndall, AICP

Director, Clarksville Montgomery County Regional Planning Commission

Email: jeffrey.tyndall@cityofclarksville.com

Office 931.645.7448 Mobile: 931.551.1024

329 Main Street Clarksville, TN 37040



----- Forwarded message ------

From: Todd Trapnell < ttrapnell 10@gmail.com>

Date: Wed, May 13, 2020 at 9:46 PM

Subject: Question

To: rpc@cityofclarksville.com <rpc@cityofclarksville.com>

Hello We live at 284 Browning Court and received a letter about potential rezoning of the farm land across the street from us. We purchased this house with the sole purpose to have that as our backdrop and are concerned about the request to change from Farm to residential

Despite my best effort's I was unable to pull a map to show me exactly what area is being described. Are you able to assist me in this matter?

My main concern is the loss of property values and the loss of the appearance that we had expected of course. Potentially if it is a nice neighborhood similar to Stone Manor it would not be bad but it's very hard to know what that plan is and you probably do not have that information.

I'm also concerned about the potential widening of the road and how much that would come into my area or my property

Appreciate whatever you could do to assist me

Todd Trapnell 284 Browning Court

John 7. Sprinhoward, Jr.

Deputy Planning Director / Zoning Administrator Clarksville Montgomery County Regional Planning Commission 329 Main Street, Clarksville, TN 37040 931-645-7448

www.cmcrpc.com

John 7. Spainhoward, Jr.

Deputy Planning Director / Zoning Administrator





No to Chris Blackwell rezoning

Beverly DuBois <bdubois78@live.com>
To: "rpc@cityofclarksville.com" <rpc@cityofclarksville.com>

Mon, May 25, 2020 at 5:23 PM

To whom it may concern,

We love our neighborhood and our neighbors. Please do not allow another neighborhood. Adding more people adds more problems. People are getting greedy and Farmington is already still growing. This has an effect on all of us who live over here. When I built my road was a culdesac nope now it's a main street.

There is already an issue with crowding in the schools and school buses and lord knows when a new one will be built. Rossview traffic is already out of control people will never get out of the neighborhood in the mornings. Adding more homes over here does not help anyone. Please do not allow them to build more homes. How about a nice park for Farmington and Stones Manor to enjoy. We could always use more green space.

CW3 and Mrs. Matthew R DuBois 1204 Juniper Pass

Get Outlook for Android



Re-zoning of land on Rossview Rd

Alicia Flowers <a href="mailto: aliciadflowers@gmail.com To:rpc@cityofclarksville.com

Mon, May 25, 2020 at 7:42 PM

Hello!

My husband Michael and I live at 281 Browning Ct in Farmington subdivision where we have lived for 8 years. We noticed a sign in the field across the street from our home and also saw the concern of the residence in our neighborhood Facebook group. We are concerned about the re-zoning of the land on Rossview Rd and would like to see this reconsidered. We moved into Farmington because we loved the peaceful setting and the fact that we didn't have to fight traffic to get to our neighborhood. We moved from exit 1 because of the traffic issues.

From our understanding, the land would be developed into more homes and businesses. This would mean more crowding for the schools that are already over crowded. It seems like we don't have enough school buses or drivers to get kids to and from schools currently. Our buses are already running late to pick up kids and drop them off due to shortages. Also, the new schools they are building to help with the crowding issues at Rossview, would then be accommodating the new subdivisions.

It would create more traffic issues as well on Rossview Rd and the roads would have to be widened. While all of that is in progress, I could see our neighborhood being used to re-route traffic and cause lots of anxiety for those of us who have children riding bikes and playing outside.

I know Clarksville is growing quickly and I love this city! I just wanted to let you know the concerns we have as residents of Farmington and would like to see a little bit of the countryside stay in tact for the beauty of our city.

Thank you for considering our thoughts, Alicia Flowers





Land rezoning for case CZ-8-2020

Devon Jones <meandmrsjones12492@gmail.com> To: rpc@cityofclarksville.com

Mon, May 25, 2020 at 8:08 PM

In regards the the rezoning of land for residential development, case CZ-8-2020, we humbly ask you to carefully consider the approval of this request. As a member of the Farmington community, we are greatly disturbed and have worries about the outcome that this development would bring to this area. At the very least there would be need to add a stop light to alleviate traffic and our neighborhood would become what is used now as a way to drive through and reach other roads when Rossview or I-24 is backed up. In addition to the traffic, please consider the state of overcrowding in our school system. Additions to schools are just now are being built to accommodate what is already in need. The addition of more housing means schools such as Rossview will once again be at over capacity. Additional neighborhoods also completely remove the draw of our neighborhood having a lack of traffic, noise, and overall congestion. With the potential of a sports complex coming out this way, we are already worried about the traffic flow and how much that will affect our communities. Please take this consideration with appreciation for your task and making sure that Clarksville not only grows but provides for the investment all homeowners have contributed to the success and wellness of our city. We ask you to vote no. We appreciate your time.

Robert L Jones Jr Devon Avrigian Jones 195 Melbourne Drive Clarksville, TN 37043



Zoning Change for Rossview Road

TONY ADAIR <mtadair@bellsouth.net> To: rpc@cityofclarksville.com

Mon, May 25, 2020 at 11:01 PM

We are against rezoning Rossview Road at Farmington and Stones Manor subdivision. Traffic is already bad, without adding additional congestion, especially on Sunday when there is Church at Lifepoint Church. Sheriff already has to direct traffic, will be unbearable with additional development.

Thanks for taking the time to read! Tony & Melissa Adair 1208 Juniper Pass Clarksville, TN 37043 Sent from my iPad





Case number: CZ-8-2020

Natasha K <natmgib@gmail.com>
To: rpc@cityofclarksville.com

Tue, May 26, 2020 at 9:59 AM

To whom it may concern,

Please accept this email as a voice against the proposal for the land on Rossview Road near Stones Manor and Farmington to be turned from zoned agricultural to residential at this time. My family and I are deeply concerned about the rapid growth in the area and the lack of infrastructure in place to support the growth. The land in question should only be considered to be built upon with multiple homes once the Rossview road expansion is completed. Not only is traffic a concern, but Rossview schools are already well over their recommended numbers.

Having grown up in Fredericksburg, VA my husband and I witmessed similar rapid growth occur without any effort put in by planners or developers to ensure the safety and well being of long time residents. Growth is great but only if done with intelligence and forethought. Our schools were overcrowded, road conditions horrible, and safety became an issue.

Please consider the current residents in the area before making a decision that could negatively affect all of us.

Sincerely, Natasha Kepler Farmington neighborhood resident 579 Larkspur Drive Clarksville, TN 37043



Opposition to Rezoning Case CZ-8-2020; Applicant Donna & Roger Wallace

vaughn barnett <vbarnett44csb@att.net>
To: rpc@cityofclarksville.com

Tue, May 26, 2020 at 1:53 PM

TO: Board of County Commissioners

My name is Vaughn Barnett and I reside at 248 Fantasia Way along Rossview Road and directly in view of this proposed subdivision. On behalf of myself and spouse, I want to go on record as opposed to this rezoning of land and construction of another subdivision.

We actually moved out of the City of Clarksville proper in order to achieve more privacy and less traffic. Now six years later it appears our dream is in jeopardy. The city and road congestion is following us.

Our opposition does not only include the destruction of privacy and a taste of country living, but it is not practical and involves safety concerns.

Rossview Road at the proposed location is not adequate to accommodate the additional traffic flow. From the new Burger King and Popeye's to the Browning Way intersection it is a daily accident waiting to happen. Traffic visibility is poor at best. You have to cross your fingers at the junction of Rossview Road and Rollow Lane. It is a BLIND curve to oncoming and turning vehicles. There is no turning lane.

Then you have the LifePoint Church traffic congestion, especially on Sundays followed by the Stones Manor and Farmington entrance/exit intersection. Although not as severe as the Rossview/Rollow intersection, there is another blind spot to traffic traveling west on Rossview Road when turning.

All in all, this rezoning and subdivision case (CZ-8-2020) is not feasible and should not even be considered until such time as Rossview Road is widened and constructed with safety minded turning lanes.

A courtesy return email that you have received my opposition summary and that such have been entered into the official record and proceedings is requested and would be much appreciated.

V/R Vaughn Barnett LTC (R) US Army 248 Fantastia Way Clarksville TN 37043 Farmington Subdivision Mobile: 931-217-9933

Sent from my iPhone VB



Against CZ-8-2020

Aniko Takacs < nukie2177@gmail.com>
To: rpc@cityofclarksville.com

Tue, May 26, 2020 at 2:15 PM

Dear Clarksville-Montgomery Regional Planning Commission,

As concerned neighbors of the property parcel #006.00 and #006.01 south of the Rossview Rd and Browning Way intersection and east of the eastern terminus of Collins View Way, we are opposed to the proposed rezoning of the property (case #CZ-8-2020) up for the Planning Commission hearing on May 27, 2020.

We respectfully ask for a no zoning change on this parcel because of the following:

1. THE LOCAL SCHOOLS

- -The local schools in this area are already over capacity and have been for many years. Those kids are learning in overcrowded classrooms and buses are making multiple trips just to allow all children to be transported to school in a timely manner. It has taken just until last year to break ground on new schools to alleviate this issue. Presently, a new elementary, middle and high school are being built as a remedy but are those new schools meant to accommodate even more housing development? Those new schools were already breaking ground before the idea of making this property in question into a residential one. This area is not prepared for this type of growth. Will the new schools become overcrowded like the ones they are helping? Consider this when new residential developments want to build here. The subject of overcrowding will come up again with the new schools if new residential developments occur.
- Overcrowded schools aren't as safe. Kids packed in portables aren't safe when we have these unpredictable weather patterns. A large new housing development will force more children into these situations, especially when an area of the county can't handle new growth.
- A new large development means more children but with this comes costs to pay more teachers, bus drivers, food etc. I'm sure the county has an estimate of the costs for the new schools including amount of faculty etc., but what about the costs of portables, more faculty/staff and everything else that is required to accommodate more children coming from these new developments?

2. THE ROADS

- Consider the destruction of the local roads with this development. Large heavy trucks and increased traffic will destroy this part of Rossview Road. Long term you will have to replace these roads as the amount of vehicles increases. More cars mean more wear and tear on the roads = more repairs to the road = more costs.

3. CHARACTER

- We, as did others in this area, moved to the area for the few people and lush farmlands. A new development ruins the character of this area and overwhelms Rossview Road. Here, the grass is green and the farmlands are vast. The local strawberry farm is just down the road and our community is the type where we all know each other. Some people run/bike to the other neighborhood because the roads aren't dangerous. The kids learn about farms and are able to see cows, goats and horses. A new development will destroy that. The farmland will be demolished, the trees torn down and the roads made dangerous by construction vehicles and the damage they cause. This is a beautiful area and a part of Montgomery County that stands out because of that. Why ruin an area of town in which we can see what Montgomery County used to look like?

For the foregoing reasons, we urge you to please not recommend this proposed rezoning. We aren't against expansion but we are against it happening on Rossview Road.

Thank you for your time and consideration.

Sincerely, Aniko Takacs Kenneth Kinnard

206 Melbourne Drive Clarksville, Tn 37043

From: Chris Blackwell <cblackwellconst@gmail.com>

Sent: Friday, May 29, 2020 10:17 AM

To: Mayor Durrett; John M. Gannon; Charles Keene; Joe Smith; Rickey Ray; Rashidah

Leverett; Arnold Hodges; Brandon Butts; Tangi Smith; Carmelle Chandler; James Lewis; Joe L Creek; Lisa Prichard; Walker Woodruff; Joshua Beal; David Harper; Loretta Bryant;

Chris Rasnic; Jason Knight; Garland Johnson; Jerry Allbert; Larry Rocconi

Cc: Shelly M. Baggett

Subject: Re: Wallace Property Rezoning

Dear Mayor and County Commissioners,

My name is Chris Blackwell owner of C. Blackwell Construction. We have a contract to purchase the property being considered at the June County Commission meeting case CZ-8-2020. The property is in Ward 19 and located at 2100 Rossview Rd. Contingent on this rezoning and securing several other local and state permits, we are scheduled to close February 2021. After closing it will take at least a year to have the first phase of the subdivision ready for homes. We are anticipating around 280 lots and a total build out time of 4-5 years after we close on the property.

We are aware of the proposed Rossview Road widening and my engineers McKay-Burchett & Co. have been in contact with the County Engineer and we will coordinate and accommodate the potential widening with his office. We also expect TDOT to require a left turn lane into the proposed development that will be constructed at our expense for the time period until the widening is completed. A traffic assessment was performed and includes adding the turning lane.

As you know this property was recently included in the Urban Growth Boundary of the 2020 Growth Plan and was recently passed by the County Commission and adopted a few months ago. Even though the Urban Growth Boundary allows for more dense zoning, we are requesting R-1 zoning. The property has several unique natural and some man made features on the property including flood plain, sinkholes, a large ravine and TVA transmission lines that must be avoided or developed and designed around which is why this development will be less dense than ordinary R-1 developments.

The Clarksville Montgomery County Regional Planning Commission staff and commission recommended approval as this is an extension of R-1 zoning and is consistent with the recently adopted growth plan. We hope to also have your support for this rezoning. Please call, contact me if you have any questions or concerns or would like to visit the property. My contact information is below.

Best regards,

Chris Blackwell C Blackwell Construction 931-237-4717 Dear Mayor and County Commissioners:

My name is Ronnie Wallace and our family owns the property located at 2100 Rossview Rd that is being considered at the June County Commission meeting case CZ-8-2020. My family has owned this property since the 1960's and we have lived on the property since 1996. Over the years, we have watched our part of the County grow around us without objection. As the City and County rezoned, bought and developed 1000's of acres for economic development we knew that there would be the need for housing to support the investment that our community leaders have committed to for economic growth. As property around us been rezoned and developed for housing, we have not objected to any of it and we would just like to have the same opportunity to have our property rezoned to R-1 as our neighbors have had in the past.

Please contact if you have any questions or if you would like to visit our property. My contact information is below.

Thanks for all you do for our community and I hope you will support our rezoning request.

Ronnie Wallace

931-648-8993 Home

DUNIE WALLACE

931-436-0980 Mobile

From:

Corey Baynham <corey.baynham@yahoo.com>

Sent:

Friday, May 29, 2020 11:42 AM

To:

Shelly M. Baggett

Subject:

CZ-08-2020

Dear sir or madam,

I would like to voice concerns over the proposed neighborhood near Stones Manor on Rossview Road

Here are a few of my concerns

- 1. Stones Manor is an established neighborhood and area with respectable home values. How will this affect Stones Manor?
- 2. This is very late notification of the proposed ordinance. More time is needed for the current residents to understand the proposal.
- 3. Connecting the neighborhoods may not be a good option for the increased traffic, etc.

Please consider allowing more time for the current residents to act on this proposal.

Corey Baynham

From: Millard House < Millard. House@cmcss.net >

Sent: Friday, May 29, 2020 11:46 AM

To: Shelly M. Baggett <smbaggett@mcgtn.net>

Subject: CZ-8-2020

Shelly,

I'm reaching out this morning in reference to a commission zoning agenda item scheduled for Monday evening. Please accept this correspondence as my intent to speak I want to said item. Attached you'll find a snapshot of the comments that I desire to share with the commission. I will be joining the meeting via WebEx.

CZ-8-2020

Rossview Elementary, Rossview Middle & Rossview High are in the 2nd fastest growing region in Montgomery County. Rossview Elementary School is at 124% capacity and currently has 9 portable classrooms, Rossview Middle School is at 117% capacity and currently has 10 portable classrooms, Rossview High School is at 110% capacity and currently has 6 portable classrooms. CMCSS has added an average of 10 portable classrooms each year for the last 4 years. This continued student growth necessitates additional action to address building capacity growth and school bus Transportation needs in Montgomery County. This development could contribute at least 400 additional students and neither infrastructure, funding, nor processes are in place at this time to address housing development in this region! In addition, Rossview road transitions from 5 to 2 lanes at the Rossview Campus, and traffic volume will only increase.

Millard L. House II
Director of Schools
Clarksville-Montgomery County School System

p: <u>931.920.7808</u> / f: <u>931.920.9808</u> millard.house@cmcss.net

From:

Jennifer Wallin <jennifer.wallin@crye-leike.com>

Sent:

Friday, May 29, 2020 12:57 PM

To:

Shelly M. Baggett

Subject:

Rezoning of Wallace land

Good morning,

My name is Jennifer Wallin and I am a resident of Stones Manor. My home is on 2449 Settlers Trace and I oppose the rezoning from Ag to residential. We purchased this home because of the fact we had no rear neighbors. I believe this will devalue this neighborhood and my home. It would also increase traffic significantly and that would not be safe for our residents. I would like to go on record as opposing.

Thanks,

Jennifer Wallin Crye-Leike Realtors 2204-D Madison Street Clarksville, TN 37043 931-648-2112 office 931-338-0925 cell

From:

Dewayne Gee <dewaynegee@yahoo.com>

Sent:

Friday, May 29, 2020 3:32 PM

To:

Shelly M. Baggett

Subject:

Proposed Subdivision

Good afternoon,

I am a resident of Stones Manor Subdivision. It was sold to us as an upscale neighborhood. This proposed subdivision next to us that may attach appears to not be the same standard. Allowing this to proceed will substantially harm all of our investments. Please reconsider this.

Thanks,

DeWayne Gee 190 Manscoe Pl Clarksville TN 37043

Sent from my iPhone

From:

Andrea Palomaki <andrea.palomaki@gmail.com>

Sent:

Saturday, May 30, 2020 7:28 AM

To:

Shelly M. Baggett

Subject:

Proposed neighborhood adjacent Stones Manor

Good morning,

I've just been made aware of the proposed neighborhood adjacent Stones Manor. As our city continues to grow I absolutely believe in the need to create more beautiful neighborhoods for our citizens, but strongly asked at this proposed neighborhood not have road access to Stones Manor neighborhood. I believe in the proposal Collins View Way will connect Stones Manor to the new neighborhood.

As a homeowner in Stones Manor we have numerous children and teens from Farmington across the street using our private facilities, which has caused quite a strain with neighbors having to constantly be vigilant to "police" these areas. This also creates additional strain on our local law enforcement as complaints are made. I can imagine that being connected to another neighborhood will only increase these instances. I respectfully ask that as this proposal is visited to please consider allowing Stones Manor to remain separate from the new proposed neighborhood.

With thanks for all you do, Andrea Palomaki

Sent from my iPhone

A RESOLUTION APPROVING THE VACATION OF THE A PORTION OF BUTTS DRIVE;

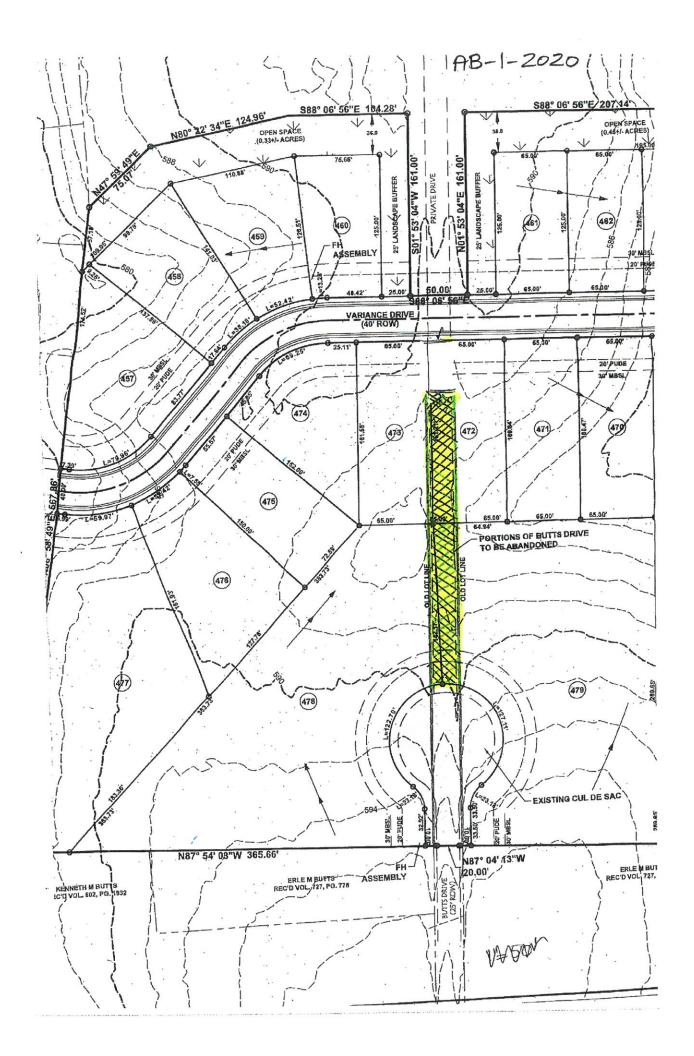
WHEREAS, application was made by Chris Blackwell for vacation of a portion of Butts Drive; being a tract of land located in the Eighth Civil District of Montgomery County; being north of Dover Road and east of Variance Drive; being approximately 25 +/- feet wide and 260 +/- feet long; containing approximately 6,500 +/- sq. ft. or 0.1492 +/- acres, shown on Montgomery County tax map 053, north of parcel 006.06, and within parcel 006.03; also shown on the attachment (Exhibit A); and

WHEREAS, the application was reviewed according to established procedures by the Regional Planning Commission on May 27, 2020, and was recommended for approval to the County Commission for vacation, with retention of an easement for public utilities;

NOW, THEREFORE, BE IT RESOLVED by the Montgomery County Board of County Commissioners assembled in regular session on this 8th day of June, 2020, that the above-described public right-of-way is hereby vacated, with retention of an easement for public utilities, is hereby approved.

Duly passed and approved this 8th day of June, 2020.

Sponsor Commissioner Approved



\$63.340.00

RESOLUTION TO ACCEPT OFFICE OF DOMESTIC PREPAREDNESS STATE HOMELAND SECURITY GRANT PROGRAM 34101-18820 AND TO APPROPRIATE FUNDS

WHEREAS, the Montgomery County Emergency Management Agency was awarded a grant from the Department of Military, Tennessee Emergency Management Agency, in the amount of sixty-three thousand three hundred forty dollars (\$63,340.00), which includes:

- 1. Thirty-two thousand eight hundred thirty-eight dollars (\$32,838.00) for tactical equipment for law enforcement SWAT teams in Homeland Security District 7; and
- 2. Ten thousand dollars (\$10,000.00) for tactical training for law enforcement SWAT teams in Homeland Security District 7; and
- 3. Nineteen thousand two dollars (\$19,002.00) to purchase ballistic protection for firefighters with Montgomery County Volunteer Fire Service and Clarksville Fire Rescue; and
- 4. One thousand five hundred dollars (\$1,500.00) to purchase equipment and supplies for the Montgomery County Emergency Response Team (CERT) to continue training our citizens to prepare for, survive, and to assist others during and immediately following an emergency or disaster; and

WHEREAS, the grant period is from September 1, 2019 until April 30, 2022; and

WHEREAS, this grant consists of all pass-through federal dollars and will not require any matching county funds and there are no continuation project requirements.

NOW, THERFORE, BE IT RESOLVED by the Montgomery County Board of Commissioners assembled in regular session on this 8th day of June 2020, that the following appropriates are approved.

County General Fund Revenue

Expenditures Other Emergency Management

Expenditures	other Emergency Management	
101-54490-00000-54-53990-G1950	Other Contracted Services	10,000.00
101-54490-00000-54-54990-G1950	Other Supplies & Materials	1,500.00
101-54490-00000-54-57900-G1950	Other Equipment	51,840.00
Total		(2 240 00
Total		63,340.00

Duly passed and approved this 8th day of June, 2020.

Sponsor

101-54490-00000-54-47235-G1950 FY 2019 Homeland Security Grant

Commissioner

Approved

County Mayor

Attested		
	County Clerk	

RESOLUTION OF THE MONTGOMERY COUNTY BOARD OF COMMISSIONERS APPROPRIATING FUNDS FOR THE CONSTRUCTION OF A 12-CLASSROOM ADDITION AT OAKLAND ELEMENTARY SCHOOL

WHEREAS, the Board of Commissioners has expressed its intent to build a twelve classroom wing at Oakland Elementary School and appropriated architect fees through the bidding stage in Resolution 19-12-14, and;

WHEREAS, the funds are now needed to proceed with the awarding of the construction contract.

NOW, THEREFORE, BE IT RESOLVED by the Montgomery County Board of County Commissioners assembled in Regular Session on this 8th day of June, 2020 that this Commission expresses its intent to fund the construction of a twelve classroom wing at Oakland Elementary School and that the sum of \$4,072,577 is hereby appropriated to the School Capital Project Fund, for the Oakland Elementary School construction project.

BE IT FURTHER RESOLVED, that it is reasonably expected that Montgomery County, Tennessee will reimburse itself for certain expenditures in connection with the foregoing, in an amount not to exceed \$4,072,577 from the proceeds of general obligation or revenue bonds of Montgomery County, Tennessee. This resolution shall be placed in the minutes of the Board of County Commissioners and shall be made available for inspection by the general public at the office of the Board of County Commissioners. This resolution constitutes a declaration of official intent under Treas. Reg. §1.150-2.

Duly passed and approved this 8	8th day of June, 2020.
Sponsor	mul 2 Hole
Commissioner	DE / auk
Approved	
	County Mayor
Attested	
	County Court Clerk

RESOLUTION OF THE MONTGOMERY COUNTY BOARD OF COMMISSIONERS APPROPRIATING FUNDS FOR THE CONSTRUCTION OF A 12-CLASSROOM ADDITION AT WEST CREEK ELEMENTARY SCHOOL

WHEREAS, the Board of Commissioners has expressed its intent to build a twelve classroom wing at Westcreek Elementary School and appropriated architect fees through the bidding stage in Resolution 19-12-13, and;

WHEREAS, the funds are now needed to proceed with the awarding of the construction contract.

NOW, THEREFORE, BE IT RESOLVED by the Montgomery County Board of County Commissioners assembled in Regular Session on this 8th day of June, 2020 that this Commission expresses its intent to fund the construction of a twelve classroom wing at Westcreek Elementary School and that the sum of \$3,088,900 is hereby appropriated to the School Capital Project Fund, for the Westcreek Elementary School construction project.

BE IT FURTHER RESOLVED, that it is reasonably expected that Montgomery County, Tennessee will reimburse itself for certain expenditures in connection with the foregoing, in an amount not to exceed \$3,088,900 from the proceeds of general obligation or revenue bonds of Montgomery County, Tennessee. This resolution shall be placed in the minutes of the Board of County Commissioners and shall be made available for inspection by the general public at the office of the Board of County Commissioners. This resolution constitutes a declaration of official intent under Treas. Reg. §1.150-2.

Duly passed and approved this 8	8th day of June, 2020.
Sponsor	mm 2. de
Commissioner	Jos / auk
Approved	
	County Mayor
Attested	
	County Court Clerk

RESOLUTION OF THE MONTGOMERY COUNTY BOARD OF COMMISSIONERS APPROVING AMENDMENTS TO THE 2019-20 SCHOOL BUDGET

WHEREAS, the proposed amendments to the General Purpose School Fund, Child Nutrition, and Transportation Fund Budgets reflect the most recent estimates of revenues and expenditures, and,

WHEREAS, the Clarksville-Montgomery County Board of Education has studied the attached amendments and approved them on May 12, 2020, for recommendation to the Montgomery County Board of Commissioners.

NOW, THEREFORE, BE IT RESOLVED by the Montgomery County Board of County Commissioners assembled in Regular Business Session on this 8th day of June, 2020, that the 2019-20 School Budget be amended as per the attached schedules.

Sponsor_Mul 2.
Commissioner De Cuck
ApprovedCounty Mayor
AttestedCounty Clerk

	2019-20 Original Budget	Current Amended Budget	Proposed Increase (Decrease)	Proposed Amended Budget	
Estimated Revenues					
Local Revenues					
Current Property Tax	28,002,813	28,002,813	_	28,002,813	
Trustees Collection - Prior Years	825,000	825,000	(325,000)	500,000	Based on year-to-date collections
Trustees Collection - Bankruptcy	•	-	10,113	10,113	Based on year-to-date collections
Cir. Clk/Clk Mastr Coll	381,951	381,951	(65,706)	316,245	Based on year-to date collections
Interest & Penalties	316,000	316,000	(116,000)	200,000	Based on year-to-date collections
Payments In Lieu of Taxes (Utility)	670,096	670,096	(92,603)	577,493	Based on year-to date collections
Local Option Sales Tax	63,046,400	63,046,400	(3,546,400)	59,500,000	Related to COVID-19
Wheel Tax	4,970,750	4,970,750	-	4,970,750	
Business Tax	742,300	742,300	-	742,300	
Mixed Drink Tax	375,000	375,000	(31,838)	343,162	Related to COVID-19
Bank Excise Tax	128,755	128,755	32,427	161,182	Based on year-to-date collections
Archives & Records Management Fee	8,400	8,400	-	8,400	
Tuition - Regular Day Students	10,000	10,000	(10,000)	-	No out of county students
Tuition - Other	108,000	108,000	(45,700)	62,300	Due to School Closure
School Based Health Program	10,000	10,000	60,603	70,603	Based on year-to-date collections
Criminal Background Fee	36,300	36,300	-	36,300	
Other charges for services	312,117	408,835	(5,000)	403,835	Based on year-to-date collections
Lease/Rentals	82,000	122,000	28,938	150,938	Based on year-to-date collections
Sale of Recycled Materials	6,000	6,000	(3,300)	2,700	Bi-county ended recycling program
E-Rate Funding	295,947	295,947	-	295,947	
Misc. Refund - Other	45,862	45,862	10,218	56,080	Based on year-to-date collections
Sale of Equipment	250,000	320,000	25,729	345,729	Based on year-to-date collections
Damages from Individuals	3,435	3,435	-	3,435	
Contributions & Gifts	16,885	24,166	5,359	29,525	Based on year-to-date collections
Other Local Revenue	10,450	10,450	(4,472)	5,978	Credit Card Processing Fees
Total Local Revenues	100,654,461	100,868,460	(4,072,632)	96,795,828	

	2019-20 Original Budget	Current Amended Budget	Proposed Increase (Decrease)	Proposed Amended Budget
State Revenues				
Transition School To Work	180,764	7,111	*	7,111
Basic Education Program	180,646,500	182,946,500	-	182,946,500
Early Childhood Education	1,566,500	1,840,910	-	1,840,910
Other State Education Funds	-	36,900	-	36,900
Career Ladder Program	333,550	333,550	*	333,550
Other Vocational		32,505	-	32,505
Income Tax	122,792	196,875	_	196,875
Total State Revenues	182,850,106	185,394,351	**	185,394,351
ederal Revenues	*			
Educ. of the Handicapped Act	-	426,747	-	426,747
Special Ed Preschool	-	12,194	2	12,194
Public Law 874 (Impact Aid)	1,777,633	1,777,633		1,777,633
JROTC	673,459	673,459	_	673,459
Contributions	24,364	24,364	-	24,364
Adult Literacy	31,494	31,494	≟ .	31,494
Other Government and Citizens Groups	30,000	30,000	4	30,000
Total Federal Revenues	2,536,950	2,975,891	-	2,975,891
Non-Revenue Sources				
Capital Lease Proceeds	16,400,000	16,790,959	-	16,790,959
Insurance Recovery	1,000	298,093	-	298,093
Operating Transfers	667,624	1,365,030	-	1,365,030
Total Non-Revenue Sources	17,068,624	18,454,082	7	18,454,082
Total Revenues	303,110,141	307,692,784	(4,072,632)	303,620,152

2019-20 Original Budget	Current Amended Budget	Proposed Increase (Decrease)	Proposed Amended Budget	
402,218	402,218	-	402,218	
781,000	781,000	· .	781,000	
	-	-		
21,317	61,967	•	61,967	
50,000	50,000	0	50,000	
1,609,500	1,609,500	une.	1,609,500	
5,033,000	5,033,000	-	5,033,000	
.*	.*			
7,897,035	7,937,685	*	7,937,685	
21,127,290	22,299,930		22,299,930	Actual Fund Balance as of 6/30/19
29,024,325	30,237,615		30,237,615	
332,134,466	337,930,399	(4,072,632)	333,857,767	
	Original Budget 402,218 781,000 21,317 50,000 1,609,500 5,033,000 7,897,035 21,127,290 29,024,325	Original Budget Amended Budget 402,218 402,218 781,000 781,000 21,317 61,967 50,000 50,000 1,609,500 1,609,500 5,033,000 5,033,000 7,897,035 7,937,685 21,127,290 22,299,930 29,024,325 30,237,615	Original Budget Amended Budget Increase (Decrease) 402,218 781,000 402,218 781,000 - 21,317 50,000 61,967 50,000 - 1,609,500 5,033,000 1,609,500 5,033,000 - 7,897,035 7,937,685 - 21,127,290 22,299,930 - 29,024,325 30,237,615 -	Original Budget Amended Budget Increase (Decrease) Amended Budget 402,218 781,000 402,218 781,000 - 402,218 781,000 - 781,000 21,317 50,000 61,967 50,000 - 61,967 50,000 - 1,609,500 5,033,000 - 1,609,500 5,033,000 - 5,033,000 7,897,035 7,937,685 - 7,937,685 21,127,290 22,299,930 - 22,299,930 29,024,325 30,237,615 - 30,237,615

	2019-20 Original Budget	Current Amended Budget	Proposed Increase (Decrease)	Proposed Amended Budget	
Expenditures (Appropriations)					
71100 - Regular Instruction					
Salaries	101,427,257	101,254,391	-	101,254,391	
Employee Benefits	35,614,999	35,541,564	-	35,541,564	
Contracted Services	4,133,701	4,265,201	-	4,265,201	
Supplies and Materials	6,135,113	6,150,689	1,184	6,151,873	
Equipment	63,700	63,700	-	63,700	
Student Fee Waivers	269,054	269,054	-	269,054	
Total 71100 - Regular Instruction	147,643,824	147,544,599	1,184	147,545,783	
71150 - Alternative School					
Salaries	867,311	887,245	975	888,220	Based on education/experience
Employee Benefits	326,359	350,378	4	350,378	P
Contracted Services	4,600	4,600	4	4,600	
Supplies and Materials	3,000	3,000		3,000	
Total 71150 - Alternative School	1,201,270	1,245,223	975	1,246,198	
71200 - Special Education					
Salaries	24,060,306	24,821,780		24,821,780	
Employee Benefits	8,577,951	8,813,458	_	8,813,458	
Contracted Services	34,500	314,500	-	314,500	
Supplies and Materials	85,000	143,941	-	143,941	
Equipment	10,000	10,000	-	10,000	
Total 71200 - Special Education	32,767,757	34,103,679		34,103,679	

	2019-20 Original Budget	Current Amended Budget	Proposed Increase (Decrease)	Proposed Amended Budget	
71300 - Vocational Education					
Salaries	4,284,950	4,304,225		4,304,225	
Employee Benefits	1,496,395	1,509,746		1,509,746	
Contracted Services	5,000	7,900	4	7,900	
Supplies and Materials	578,000	586,855	-	586,855	
Equipment	100,000	100,000		100,000	
Total 71300 - Vocational Education	6,464,345	6,508,726		6,508,726	
72110 - Student Services					
Salaries	692,599	692,635	_	692,635	
Employee Benefits	227,043	227,043	-	227,043	
Contracted Services	7,100	7,100	-	7,100	
Supplies and Materials	10,400	10,400	-	10,400	
Staff Development	7,000	7,000		7,000	
Total 72110 - Student Services	944,142	944,178		944,178	
72120 - Health Services					
Salaries	1,418,473	1,448,773	-	1,448,773	
Employee Benefits	537,643	611,305	-	611,305	
Contracted Services	1,200	1,200	-	1,200	
Supplies and Materials	33,295	33,295	-	33,295	
Equipment	29,150	29,150	•	29,150	
Total 72120 - Health Services	2,019,761	2,123,723		2,123,723	

	2019-20 Original Budget	Current Amended Budget	Proposed Increase (Decrease)	Proposed Amended Budget	
72130 - Other Student Support					
Salaries	7,689,347	8,421,975	17,730	8,439,705	Based on education/experience
Employee Benefits	2,595,565	2,788,131		2,788,131	
Contracted Services	401,147	357,147	-	357,147	
Supplies and Materials	2,700	4,700	-	4,700	
Equipment	40,000	50,000	4	50,000	
Staff Development	5,000	28,000	_	28,000	
Other	1,096	1,096	-	1,096	
Total 72130 - Other Student Support	10,734,855	11,651,049	17,730	11,668,779	
72210 - Regular Instruction Support					
Salaries	10,585,792	10,622,974	29,346	10,652,320	Based on education/experience
Employee Benefits	3,565,458	3,622,053	126	3,622,179	
Contracted Services	363,620	367,420	-	367,420	
Supplies and Materials	1,059,922	1,062,997		1,062,997	
Equipment	15,000	7,900	-	7,900	
Staff Development	715,472	708,672	-	708,672	
Other	21,000	27,981		27,981	
Total 72210 - Regular Instruction Support	16,326,264	16,419,997	29,472	16,449,469	
72215 - Alternative School Support					
Salaries	22,906	22,906	-	22,906	
Employee Benefits	3,847	3,847	•	3,847	
Total 72215 - Alternative School Support	26,753	26,753		26,753	

	2019-20 Original Budget	Current Amended Budget	Proposed Increase (Decrease)	Proposed Amended Budget	
72220 - Special Education Support					
Salaries	2,515,479	2,237,246	1,884	2,239,130	Based on education/experience
Employee Benefits	824,703	740,955	+	740,955	
Contracted Services	126,960	176,960	-	176,960	
Supplies and Materials	99,889	149,889	-	149,889	
Staff Development	20,500	20,500	-	20,500	
Total 72220 - Special Education Support	3,587,531	3,325,550	1,884	3,327,434	
72230 - Vocational Education Support					
Salaries	103,726	129,786	,=	129,786	
Employee Benefits	33,553	33,553	(# ·	33,553	
Supplies and Materials	600	600	-	600	
Staff Development	2,000	2,000	-	2,000	
Total 72230 - Vocational Education Support	139,879	165,939		165,939	
72250 - Technology					
Salaries	1,190,833	1,238,064	45,000	1,283,064	Summer help to process computers
Employee Benefits	382,369	382,369	3,443	385,812	Associated Benefits
Contracted Services	1,569,043	1,769,043	-	1,769,043	
Supplies and Materials	3,211,046	3,107,764	-	3,107,764	
Equipment	17,476,350	17,977,309	-	17,977,309	
Staff Development	34,460	34,460		34,460	
Total 72250 - Technology	23,864,101	24,509,009	48,443	24,557,452	
72260 - Adult Education Support					
Salaries	235,105	242,608	12,496	255,104	Vacation payout due to retirement
Employee Benefits	55,430	57,176		57,176	,
Total 72260 - Adult Education Support	290,535	299,784	12,496	312,280	

	2019-20 Original Budget	Current Amended Budget	Proposed Increase (Decrease)	Proposed Amended Budget	
72310 - Board of Education					
Salaries	70,573	70,573	4,009	74,582	Comp time payout for retiring employee, training overlap
Employee Benefits	1,402,222	1,402,222		1,402,222	comp and payout for rouning employed, training overlap
Contracted Services	237,800	306,050		306,050	
Insurance Premiums	933,494	1,064,500	118,683	1,183,183	Based on estimated losses
Trustee's Commission	1,390,000	1,390,000		1,390,000	adda dir delimidida idadad
Staff Development	17,000	25,000	•	25,000	
Background Investigations/Prof. Dev.	94,605	94,605	_	94,605	
Community Relations	500	500	-	500	
Total 72310 - Board of Education	4,146,194	4,353,450	122,692	4,476,142	
72320 - Director of Schools					
Salaries	570,232	570,234		570,234	
Employee Benefits	156,071	165,519	-	165,519	
Contracted Services	70,756	71,256	-	71,256	
Supplies and Materials	2,350	3,450	1	3,450	
Equipment	1,500	1,500	1	1,500	
Staff Development	22,300	22,300	<u>.</u>	22,300	
Total 72320 - Director of Schools	823,209	834,259	≝	834,259	
72320 - Printing and Communications					
Salaries	599,823	560,649	12,652	573,301	Based on vacation payout of retiring emp and training overlage
Employee Benefits	225,601	225.601	-	225,601	based on radiation payout or rothing only and training overta
Contracted Services	73,970	73,970	-	73,970	
Supplies and Materials	60,776	60,776		60,776	
Equipment	10,871	10,871		10,871	
Staff Development	22,678	22,678	_	22,678	
Total 72320 - Printing and Communications	993,719	954,545	12,652	967,197	

	2019-20 Original Budget	Current Amended Budget	Proposed Increase (Decrease)	Proposed Amended Budget	
72410 - Office of the Principal					
Salaries	14,770,227	15,021,883	4,729	15,026,612	Based on education/experience
Employee Benefits	5,735,922	5,771,252	*	5,771,252	
Contracted Services	29,355	29,355	**	29,355	
Equipment	32,000	32,000	-	32,000	
Staff Development	39,000	39,000	- .	39,000	
Total 72410 - Office of the Principal	20,606,504	20,893,490	4,729	20,898,219	
72510 - Business Affairs					
Salaries	1,943,574	1,943,574	6,868	1,950,442	Overtime costs
Employee Benefits	755,555	760,203	(*	760,203	
Contracted Services	75,542	80,442	-	80,442	
Supplies and Materials	17,880	17,880		17,880	
Equipment	5,800	5,800	-	5,800	
Staff Development	33,696	33,696	*	33,696	
Total 72510 - Business Affairs	2,832,047	2,841,595	6,868	2,848,463	
72520 - Human Resources					
Salaries	1,979,153	1,973,791	241,155	2,214,946	Increased cost for PL buy back
Employee Benefits	677,327	674,950	1.50	674,950	
Contracted Services	117,030	132,030	-	132,030	
Supplies and Materials	45,200	45,200	-	45,200	
Equipment	180,800	180,800	(2)	180,800	
Staff Development	33,650	33,650	*	33,650	
Total 72520 - Human Resources	3,033,160	3,040,421	241,155	3,281,576	

	2019-20 Original Budget	Current Amended Budget	Proposed Increase (Decrease)	Proposed Amended Budget	
72610 - Operation of Plant					
Salaries	6,428,881	6,463,881		6,463,881	
Employee Benefits	3,150,536	3,150,536	-	3,150,536	
Contracted Services	747,450	805,450	200,000	1,005,450	Portables
Supplies and Materials	556,952	559,546		559,546	
Equipment	669,000	769,000	100,000	869,000	Portables
Utilities	7,344,000	7,344,000		7,344,000	
Insurance Premiums	481,142	474,094	-	474,094	
Staff Development	5,900	5,900		5,900	
Total 72610 - Operation of Plant	19,383,861	19,572,407	300,000	19,872,407	
72620 - Maintenance of Plant					
Salaries	3,030,548	3,030,549	-	3,030,549	
Employee Benefits	1,361,691	1,361,691	_	1,361,691	
Contracted Services	1,943,727	1,907,116	-	1,907,116	
Supplies and Materials	1,281,288	1,281,288	-	1,281,288	
Equipment	239,500	281,111	~	281,111	
Insurance Premiums	66,166	59,083	-	59,083	
Staff Development	10,000	10,000	<u></u>	10,000	
Total 72620 - Maintenance of Plant	7,932,920	7,930,838	×	7,930,838	
73400 - Early Childhood Education					
Salaries	1,839,884	1,990,413	11,078	2,001,491	Substitute costs for assistants
Employee Benefits	790,691	840,540	-	840,540	
Contracted Services	1,000	1,000	-	1,000	
Supplies and Materials	15,000	22,500	•	22,500	
Equipment	*	12,500	\$0	12,500	
Staff Development	6,000	6,000	-	6,000	
Total 73400 - Early Childhood Education	2,652,575	2,872,953	11,078	2,884,031	

	2019-20 Original Budget	Current Amended Budget	Proposed Increase (Decrease)	Proposed Amended Budget	
82130 - Debt Service			41		
Principal Payments	5,820,435	6,025,435	215,706	6,241,141	Adjustment between principal and interes
Total 82130 - Debt Service	5,820,435	6,025,435	215,706	6,241,141	
82230 - Debt Service					
Interest Payments	24,375	24,375	int :	24,375	
Lease Interest Payments	369,789	369,789	(215,706)	154,083	Adjustment between principal and interes
Total 82230 - Debt Service	394,164	394,164	(215,706)	178,458	
99100 - Interfund Transfers	531,456	531,456	-	531,456	
Total 99100 - Interfund Transfers	531,456	531,456	-	531,456	
Total Expenditures	315,161,261	319,113,222	811,358	319,924,580	•
Ending Reserves and Fund Balance					
Fund Balance	9,076,170	10,879,492	(833,990)	10,045,502	Projected fund balance at 6/30/20
On-The-Job Injury Reserve	402,218	402,218	-	402,218	
Property & Liability Insurance Reserve	781,000	781,000	-	781,000	
BEP Reserve	-	-	-	-	
Career Ladder Reserve	21,317	61,967	-	61,967	
Assign for Education - Munis Systems	50,000	50,000	-50,000	0	
Assign for Education - School Bus Replacements	1,609,500	1,609,500	-	1,609,500	
Assign for Technology Equipment, Purchases and Leases	5,033,000	5,033,000	-4,000,000	1,033,000	
Assign for Education - TCRS	•	-	-	1. .	
Total Reserves and Fund Balance	16,973,205	18,817,177	(4,883,990)	13,933,187	

CMCSS

Total Expenditures, Reserves and Fund Balance	332,134,466	337,930,399	(4,072,632)	333,857,767	
	2019-20 Original Budget	Current Amended Budget	Proposed Increase (Decrease)	Proposed Amended Budget	

RESOLUTION REQUESTING FUNDS IN THE AMOUNT OF TWO MILLION NINETY-SEVEN THOUSAND NINETY-NINE DOLLARS (\$2,097,099) FROM THE STATE OF TENNESSEE FOR THE GOVERNOR'S LOCAL GOVERNMENT SUPPORT GRANT

WHEREAS, Tennessee Public Chapter No. 651, Title III-22, Items 10.33-34 established the Governor's Local Government Support Grants which provides funding that local governments may request; and

WHEREAS, Montgomery County is in need of funding for projects that meet all of the requirements of Tennessee Public Chapter No. 651, Title III-22, 10.33-34; and

WHEREAS, Montgomery County is requesting one million six hundred thousand (\$1,600,000) for a project in the spending category of Capital Maintenance; and

WHEREAS, Montgomery County is requesting four hundred ninety-seven thousand ninety-nine dollars (\$497,099) in the category of Public Safety; and

WHEREAS, it is agreed Montgomery County will comply with the Terms of Agreement prescribed by the State Department of Finance and Administration; and

WHEREAS, Montgomery County hereby authorizes the County Mayor to submit the application to the State Department of Finance and Administration, requesting approval to proceed with these projects; and

WHEREAS, it will be necessary to budget a total of two million ninety-seven thousand ninety-nine dollars (\$2,097,099) in additional funds in the Capital Projects fund.

NOW, THEREFORE BE IT RESOLVED by the Montgomery County Board of Commissioners assembled in regular session on this 8th day of June 2020, that Montgomery County request these funds for the purpose of Capital Maintenance and Public Safety to be used in the Fiscal 2020-2021 budget year.

Sponsor
Commissioner
Approved
County Mayor

County Clerk

RESOLUTION TO AMEND THE BUDGETS OF VARIOUS FUNDS FOR FISCAL YEAR 2020 IN CERTAIN AREAS OF REVENUES AND EXPENDITURES

WHEREAS, the Director of Accounts and Budgets has performed continuing reviews of the status of funding needs and the receipts of revenues anticipated in support of the various budgets; and

WHEREAS, the County Commission desires to appropriate funding to these expenditure accounts from various sources including revenues, designated fund balances, and/or other sources within the funds in which those accounts operate.

NOW THEREFORE BE IT RESOLVED, by the Montgomery County Board of Commissioners, assembled in regular business session this 8th day of June, 2020 that the budgets for various funds for FY20 be amended as to revenues and expenditures, according to the attached Account Schedule 1.

Duly passed and approved this 8th day of June, 2020.

Attested _____

County Clerk

Sponsor Lidour
Commissioner
Approved
County Mayor

Montgomery County Government Schedule 1 General Fund Budget

	2019-2020	Proposed	2019-2020
	Budget as of 05/04/2020	(Docrage)	Amended Budget
	us 0J 05/04/2020	(Decrease)	Бийуег
ESTIMATED REVENUES			
Local Taxes			
40110 CURRENT PROPERTY TAX	49,049,940	-	49,049,940
40120 TRUSTEE'S COLLECTIONS -	1,200,000	-	1,200,000
40125 TRUSTEE COLLECTIONS - BA	60,000	-	60,000
40130 CIRCUIT/CHANCERY COLLECT	500,000	-	500,000
40140 INTEREST & PENALTY	350,000	-	350,000
40161 PMTS IN LIEU OF TAXES -	763	-	763
40162 PMTS IN LIEU OF TAXES -U 40163 PMTS IN LIEU OF TAXES -	1,345,000	-	1,345,000
40220 HOTEL/MOTEL TAX	750,679 2,100,000		750,679 2,100,000
40250 LITIGATION TAX - GENERAL	445,000	_	445,000
40260 LITIGATION TAX-SPECIAL P	75,000	_	75,000
40270 BUSINESS TAX	1,200,000	_	1,200,000
40320 BANK EXCISE TAX	200,000	_	200,000
40330 WHOLESALE BEER TAX	350,000	-	350,000
40350 INTERSTATE TELECOMMUNICA	3,400	-	3,400
Total Local Taxes	57,629,782	-	57,629,782
Linemana & Dominita	\ <u></u>		
Licenses & Permits 41120 ANIMAL REGISTRATION	35,000		25,000
41130 ANIMAL VACCINATION	6,000	-	35,000 6,000
41140 CABLE TV FRANCHISE	275,000	-	275,000
41140 CABLE TV FRANCHISE 41520 BUILDING PERMITS	1,500,000	-	1,500,000
41540 PLUMBING PERMITS	20,000		20,000
41590 OTHER PERMITS	767,000	_	767,000
Total Licenses & Permits	2,603,000	_	2,603,000
			, ,
Fines, Forfeitures & Penalties 42110 FINES	20,000		20.000
42110 FINES 42120 OFFICERS COSTS	20,000 24,000	-	20,000 24,000
42141 DRUG COURT FEES	1,600		1,600
42142 VETERANS TREATMENT COURT	1,000	_	1,000
42190 DATA ENTRY FEES -CIRCUIT	11,600	_	11,600
42191 COURTROOM SECURITY - CIR	8,600	_	8,600
42192 CIRCUIT COURT VICTIMS AS	3,525	-	3,525
42310 FINES	145,000	-	145,000
42311 FINES - LITTERING	750	-	750
42320 OFFICERS COSTS	225,000	-	225,000
42330 GAME & FISH FINES	1,000	-	1,000
42341 DRUG COURT FEES	20,000	-	20,000
42342 VETERANS TREATMENT COURT	19,000	-	19,000
42350 JAIL FEES GENERAL SESSIO	280,000	-	280,000
42380 DUI TREATMENT FINES	20,000	-	20,000
42390 DATA ENTRY FEE-GENERAL S	68,000	-	68,000
42392 GEN SESSIONS VICTIM ASSE	60,000	-	60,000
42410 FINES	250	-	250
42420 OFFICERS COSTS	15,000	-	15,000
42450 JAIL FEES	60,000	-	60,000
42490 DATA ENTRY FEE-JUVENILE	8,000	-	8,000
42520 OFFICERS COSTS	30,000	-	30,000
42530 DATA ENTRY FEE -CHANCERY	4,500	-	4,500
42610 FINES	2,500	-	2,500
42641 DRUG COURT FEES	25,000	-	25,000
42910 PROCEEDS CONFISCATED PROPERTY	2,696	-	2,696
42990 OTHER FINES/FORFEITS/PEN	14,000	-	14,000
Total Fines, Forfeitures & Penalties	1,071,021	-	1,071,021
Charges for Current Services			
43120 PATIENT CHARGES	6,900,000		6,900,000
43140 ZONING STUDIES	4,500	-	4,500

43190 OTHER GENERAL SERVICE CH	55,000	-	55,000
43340 RECREATION FEES	17,000	-	17,000
43350 COPY FEES	5,950	_	5,950
43365 ARCHIVE & RECORD MANAGEM	418,000		418,000
	418,000	_	418,000
43366 GREENBELT LATE APPLICATI	-	-	-
43370 TELEPHONE COMMISSIONS	170,000	-	170,000
43380 VENDING MACHINE COLLECTI	85,000	-	85,000
43392 DATA PROCESSING FEES -RE	75,000	-	75,000
43393 PROBATION FEES	27,000	_	27,000
43394 DATA PROCESSING FEES - S	30,000		30,000
	·	_	,
43395 SEXUAL OFFENDER FEE - SH	18,000	-	18,000
43396 DATA PROCESSING FEE-COUN	12,000	-	12,000
43990 OTHER CHARGES FOR SERVIC	4,200	-	4,200
Total Charges for Current Services	7,821,650	-	7,821,650
Other Level Berry			
Other Local Revenues			
44110 INTEREST EARNED	800,000	-	800,000
44120 LEASE/RENTALS	582,458	-	582,458
44140 SALE OF MAPS	4,500	-	4,500
44145 SALE OF RECYCLED MATERIA	-	-	-
44170 MISCELLANEOUS REFUNDS	280,674	-	280,674
44530 SALE OF EQUIPMENT	· <u>-</u>	_	· -
44990 OTHER LOCAL REVENUES	630,905	_	630,905
Total Other Local Revenues	2,298,537	_	2,298,537
Total Other Local Revenues	2,230,337		2,230,337
Fees Received from County Officials			
45510 COUNTY CLERK	1,500,000	_	1,500,000
45520 CIRCUIT COURT CLERK	735,000	_	735,000
45540 GENERAL SESSIONS COURT C			
	1,900,000	-	1,900,000
45550 CLERK & MASTER	370,000	-	370,000
45560 JUVENILE COURT CLERK	200,000	-	200,000
45580 REGISTER	1,000,000	-	1,000,000
45590 SHERIFF	38,000	-	38,000
45610 TRUSTEE	3,300,000	-	3,300,000
Total Fees Received from County Officials	9,043,000	-	9,043,000
	9,043,000	-	9,043,000
Total Fees Received from County Officials State of Tennessee	9,043,000	-	9,043,000
	9,043,000 580,011	-	9,043,000 580,011
State of Tennessee		- - -	
State of Tennessee 46110 JUVENILE SERVICES PROGRA	580,011 -	- - - -	580,011 -
State of Tennessee 46110 JUVENILE SERVICES PROGRA 46190 OTHER GENERAL GOVERNMENT GRANT 46210 LAW ENFORCEMENT TRAINING	580,011 - 65,400	-	580,011 - 65,400
State of Tennessee 46110 JUVENILE SERVICES PROGRA 46190 OTHER GENERAL GOVERNMENT GRANT 46210 LAW ENFORCEMENT TRAINING 46390 OTHER HEALTH & WELFARE G	580,011 - 65,400 130,000	- - - -	580,011 - 65,400 130,000
State of Tennessee 46110 JUVENILE SERVICES PROGRA 46190 OTHER GENERAL GOVERNMENT GRANT 46210 LAW ENFORCEMENT TRAINING 46390 OTHER HEALTH & WELFARE G 46430 LITTER PROGRAM	580,011 - 65,400 130,000 83,700	- - - - -	580,011 - 65,400 130,000 83,700
State of Tennessee 46110 JUVENILE SERVICES PROGRA 46190 OTHER GENERAL GOVERNMENT GRANT 46210 LAW ENFORCEMENT TRAINING 46390 OTHER HEALTH & WELFARE G 46430 LITTER PROGRAM 46810 FLOOD CONTROL	580,011 - 65,400 130,000 83,700 500	- - - - - -	580,011 - 65,400 130,000 83,700 500
State of Tennessee 46110 JUVENILE SERVICES PROGRA 46190 OTHER GENERAL GOVERNMENT GRANT 46210 LAW ENFORCEMENT TRAINING 46390 OTHER HEALTH & WELFARE G 46430 LITTER PROGRAM 46810 FLOOD CONTROL 46830 BEER TAX	580,011 - 65,400 130,000 83,700 500 17,500	- - - - - - - -	580,011 - 65,400 130,000 83,700 500 17,500
State of Tennessee 46110 JUVENILE SERVICES PROGRA 46190 OTHER GENERAL GOVERNMENT GRANT 46210 LAW ENFORCEMENT TRAINING 46390 OTHER HEALTH & WELFARE G 46430 LITTER PROGRAM 46810 FLOOD CONTROL	580,011 - 65,400 130,000 83,700 500	- - - - - - - -	580,011 - 65,400 130,000 83,700 500
State of Tennessee 46110 JUVENILE SERVICES PROGRA 46190 OTHER GENERAL GOVERNMENT GRANT 46210 LAW ENFORCEMENT TRAINING 46390 OTHER HEALTH & WELFARE G 46430 LITTER PROGRAM 46810 FLOOD CONTROL 46830 BEER TAX	580,011 - 65,400 130,000 83,700 500 17,500	- - - - - - - -	580,011 - 65,400 130,000 83,700 500 17,500
State of Tennessee 46110 JUVENILE SERVICES PROGRA 46190 OTHER GENERAL GOVERNMENT GRANT 46210 LAW ENFORCEMENT TRAINING 46390 OTHER HEALTH & WELFARE G 46430 LITTER PROGRAM 46810 FLOOD CONTROL 46830 BEER TAX 46835 VEHICLE CERTIFICATE OF T	580,011 - 65,400 130,000 83,700 500 17,500 21,000	- - - - - - - - -	580,011 - 65,400 130,000 83,700 500 17,500 21,000
State of Tennessee 46110 JUVENILE SERVICES PROGRA 46190 OTHER GENERAL GOVERNMENT GRANT 46210 LAW ENFORCEMENT TRAINING 46390 OTHER HEALTH & WELFARE G 46430 LITTER PROGRAM 46810 FLOOD CONTROL 46830 BEER TAX 46835 VEHICLE CERTIFICATE OF T 46840 ALCOHOLIC BEVERAGE TAX	580,011 - 65,400 130,000 83,700 500 17,500 21,000 230,000	- - - - - - - - - -	580,011 - 65,400 130,000 83,700 500 17,500 21,000 230,000
State of Tennessee 46110 JUVENILE SERVICES PROGRA 46190 OTHER GENERAL GOVERNMENT GRANT 46210 LAW ENFORCEMENT TRAINING 46390 OTHER HEALTH & WELFARE G 46430 LITTER PROGRAM 46810 FLOOD CONTROL 46830 BEER TAX 46835 VEHICLE CERTIFICATE OF T 46840 ALCOHOLIC BEVERAGE TAX 46851 STATE REVENUE SHARING - 46880 BOARD OF JURORS	580,011 - 65,400 130,000 83,700 500 17,500 21,000 230,000 1,648,544 5,000	- - - - - - - - - -	580,011 - 65,400 130,000 83,700 500 17,500 21,000 230,000 1,648,544 5,000
State of Tennessee 46110 JUVENILE SERVICES PROGRA 46190 OTHER GENERAL GOVERNMENT GRANT 46210 LAW ENFORCEMENT TRAINING 46390 OTHER HEALTH & WELFARE G 46430 LITTER PROGRAM 46810 FLOOD CONTROL 46830 BEER TAX 46835 VEHICLE CERTIFICATE OF T 46840 ALCOHOLIC BEVERAGE TAX 46851 STATE REVENUE SHARING - 46880 BOARD OF JURORS 46890 PRISONER TRANSPORTATION	580,011 - 65,400 130,000 83,700 500 17,500 21,000 230,000 1,648,544 5,000 22,000	- - - - - - - - - - -	580,011 - 65,400 130,000 83,700 500 17,500 21,000 230,000 1,648,544 5,000 22,000
State of Tennessee 46110 JUVENILE SERVICES PROGRA 46190 OTHER GENERAL GOVERNMENT GRANT 46210 LAW ENFORCEMENT TRAINING 46390 OTHER HEALTH & WELFARE G 46430 LITTER PROGRAM 46810 FLOOD CONTROL 46830 BEER TAX 46835 VEHICLE CERTIFICATE OF T 46840 ALCOHOLIC BEVERAGE TAX 46851 STATE REVENUE SHARING - 46880 BOARD OF JURORS 46890 PRISONER TRANSPORTATION 46915 CONTRACTED PRISONER BOAR	580,011 - 65,400 130,000 83,700 500 17,500 21,000 230,000 1,648,544 5,000 22,000 1,525,000	- - - - - - - - - - - -	580,011 - 65,400 130,000 83,700 500 17,500 21,000 230,000 1,648,544 5,000 22,000 1,525,000
State of Tennessee 46110 JUVENILE SERVICES PROGRA 46190 OTHER GENERAL GOVERNMENT GRANT 46210 LAW ENFORCEMENT TRAINING 46390 OTHER HEALTH & WELFARE G 46430 LITTER PROGRAM 46810 FLOOD CONTROL 46830 BEER TAX 46835 VEHICLE CERTIFICATE OF T 46840 ALCOHOLIC BEVERAGE TAX 46851 STATE REVENUE SHARING - 46880 BOARD OF JURORS 46890 PRISONER TRANSPORTATION 46915 CONTRACTED PRISONER BOAR 46960 REGISTRAR'S SALARY SUPPL	580,011 - 65,400 130,000 83,700 500 17,500 21,000 230,000 1,648,544 5,000 22,000 1,525,000 15,164	- - - - - - - - - - - - - - - - - - -	580,011 - 65,400 130,000 83,700 500 17,500 21,000 230,000 1,648,544 5,000 22,000 1,525,000 15,164
State of Tennessee 46110 JUVENILE SERVICES PROGRA 46190 OTHER GENERAL GOVERNMENT GRANT 46210 LAW ENFORCEMENT TRAINING 46390 OTHER HEALTH & WELFARE G 46430 LITTER PROGRAM 46810 FLOOD CONTROL 46830 BEER TAX 46835 VEHICLE CERTIFICATE OF T 46840 ALCOHOLIC BEVERAGE TAX 46851 STATE REVENUE SHARING - 46880 BOARD OF JURORS 46890 PRISONER TRANSPORTATION 46915 CONTRACTED PRISONER BOAR 46960 REGISTRAR'S SALARY SUPPL 46980 OTHER STATE GRANTS	580,011 - 65,400 130,000 83,700 500 17,500 21,000 230,000 1,648,544 5,000 22,000 1,525,000 15,164 3,794,102	- - - - - - - - - - - - - - - -	580,011
State of Tennessee 46110 JUVENILE SERVICES PROGRA 46190 OTHER GENERAL GOVERNMENT GRANT 46210 LAW ENFORCEMENT TRAINING 46390 OTHER HEALTH & WELFARE G 46430 LITTER PROGRAM 46810 FLOOD CONTROL 46830 BEER TAX 46835 VEHICLE CERTIFICATE OF T 46840 ALCOHOLIC BEVERAGE TAX 46851 STATE REVENUE SHARING - 46880 BOARD OF JURORS 46890 PRISONER TRANSPORTATION 46915 CONTRACTED PRISONER BOAR 46960 REGISTRAR'S SALARY SUPPL 46980 OTHER STATE GRANTS 101-55190-00000-55-46980-G5225	580,011 - 65,400 130,000 83,700 500 17,500 21,000 230,000 1,648,544 5,000 22,000 1,525,000 15,164 3,794,102 3,248,300	- - - - - - - - - - - - - 36,902.00	580,011
State of Tennessee 46110 JUVENILE SERVICES PROGRA 46190 OTHER GENERAL GOVERNMENT GRANT 46210 LAW ENFORCEMENT TRAINING 46390 OTHER HEALTH & WELFARE G 46430 LITTER PROGRAM 46810 FLOOD CONTROL 46830 BEER TAX 46835 VEHICLE CERTIFICATE OF T 46840 ALCOHOLIC BEVERAGE TAX 46851 STATE REVENUE SHARING - 46880 BOARD OF JURORS 46890 PRISONER TRANSPORTATION 46915 CONTRACTED PRISONER BOAR 46960 REGISTRAR'S SALARY SUPPL 46980 OTHER STATE GRANTS 101-55190-00000-55-46980-G5225 46990 OTHER STATE REVENUES	580,011 - 65,400 130,000 83,700 500 17,500 21,000 230,000 1,648,544 5,000 22,000 1,525,000 15,164 3,794,102 3,248,300 127,000	- - - - - - - - - - - - - - 36,902.00	580,011 - 65,400 130,000 83,700 500 17,500 21,000 230,000 1,648,544 5,000 22,000 1,525,000 15,164 3,794,102 3,285,202 127,000
State of Tennessee 46110 JUVENILE SERVICES PROGRA 46190 OTHER GENERAL GOVERNMENT GRANT 46210 LAW ENFORCEMENT TRAINING 46390 OTHER HEALTH & WELFARE G 46430 LITTER PROGRAM 46810 FLOOD CONTROL 46830 BEER TAX 46835 VEHICLE CERTIFICATE OF T 46840 ALCOHOLIC BEVERAGE TAX 46851 STATE REVENUE SHARING - 46880 BOARD OF JURORS 46890 PRISONER TRANSPORTATION 46915 CONTRACTED PRISONER BOAR 46960 REGISTRAR'S SALARY SUPPL 46980 OTHER STATE GRANTS 101-55190-00000-55-46980-G5225	580,011 - 65,400 130,000 83,700 500 17,500 21,000 230,000 1,648,544 5,000 22,000 1,525,000 15,164 3,794,102 3,248,300	- - - - - - - - - - - - - - - -	580,011
State of Tennessee 46110 JUVENILE SERVICES PROGRA 46190 OTHER GENERAL GOVERNMENT GRANT 46210 LAW ENFORCEMENT TRAINING 46390 OTHER HEALTH & WELFARE G 46430 LITTER PROGRAM 46810 FLOOD CONTROL 46830 BEER TAX 46835 VEHICLE CERTIFICATE OF T 46840 ALCOHOLIC BEVERAGE TAX 46851 STATE REVENUE SHARING - 46880 BOARD OF JURORS 46890 PRISONER TRANSPORTATION 46915 CONTRACTED PRISONER BOAR 46960 REGISTRAR'S SALARY SUPPL 46980 OTHER STATE GRANTS 101-55190-00000-55-46980-G5225 46990 OTHER STATE REVENUES Total State of Tennessee	580,011 - 65,400 130,000 83,700 500 17,500 21,000 230,000 1,648,544 5,000 22,000 1,525,000 15,164 3,794,102 3,248,300 127,000	- - - - - - - - - - - - - - 36,902.00	580,011 - 65,400 130,000 83,700 500 17,500 21,000 230,000 1,648,544 5,000 22,000 1,525,000 15,164 3,794,102 3,285,202 127,000
State of Tennessee 46110 JUVENILE SERVICES PROGRA 46190 OTHER GENERAL GOVERNMENT GRANT 46210 LAW ENFORCEMENT TRAINING 46390 OTHER HEALTH & WELFARE G 46430 LITTER PROGRAM 46810 FLOOD CONTROL 46830 BEER TAX 46835 VEHICLE CERTIFICATE OF T 46840 ALCOHOLIC BEVERAGE TAX 46851 STATE REVENUE SHARING - 46880 BOARD OF JURORS 46890 PRISONER TRANSPORTATION 46915 CONTRACTED PRISONER BOAR 46960 REGISTRAR'S SALARY SUPPL 46980 OTHER STATE GRANTS 101-55190-00000-55-46980-G5225 46990 OTHER STATE REVENUES Total State of Tennessee Federal Revenues	580,011 - 65,400 130,000 83,700 500 17,500 21,000 230,000 1,648,544 5,000 22,000 1,525,000 15,5164 3,794,102 3,248,300 127,000 11,513,221	- - - - - - - - - - - - - - 36,902.00	580,011 - 65,400 130,000 83,700 500 17,500 21,000 230,000 1,648,544 5,000 22,000 1,525,000 15,164 3,794,102 3,285,202 127,000 11,550,123
State of Tennessee 46110 JUVENILE SERVICES PROGRA 46190 OTHER GENERAL GOVERNMENT GRANT 46210 LAW ENFORCEMENT TRAINING 46390 OTHER HEALTH & WELFARE G 46430 LITTER PROGRAM 46810 FLOOD CONTROL 46830 BEER TAX 46835 VEHICLE CERTIFICATE OF T 46840 ALCOHOLIC BEVERAGE TAX 46851 STATE REVENUE SHARING - 46880 BOARD OF JURORS 46890 PRISONER TRANSPORTATION 46915 CONTRACTED PRISONER BOAR 46960 REGISTRAR'S SALARY SUPPL 46980 OTHER STATE GRANTS 101-55190-00000-55-46980-G5225 46990 OTHER STATE REVENUES Total State of Tennessee Federal Revenues 47235 HOMELAND SECURITY GRANTS	580,011 - 65,400 130,000 83,700 500 17,500 21,000 230,000 1,648,544 5,000 22,000 1,525,000 15,164 3,794,102 3,248,300 127,000 11,513,221	- - - - - - - - - - - - - - 36,902.00	580,011 - 65,400 130,000 83,700 500 17,500 21,000 230,000 1,648,544 5,000 22,000 1,525,000 15,164 3,794,102 3,285,202 127,000 11,550,123
State of Tennessee 46110 JUVENILE SERVICES PROGRA 46190 OTHER GENERAL GOVERNMENT GRANT 46210 LAW ENFORCEMENT TRAINING 46390 OTHER HEALTH & WELFARE G 46430 LITTER PROGRAM 46810 FLOOD CONTROL 46830 BEER TAX 46835 VEHICLE CERTIFICATE OF T 46840 ALCOHOLIC BEVERAGE TAX 46851 STATE REVENUE SHARING - 46880 BOARD OF JURORS 46890 PRISONER TRANSPORTATION 46915 CONTRACTED PRISONER BOAR 46960 REGISTRAR'S SALARY SUPPL 46980 OTHER STATE GRANTS 101-55190-00000-55-46980-G5225 46990 OTHER STATE REVENUES Total State of Tennessee Federal Revenues 47235 HOMELAND SECURITY GRANTS 47590 OTHER FEDERAL THROUGH STATE	580,011 - 65,400 130,000 83,700 500 17,500 21,000 230,000 1,648,544 5,000 22,000 1,525,000 15,164 3,794,102 3,248,300 127,000 11,513,221 323,733 573,009	- - - - - - - - - - - - - - 36,902.00	580,011
State of Tennessee 46110 JUVENILE SERVICES PROGRA 46190 OTHER GENERAL GOVERNMENT GRANT 46210 LAW ENFORCEMENT TRAINING 46390 OTHER HEALTH & WELFARE G 46430 LITTER PROGRAM 46810 FLOOD CONTROL 46830 BEER TAX 46835 VEHICLE CERTIFICATE OF T 46840 ALCOHOLIC BEVERAGE TAX 46851 STATE REVENUE SHARING - 46880 BOARD OF JURORS 46890 PRISONER TRANSPORTATION 46915 CONTRACTED PRISONER BOAR 46960 REGISTRAR'S SALARY SUPPL 46980 OTHER STATE GRANTS 101-55190-00000-55-46980-G5225 46990 OTHER STATE REVENUES Total State of Tennessee Federal Revenues 47235 HOMELAND SECURITY GRANTS 47590 OTHER FEDERAL THROUGH STATE	580,011 - 65,400 130,000 83,700 500 17,500 21,000 230,000 1,648,544 5,000 22,000 1,525,000 15,164 3,794,102 3,248,300 127,000 11,513,221 323,733 573,009 202,000	- - - - - - - - - - - - - - 36,902.00	580,011 - 65,400 130,000 83,700 500 17,500 21,000 230,000 1,648,544 5,000 22,000 1,525,000 15,164 3,794,102 3,285,202 127,000 11,550,123
State of Tennessee 46110 JUVENILE SERVICES PROGRA 46190 OTHER GENERAL GOVERNMENT GRANT 46210 LAW ENFORCEMENT TRAINING 46390 OTHER HEALTH & WELFARE G 46430 LITTER PROGRAM 46810 FLOOD CONTROL 46830 BEER TAX 46835 VEHICLE CERTIFICATE OF T 46840 ALCOHOLIC BEVERAGE TAX 46851 STATE REVENUE SHARING - 46880 BOARD OF JURORS 46890 PRISONER TRANSPORTATION 46915 CONTRACTED PRISONER BOAR 46960 REGISTRAR'S SALARY SUPPL 46980 OTHER STATE GRANTS 101-55190-00000-55-46980-G5225 46990 OTHER STATE REVENUES Total State of Tennessee Federal Revenues 47235 HOMELAND SECURITY GRANTS 47590 OTHER FEDERAL THROUGH STATE	580,011 - 65,400 130,000 83,700 500 17,500 21,000 230,000 1,648,544 5,000 22,000 1,525,000 15,164 3,794,102 3,248,300 127,000 11,513,221 323,733 573,009	- - - - - - - - - - - - - - 36,902.00	580,011
State of Tennessee 46110 JUVENILE SERVICES PROGRA 46190 OTHER GENERAL GOVERNMENT GRANT 46210 LAW ENFORCEMENT TRAINING 46390 OTHER HEALTH & WELFARE G 46430 LITTER PROGRAM 46810 FLOOD CONTROL 46830 BEER TAX 46835 VEHICLE CERTIFICATE OF T 46840 ALCOHOLIC BEVERAGE TAX 46851 STATE REVENUE SHARING - 46880 BOARD OF JURORS 46890 PRISONER TRANSPORTATION 46915 CONTRACTED PRISONER BOAR 46960 REGISTRAR'S SALARY SUPPL 46980 OTHER STATE GRANTS 101-55190-00000-55-46980-G5225 46990 OTHER STATE REVENUES Total State of Tennessee Federal Revenues 47235 HOMELAND SECURITY GRANTS 47590 OTHER FEDERAL THROUGH STATE	580,011 - 65,400 130,000 83,700 500 17,500 21,000 230,000 1,648,544 5,000 22,000 1,525,000 15,164 3,794,102 3,248,300 127,000 11,513,221 323,733 573,009 202,000	- - - - - - - - - - - - - - 36,902.00	580,011
State of Tennessee 46110 JUVENILE SERVICES PROGRA 46190 OTHER GENERAL GOVERNMENT GRANT 46210 LAW ENFORCEMENT TRAINING 46390 OTHER HEALTH & WELFARE G 46430 LITTER PROGRAM 46810 FLOOD CONTROL 46830 BEER TAX 46835 VEHICLE CERTIFICATE OF T 46840 ALCOHOLIC BEVERAGE TAX 46851 STATE REVENUE SHARING - 46880 BOARD OF JURORS 46890 PRISONER TRANSPORTATION 46915 CONTRACTED PRISONER BOAR 46960 REGISTRAR'S SALARY SUPPL 46980 OTHER STATE GRANTS 101-55190-00000-55-46980-G5225 46990 OTHER STATE REVENUES Total State of Tennessee Federal Revenues 47235 HOMELAND SECURITY GRANTS 47590 OTHER FEDERAL THROUGH STATE 47700 ASSET FORFEITURE FUNDS 47990 OTHER DIRECT FEDERAL REV Total Federal Revenues	580,011 - 65,400 130,000 83,700 500 17,500 21,000 230,000 1,648,544 5,000 22,000 1,525,000 15,164 3,794,102 3,248,300 127,000 11,513,221 323,733 573,009 202,000 105,768	- - - - - - - - - - - - - - 36,902.00	580,011
State of Tennessee 46110 JUVENILE SERVICES PROGRA 46190 OTHER GENERAL GOVERNMENT GRANT 46210 LAW ENFORCEMENT TRAINING 46390 OTHER HEALTH & WELFARE G 46430 LITTER PROGRAM 46810 FLOOD CONTROL 46830 BEER TAX 46835 VEHICLE CERTIFICATE OF T 46840 ALCOHOLIC BEVERAGE TAX 46851 STATE REVENUE SHARING - 46880 BOARD OF JURORS 46890 PRISONER TRANSPORTATION 46915 CONTRACTED PRISONER BOAR 46960 REGISTRAR'S SALARY SUPPL 46980 OTHER STATE GRANTS 101-55190-00000-55-46980-G5225 46990 OTHER STATE REVENUES Total State of Tennessee Federal Revenues 47235 HOMELAND SECURITY GRANTS 47590 OTHER FEDERAL THROUGH STATE 47700 ASSET FORFEITURE FUNDS 47990 OTHER DIRECT FEDERAL REV Total Federal Revenues Other Governments & Citizen Groups	580,011 - 65,400 130,000 83,700 500 17,500 21,000 230,000 1,648,544 5,000 22,000 1,525,000 15,164 3,794,102 3,248,300 127,000 11,513,221 323,733 573,009 202,000 105,768	- - - - - - - - - - - - - 36,902.00	580,011
State of Tennessee 46110 JUVENILE SERVICES PROGRA 46190 OTHER GENERAL GOVERNMENT GRANT 46210 LAW ENFORCEMENT TRAINING 46390 OTHER HEALTH & WELFARE G 46430 LITTER PROGRAM 46810 FLOOD CONTROL 46830 BEER TAX 46835 VEHICLE CERTIFICATE OF T 46840 ALCOHOLIC BEVERAGE TAX 46851 STATE REVENUE SHARING - 46880 BOARD OF JURORS 46890 PRISONER TRANSPORTATION 46915 CONTRACTED PRISONER BOAR 46960 REGISTRAR'S SALARY SUPPL 46980 OTHER STATE GRANTS 101-55190-00000-55-46980-G5225 46990 OTHER STATE REVENUES Total State of Tennessee Federal Revenues 47235 HOMELAND SECURITY GRANTS 47590 OTHER FEDERAL THROUGH STATE 47700 ASSET FORFEITURE FUNDS 47990 OTHER DIRECT FEDERAL REV Total Federal Revenues Other Governments & Citizen Groups 48110 PRISONER BOARD	580,011 - 65,400 130,000 83,700 500 17,500 21,000 230,000 1,648,544 5,000 22,000 1,525,000 15,164 3,794,102 3,248,300 127,000 11,513,221 323,733 573,009 202,000 105,768 1,204,510	- - - - - - - - - - - - - 36,902.00	580,011
State of Tennessee 46110 JUVENILE SERVICES PROGRA 46190 OTHER GENERAL GOVERNMENT GRANT 46210 LAW ENFORCEMENT TRAINING 46390 OTHER HEALTH & WELFARE G 46430 LITTER PROGRAM 46810 FLOOD CONTROL 46830 BEER TAX 46835 VEHICLE CERTIFICATE OF T 46840 ALCOHOLIC BEVERAGE TAX 46851 STATE REVENUE SHARING - 46880 BOARD OF JURORS 46890 PRISONER TRANSPORTATION 46915 CONTRACTED PRISONER BOAR 46960 REGISTRAR'S SALARY SUPPL 46980 OTHER STATE GRANTS 101-55190-00000-55-46980-G5225 46990 OTHER STATE REVENUES Total State of Tennessee Federal Revenues 47235 HOMELAND SECURITY GRANTS 47590 OTHER FEDERAL THROUGH STATE 47700 ASSET FORFEITURE FUNDS 47990 OTHER DIRECT FEDERAL REV Total Federal Revenues Other Governments & Citizen Groups 48110 PRISONER BOARD 48130 CONTRIBUTIONS	580,011 - 65,400 130,000 83,700 500 17,500 21,000 230,000 1,648,544 5,000 22,000 1,525,000 15,164 3,794,102 3,248,300 127,000 11,513,221 323,733 573,009 202,000 105,768 1,204,510	- - - - - - - - - - - - - 36,902.00	580,011
State of Tennessee 46110 JUVENILE SERVICES PROGRA 46190 OTHER GENERAL GOVERNMENT GRANT 46210 LAW ENFORCEMENT TRAINING 46390 OTHER HEALTH & WELFARE G 46430 LITTER PROGRAM 46810 FLOOD CONTROL 46830 BEER TAX 46835 VEHICLE CERTIFICATE OF T 46840 ALCOHOLIC BEVERAGE TAX 46851 STATE REVENUE SHARING - 46880 BOARD OF JURORS 46890 PRISONER TRANSPORTATION 46915 CONTRACTED PRISONER BOAR 46960 REGISTRAR'S SALARY SUPPL 46980 OTHER STATE GRANTS 101-55190-00000-55-46980-G5225 46990 OTHER STATE REVENUES Total State of Tennessee Federal Revenues 47235 HOMELAND SECURITY GRANTS 47590 OTHER FEDERAL THROUGH STATE 47700 ASSET FORFEITURE FUNDS 47990 OTHER DIRECT FEDERAL REV Total Federal Revenues Other Governments & Citizen Groups 48110 PRISONER BOARD 48130 CONTRIBUTIONS 48140 CONTRACTED SERVICES	580,011 - 65,400 130,000 83,700 500 17,500 21,000 230,000 1,648,544 5,000 22,000 1,525,000 15,164 3,794,102 3,248,300 127,000 11,513,221 323,733 573,009 202,000 105,768 1,204,510	- - - - - - - - - - - - - 36,902.00	580,011
State of Tennessee 46110 JUVENILE SERVICES PROGRA 46190 OTHER GENERAL GOVERNMENT GRANT 46210 LAW ENFORCEMENT TRAINING 46390 OTHER HEALTH & WELFARE G 46430 LITTER PROGRAM 46810 FLOOD CONTROL 46830 BEER TAX 46835 VEHICLE CERTIFICATE OF T 46840 ALCOHOLIC BEVERAGE TAX 46851 STATE REVENUE SHARING - 46880 BOARD OF JURORS 46890 PRISONER TRANSPORTATION 46915 CONTRACTED PRISONER BOAR 46960 REGISTRAR'S SALARY SUPPL 46980 OTHER STATE GRANTS 101-55190-00000-55-46980-G5225 46990 OTHER STATE REVENUES Total State of Tennessee Federal Revenues 47235 HOMELAND SECURITY GRANTS 47590 OTHER FEDERAL THROUGH STATE 47700 ASSET FORFEITURE FUNDS 47990 OTHER DIRECT FEDERAL REV Total Federal Revenues Other Governments & Citizen Groups 48110 PRISONER BOARD 48130 CONTRIBUTIONS	580,011 - 65,400 130,000 83,700 500 17,500 21,000 230,000 1,648,544 5,000 22,000 1,525,000 15,164 3,794,102 3,248,300 127,000 11,513,221 323,733 573,009 202,000 105,768 1,204,510	- - - - - - - - - - - - - 36,902.00	580,011
State of Tennessee 46110 JUVENILE SERVICES PROGRA 46190 OTHER GENERAL GOVERNMENT GRANT 46210 LAW ENFORCEMENT TRAINING 46390 OTHER HEALTH & WELFARE G 46430 LITTER PROGRAM 46810 FLOOD CONTROL 46830 BEER TAX 46835 VEHICLE CERTIFICATE OF T 46840 ALCOHOLIC BEVERAGE TAX 46851 STATE REVENUE SHARING - 46880 BOARD OF JURORS 46890 PRISONER TRANSPORTATION 46915 CONTRACTED PRISONER BOAR 46960 REGISTRAR'S SALARY SUPPL 46980 OTHER STATE GRANTS 101-55190-00000-55-46980-G5225 46990 OTHER STATE REVENUES Total State of Tennessee Federal Revenues 47235 HOMELAND SECURITY GRANTS 47590 OTHER FEDERAL THROUGH STATE 47700 ASSET FORFEITURE FUNDS 47990 OTHER DIRECT FEDERAL REV Total Federal Revenues Other Governments & Citizen Groups 48110 PRISONER BOARD 48130 CONTRIBUTIONS 48140 CONTRACTED SERVICES	580,011 - 65,400 130,000 83,700 500 17,500 21,000 230,000 1,648,544 5,000 22,000 1,525,000 15,164 3,794,102 3,248,300 127,000 11,513,221 323,733 573,009 202,000 105,768 1,204,510	- - - - - - - - - - - - - 36,902.00	580,011

49700 INSURANCE RECOVERY	123,812	-	123,812
49800 OPERATING TRANSFERS	459,333	-	459,333
Total Non-Revenue Source	583,145	-	583,145
TOTAL GENERAL FUND REVENUES	94,302,705	36,902.00	94,339,607
			

Montgomery County Government Schedule 1 General Fund Budget

				1
	2019-2020	Proposed	2019-2020	
	Budget as of 05/04/2020	Increase (Decrease)	Amended Budget	
51100 COUNTY COMMISSION	232,553	(Decrease)	232,553	
101-51100-00000-51-51910	120,000	10,150		BOARD & COMMITTEE MEMBERS
101-51100-00000-51-52010	10,541	650	,	SOCIAL SECURITY
101-51100-00000-51-52120	2,466	150	2,616	MEDICARE
51210 BOARD OF EQUALIZATION	11,183	-	11,183	
51220 BEER BOARD	3,000	-	3,000	
101-51220-00000-51-51910	1,875	600	2,475	BOARD & COMMITTEE MEMBERS
101-51220-00000-51-52010	117	40	157	SOCIAL SECURITY
101-51220-00000-51-52120	28	10	38	MEDICARE
51240 OTHER BOARDS & COMMITTEE	5,168	-	5,168	
51300 COUNTY MAYOR	594,048	-	594,048	
51310 HUMAN RESOURCES	669,084	-	669,084	
51400 COUNTY ATTORNEY 101-51400-00000-51-53310	125 000	- 220 000	455.000	LECAL CERVICES
51500 ELECTION COMMISSION	125,000	330,000	455,000	LEGAL SERVICES
51600 REGISTER OF DEEDS	711,461 597,554	-	711,461 597,554	
51720 PLANNING	-	_	397,334	
101-51720-00000-51-53160	442,458	17,690	460,148	REIMBURSEMENT OF CENSUS EXPENSES
51730 BUILDING	478,367	-	478,367	KEINIBORSEMENT OF CENSOS EXPENSES
51750 CODES COMPLIANCE	1,003,278	-	1,003,278	
51760 GEOGRAPHICAL INFO SYSTEM	290,215		290,215	
51800 COUNTY BUILDINGS	412,197	-	412,197	
101-51800-00000-51-51050-P0029	46,588	(5,000)	41,588	SUPERVISOR/DIRECTOR
101-51800-00000-51-51870-P0029	2,708	5,000	7,708	OVERTIME
51810 FACILITIES	2,846,434	-	2,846,434	
101-51810-00000-51-53990	40,850	100,000	140,850	OTHER CONTRACTED SERVICES (COVID RELATED)
51900 OTHER GENERAL ADMINISTRATION	1,404,433	-	1,404,433	
101-51900-00000-51-52010-P0004	4,125	40	•	SOCIAL SECURITY
101-51900-00000-51-52120-P0004	965	10	975	MEDICARE
101-51900-00000-51-53310-P0039	25,000	5,000	•	LEGAL SERVICES-LITIGATION
51910 ARCHIVES	428,150	-	428,150	
52100 ACCOUNTS & BUDGETS 101-52100-00000-52-52070	673,065	4 000	673,065	MEDICAL INSURANCE
52200 PURCHASING	86,607 336,915	4,800	336,915	MEDICAL INSURANCE
52300 PROPERTY ASSESSOR'S OFFI	419,492	_	419,492	
101-52300-00000-52-51060	745,544	14,945	•	DEPUTIES
101-52300-00000-52-51680	-	4,300	-	TEMPORARY PERSONNEL
101-52300-00000-52-51690	13,375	(4,300)		PART TIME PERSONNEL
101-52300-00000-52-52040	107,957	3,000	110,957	STATE RETIREMENT
101-52300-00000-52-52070	175,044	(3,000)	172,044	MEDICAL INSURANCE
52400 COUNTY TRUSTEES OFFICE	707,715	-	707,715	
101-52400-00000-52-51690	6,752	4,200	10,952	PART TIME PERSONNEL
101-52400-00000-52-51910	825	750	1,575	BOARD & COMMITTEE MEMBERS
101-52400-00000-52-52070	67,708	5,700	-	MEDICAL INSURANCE
52500 COUNTY CLERK'S OFFICE	2,322,331	-	2,322,331	
101-52500-00000-52-52070	447,915	16,000		MEDICAL INSURANCE
52600 INFORMATION SYSTEMS	3,113,402	-	3,113,402	
52900 OTHER FINANCE	61,300	-	61,300	
53100 CINCUIT COURT	4,034,406	-	4,034,406	
53300 GENERAL SESSIONS COURT 53330 DRUG COURT	662,721 70,000	-	662,721 70,000	
53400 CHANCERY COURT	636,453	-	636,453	
101-53400-0000-53-52070	84,169	13,600	<i>97,769</i>	MEDICAL INSURANCE
53500 JUVENILE COURT	1,257,009	-	1,257,009	WEDICALINGORANCE
101-53500-00000-53-52070	93,889	5,605	99,494	MEDICAL INSURANCE
53600 DISTRICT ATTORNEY GENERAL	59,750	-,	59,750	
53610 OFFICE OF PUBLIC DEFENDER	7,313	-	7,313	
53700 JUDICIAL COMMISSIONERS	185,860	-	185,860	
101-53700-00000-53-51690	69,417	(5,000)		PART TIME PERSONNEL
101-53700-00000-53-51870	10,355	5,000	15,355	OVERTIME
53800 VETERANS' TREATMENT COURT	228,996	-	228,996	
101-53800-00000-53-51110-G7200	37,665	(6,954)	30,711	GRANT AMENDED BY STATE
101-53800-00000-53-52040-G7200	1,983	1,225	3,208	GRANT AMENDED BY STATE

101-53800-00000-53-53160-G7200	54,212	14,229	68 441	GRANT AMENDED BY STATE
101-53800-00000-53-53180-G7200 101-53800-00000-53-53550-G7200	18,821	(8,500)	10,321	GRANT AMENDED BY STATE GRANT AMENDED BY STATE
53900 OTHER ADMINISTRATION/ JU	524,426	-	524,426	G.B. 1.1. 7.11.12.12.2.2.2.7 G.7.11.2
53910 ADULT PROBATION SERVICES	1,141,726	-	1,141,726	
54110 SHERIFF'S DEPARTMENT	12,061,256	-	12,061,256	
101-54110-00000-54-51620	284,094	100	284,194	CLERICAL
101-54110-00000-54-52010	459,671	5,000	464,671	SOCIAL SECURITY
101-54110-00000-54-52040	1,164,455	15,000	1,179,455	STATE RETIREMENT
101-54110-00000-54-51870	240,872	181,028	-	OVERTIME
101-54110-00000-54-51960-05028	65,400	29,000	•	IN-SERVICE TRAINING
101-54110-00000-54-52010-05028	4,055	1,800	-	IN-SERVICE TRAINING SOCIAL SECURITY
101-54110-00000-54-52120-05028	949	420	1,369	IN-SERVICE TRAINING MEDICARE
54120 SPECIAL PATROLS 101-54120-00000-54-52040-05153	3,315,874 10,790	- 60	3,315,874	STATE RETIREMENT
54150 DRUG ENFORCEMENT	153,850	00	153,850	STATE RETIREWEINT
54160 SEXUAL OFFENDER REGISTRY	16,125	_	16,125	
54210 JAIL	11,693,023	_	11,693,023	
101-54210-00000-54-51870	255,000	312,500		OVERTIME
101-54210-00000-54-52010	428,925	19,375	-	SOCIAL SECURITY
101-54210-00000-54-52120	101,477	4,531	106,008	MEDICARE
101-54210-00000-54-53400	3,500,000	2,000,000	5,500,000	JAIL MEDICAL & DENTAL SERVICES
54220 WORKHOUSE	1,909,750	-	1,909,750	
101-54220-00000-54-51870	30,600	23,000	53,600	OVERTIME
101-54220-00000-54-52010	55,328	220	-	SOCIAL SECURITY
101-54220-00000-54-52120	12,940	50	12,990	MEDICARE
54230 COMMUNITY CORRECTIONS	185,526	-	185,526	
101-54230-00000-54-51050-G5156	79,808	(8,600)	71,208	
101-54230-00000-54-51110-G5156	268,897	(14,150)	254,747	
101-54230-00000-54-52070-G5156	36,316	22,750	-	MEDICAL INSURANCE
101-54230-00000-54-54990-G5156	4,029	5,000	9,029	
101-54230-00000-54-57990-G5156	12,000	(5,000)	7,000	OTHER CAPITAL OUTLAY
54240 JUVENILE SERVICES 101-54240-00000-54-52040-05253	281,572	- 540	281,572	CTATE DETIDENACNIT
54310 FIRE PREVENTION & CONTROL	17,102 640,741	540	640,741	STATE RETIREMENT
54410 EMERGENCY MANAGEMENT	681,667	-	681,667	
54490 OTHER EMERGENCY MANAGEMENT	249,383		249,383	
54610 COUNTY CORONER / MED EXAMINER	6,700	_	6,700	
101-54610-00000-54-53400	200,000	150,000	350,000	MEDICAL & DENTAL SERVICES
101-54610-00000-54-53990	18,000	10,000	28,000	OTHER CONTRACTED SERVICES
55110 HEALTH DEPARTMENT	330,917	-	330,917	
55120 RABIES & ANIMAL CONTROL	1,115,923	-	1,115,923	
101-55120-00000-51-51870	17,103	7,000	24,103	OVERTIME
101-55120-00000-51-51910	2,250	1,200	3,450	BOARD & COMMITTEE MEMBERS
101-55120-00000-51-52040	48,373	3,000	51,373	STATE RETIREMENT
101-55120-00000-51-51870-P0012	-	5,250	5,250	OVERTIME
101-55120-00000-51-51890-P0012	64,148	35,500	99,648	OTHER SALARIES & WAGES
101-55120-00000-51-52010-P0012	3,978	2,365	6,343	SOCIAL SECURITY
101-55120-00000-51-52040-P0012	5,774	2,350	-	STATE RETIREMENT
101-55120-00000-51-52060-P0012	106	12		LIFE INSURANCE
101-55120-00000-51-52070-P0012	32,119	(23,400)	8,719	
101-55120-00000-51-52120-P0012	931	555	1,486	MEDICARE
55130 AMBULANCE SERVICE	6,419,811	-	6,419,811	
101-55130-00000-51-51030 101-55130-00000-51-51090	169,303	1,020	-	ASSISTANTS
101-55130-00000-51-51090	226,581 5,803,627	11,300 (20,020)	-	CAPTAINS MEDICAL PERSONNEL
101-55130-00000-53-51310	250,000	(30,920) 18,600	268,600	OVERTIME
101-55130-00000-51-51870	140,000	50,200	190,200	
55190 OTHER LOCAL HLTH SRVCS	1,907,690	50,200	1,907,690	OTTER CHARGES
101-55190-00000-55-51310-G5225	751,430	16,000		MEDICAL PERSONNEL (AMENDMENT TO GRANT)
101-55190-00000-55-51630-G5225	31,971	2,000	33,971	· · · · · · · · · · · · · · · · · · ·
101-55190-00000-55-52070-G5225	537,709	15,902	553,611	
101-55190-00000-55-53070-G5225	7,000	1,100	8,100	COMMUNICATION (AMENDMENT TO GRANT)
101-55190-00000-55-53280-G5225	12,500	1,900	14,400	
55390 APPROPRIATION TO STATE	223,722	-	223,722	
55590 OTHER LOCAL WELFARE SERV	20,825	-	20,825	
55900 OTHER PUBLIC HEALTH & WE	25,000	-	25,000	
56500 LIBRARIES	2,072,484	-	2,072,484	
56700 PARKS & FAIR BOARDS	1,568,762	-	1,568,762	
56900 OTHER SOCIAL, CULTURAL &	9,688	-	9,688	
57100 AGRICULTURAL EXTENSION S	375,705	-	375,705	
57300 FOREST SERVICE	2,000	-	2,000	
57500 SOIL CONSERVATION	40,424	-	40,424	

101-57500-00000-57-52070	-	16,430	16,430	MEDICAL INSURANCE
101-57500-00000-57-53990	1,521	50	1,571	OTHER CONTRACTED SERVICES
57800 STORM WATER MANAGEMENT	680,701	-	680,701	
58110 TOURISM	706,000	-	706,000	
101-58110-00000-58-53090-P0006	236,000	152,000	388,000	CONTRACTS-GOVERNMENT AGENCIES
58120 INDUSTRIAL DEVELOPMENT	1,238,962	-	1,238,962	
58220 AIRPORT	381,812	-	381,812	
58300 VETERAN'S SERVICES	633,954	-	633,954	
58400 OTHER CHARGES	1,206,406	-	1,206,406	
101-58400-00000-58-55100-P0128	1,150,000	50,000	1,200,000	TRUSTEES COMMISSION
58500 CONTRIBUTION TO OTHER AG	471,910	-	471,910	
58600 EMPLOYEE BENEFITS	2,280,053	-	2,280,053	
101-58600-00000-58-51890	1,667,453	(720,136)	947,317	
58900 MISC-CONT RESERVE	125,000	-	125,000	
64000 LITTER & TRASH COLLECTIO	176,404	-	176,404	
99100 OPERATING TRANSFERS	180,000	-	180,000	_
Total General Fund Expenditures	100,775,169	2,901,842	103,213,096	_

Estimated Fund Balance	Beginning		Restated Beginning
Nonspendable	64,669	118,021	182,690
Restricted	3,290,090	504,871	3,794,961
Committed	339,438	41,737	381,175
Assigned	553,040	873,539	1,426,579
Unassigned	19,939,762	9,377,773	29,317,535
Total Estimated Fund Balance	24,186,999		35,102,940

Fund 122

		Re	stated
Estimated Fund Balance	Beginning	Beg	ginning
Restricted	45,879	4,282	50,161
Total Estimated Fund Balance	45,879		50,161

Fund 266

Estimated Net Position	Beginning		Restated Beginning
Unrestricted	974,364	149,057	1,123,421
Total Estimated Net Postion	974,364		1,123,421

Montgomery County Government Schedule 1 Highway Fund Budget

	2019-2020	Proposed	2019-2020	
	Budget	Increase	Amended	
	as of 05/05/2020	(Decrease)	Budget	
	•			
61000 - ADMINISTRATION	431,601	-	431,601	
131-61000-00000-61-51190	50,739	1,450	52,189	ACCOUNTANTS/BOOKKEEPERS
131-61000-00000-61-51870	81,780	(1,750)	80,030	OVERTIME
131-61000-00000-61-52010	20,347	200	20,547	SOCIAL SECURITY
131-61000-00000-61-52120	4,759	100	4,859	MEDICARE
62000 - HIGHWAY & BRIDGE MAINTENACE	5,544,190	-	5,544,190	
131-62000-00000-62-51420	130,420	2,800	133,220	MECHANICS
131-62000-00000-62-51450	177,610	8,700	186,310	EQUIPMENT OPERATORS-LIGHT
131-62000-00000-62-51680	73,965	(11,500)	62,465	TEMPORARY PERSONNEL
63100 - OPERATION & MAINT OF EQUIPMENT	952,904	-	952,904	
101-63100-00000-63-51420	229,981	210	230,191	MECHANICS
101-63100-00000-63-51470	31,273	270	31,543	TRUCK DRIVERS
101-63100-00000-53-51870	9,543	(480)	9,063	OVERTIME
101-63100-00000-63-52010	21,375	100	21,475	SOCIAL SECURITY
101-63100-00000-63-52070	107,371	(150)	107,221	MEDICAL INSURANCE
101-63100-00000-63-52120	5,000	50	5,050	MEDICARE
63600 - TRAFFIC CONTROL	515,978	-	515,978	
65000 - OTHER CHARGES	459,622	-	459,622	
131-65000-00000-65-55100	120,000	35,000		TRUSTEES COMMISSION
66000 - EMPLOYEE BENEFITS	57,980	-	57,980	
68000 - CAPITAL OUTLAY	2,162,630	-	2,162,630	
131-68000-00000-68-57060	2,381,450	2,130,000	251,450	CONSTRUCTION NOT STARTED THIS FISCAL YEAR
131-68000-00000-68-57130	525,000	425,000	100,000	CONSTRUCTION NOT STARTED THIS FISCAL YEAR
99100 - OPERATING TRANSFERS	-	-	-	
TOTAL HIGHWAY FUND EXPENDITURES	14,095,518	2,590,000	11,420,518	•
				•

Increase (Decrease) in Budgeted Fund Balance

(2,590,000)

			Restated
Estimated Fund Balance	Beginning		Beginning
Restricted	4,168,050	2,380,928	6,548,978
Total Estimated Fund Balance	4,168,050	•	6,548,978

Montgomery County Government Schedule 1 Debt Service Fund Budget

	Proposed	2019-2020
Budget	Increase	Amended
as of 05/14/2020	(Decrease)	Budget
-		-
-		-
-		-
12,677,650		12,677,650
18,689,919		18,689,919
4,656,170	157,707	4,813,877
6,539,508	23,562	6,563,070
353,500		353,500
678,000		678,000
-	_	-
43,594,747	181,269	43,776,016
	(181,269)	
	, ,	
		Restated
	2	Company

Estimated Fund Balance Restricted Total Estimated Fund Balance

		Restated
Beginning		Beginning
29,852,960	3,028,179	32,881,139
29,852,960		32,881,139

Montgomery County Government Schedule 1 Capital Project Fund Budget

	2019-2020	Proposed	2019-2020	Ī
	Proposed Budget	Increase	Amended	
	as of 3/10/2020	(Decrease)	Budget	
82310 - OTHER DEBT SERVICE COUNTY GOVERNMENT	-		-	
91110 - GENERAL ADMINISTRATION PROJECTS	109,929,392		109,929,392	
91120 - ADMINISTRATION OF JUSTICE PROJECTS	83,823		83,823	
91130 - PUBLIC SAFETY PROJECTS	8,148,751		8,148,751	
91140 - PUBLIC HEALTH AND WELFARE PROJECTS	3,492,173		3,492,173	
91150 - SOCIAL, CULTURAL, AND RECREATION PROJECTS	11,333,542		11,333,542	
91190 - OTHER GENERAL GOVERNMENT PROJECTS	743,527		743,527	
91200 - HIGHWAY AND STREET CAPITAL PROJECTS	3,462,027		3,462,027	
91300 - EDUCATION CAPITAL PROJECTS	4,409,352		4,409,352	
99100 - TRANSFERS TO OTHER FUNDS	150,000		150,000	
TRUSTEE COMMISSION	80,000	300,000	380,000	TRUSTEE'S COMMISSION
TOTAL CAPITAL PROJECT FUND EXPENDITURES	141,832,587	300,000	142,132,587	-

Increase (Decrease) in Budgeted Fund Balance

300,000

			Restated
Estimated Fund Balance	Beginning		Beginning
Restricted	3,907,071	14,435,923	18,342,994
Total Estimated Fund Balance	3,907,071		18,342,994

MEMORANDUM

To: Jeff Taylor, Director of Accounts and Budgets – Montgomery County

From: Theresa Harrington, CVB Executive Director

Subject: Amendment of the CVB's FY20 Operating Budget

Actual FY20 operating expenses of the Tourist Commission (dba Convention and Visitors Bureau) are expected to deviate from the budget that was adopted by the Tourist Commission and presented to the Budget Committee in April of 2019. Most of the differences are related to the Boards effort to report EDC Shared Costs separately on its financial reports. The Board is expected to amendment to its operating budget at its May 20, 2020 Board meeting to reflect the following budget-neutral reallocations of its operating budget:

Budget Line Item	Amendment		
Revenue			
Merchandise Sales Income	\$	1,000.00	
Total Revenues		\$ 1,000.00	
Expense			
Accounting Services	\$	(2,337.50)	
Advertising Expense	\$	(166.67)	
Audit Services	\$ \$ \$	(3,550.00)	
Computer Software	\$	(2,016.58)	
Conferences/Training/Trade Shows	\$	(2,073.33)	
Data Proc. & Office Equipment	\$	(131.67)	
Dues & Memberships	\$	(3,191.04)	
EDC Shared Cost	\$	286,771.33	
Entertainment - General/Prospect	\$	(1,236.67)	
Janitorial Services	\$	(3,580.00)	
Lease Payments Expense	\$	(3,245.12)	
Liability Insurances	\$ \$ \$ \$	(2,641.75)	
Office Supplies	\$	(723.33)	
Periodicals & Subscriptions	\$	(89.92)	
Postal Expenses	\$	(230.00)	
Printing & Stationary & Forms	\$	(1,066.67)	
Public Relations	\$	(553.33)	
Recruitment/Special Events	\$	(2,100.00)	
Rentals	\$	(28,427.33)	
Repair and Maintenance Expenses	\$	(8,426.08)	
Salaries/Benefits/Taxes	\$	(215,078.88)	
Supplies	\$	(683.33)	
Telephone/Communications	\$	(2,405.59)	
Travel Expenses	\$	(2,816.54)	
Visitors Center Expenses	\$	1,000.00	
Total Expense		\$ 1,000.00	
Total Amendments		\$ (0.00)	

Please amend the Tourist Commission's FY20 operating budget to reflect these changes.

RESOLUTION TO LEVY A TAX RATE IN MONTGOMERY COUNTY, TENNESSEE, FOR THE FISCAL YEAR BEGINNING JULY 1, 2020

Be it resolved, by the Board of County Commissioners of Montgomery County, Tennessee, assembled in regular session on this day June 8th, 2020 that:

Section 1. The combined property tax for Montgomery County, Tennessee, for the fiscal year beginning July 1, 2020 shall be at \$2.99 for each \$100 of taxable property within the County, which is to provide revenue for each of the following funds and otherwise conform to the following levies:

	Actual 18-19	Actual 19-20	Actual 20-21
FUNDS	RATE	RATE	RATE
County General	\$1.1380	\$1.0414	\$1.240
General Roads	.1101	.1100	.110
General Purpose Schools	.7592	.6300	.630
Debt Service	.9455	.8400	.840
General Purpose Capital Projects	.0624	.3136	.115
School Transportation _	.0548	.0550	.055
TOTAL TAX RATE	\$3.07	\$2.99	\$2.99

Section 2. Total taxes due shall be rounded to the nearest \$1.00 for each tax bill. Amounts from \$0.50 to \$0.99 will be rounded up, pursuant to TCA 67-5-102.

Section 3. All resolutions of the Board of County Commissioners of Montgomery County, Tennessee, which are in conflict with this resolution, are hereby repealed.

Section 4. This resolution shall take effect from and after its passage, the public welfare requiring it. This resolution shall be spread upon the minutes of the Board of County Commissioners.

Duly passed and approved this 8th day of June, 2020.

County Clerk

	Sponsor 1 1 was
	Commissioner
	Approved
ttested	County Mayor

RESOLUTION MAKING APPROPRIATIONS FOR THE VARIOUS FUNDS, DEPARTMENTS, INSTITUTIONS, OFFICES, AND AGENCIES OF MONTGOMERY COUNTY, TENNESSEE, FOR THE FISCAL YEAR BEGINNING JULY 1, 2020 AND ENDING JUNE 30, 2021 (FY21) AND APPROVING THE FUNDING OF NON-PROFIT CHARITABLE ORGANIZATIONS IN ACCORDANCE WITH TCA §5-9-109

SECTION I. BE IT RESOLVED by the Board of County Commissioners of Montgomery County, Tennessee, assembled in regular session on the 8thth day of June, 2020 that the amounts hereafter set out are hereby appropriated for the purpose of meeting the expenses of the various funds, departments, institutions, offices, and agencies of Montgomery County, Tennessee, for capital outlay, and for meeting the payment of principal and interest on the County's debt maturing during the fiscal year beginning July 1, 2020 and ending June 30, 2021 according to Schedule 1 of this resolution. The budget for the School Federal Projects Fund shall be the budget approved for the separate projects within the fund by the Tennessee Department of Education.

SECTION 2. BE IT FURTHER RESOLVED, that the appropriations herein made and expenditures authorized are predicated upon estimated fund balances as of July 1, 2020 and revenues expected to be realized during the fiscal year 2020-2021, schedules of which accompany this resolution and are made a part hereof by reference. If at any time during the fiscal year, it should appear that the availability of any fund will be less than the original estimate, it shall be the duty of the County Mayor, Director of Accounts and Budgets, and the Budget Committee to impound appropriations as required by Section 5-12-110(c) of Tennessee Code Annotated.

SECTION 3. BE IT FURTHER RESOLVED, that expenditures shall not be made from appropriations made by this resolution which cover capital outlays to be funded from the proceeds of borrowed money until this Board of County Commissioners has duly adopted and appropriated resolution authorizing the issuance of appropriate bonds or notes pursuant to applicable provisions of Tennessee Code Annotated.

SECTION 4. BE IT FURTHER RESOLVED, that there are also hereby appropriated certain commissions and fees for collecting taxes and licenses and for administering other funds which the County Trustee, County Clerk, Sheriff, Register of Deeds, Circuit Court Clerk, and the Clerk and Master and their officially authorized deputies and assistants may severally be entitled to receive under state laws heretofore or hereinafter enacted. Expenditures out of commissions and/or fees collected by the County Trustee, County Clerk, Sheriff, Register of Deeds, Circuit Clerk, Clerk and Master, may be made only as now expressly authorized by existing law or by valid order of any court having power to make such authorizations. Any such commissions and/or fees collected shall be paid over to the County Trustee for credit to the County General Fund as provided by law.

SECTION 5. BE IT FURTHER RESOLVED, that if the need shall arise,

- 1. The Transfer of expenditures levels within a categorical appropriation, as hereinabove reflected for the General Purpose School Fund, may be made by majority vote of the Board of Education meeting in regular or called sessions, but transfers between said categorical appropriations may be authorized only by the Board of County Commissioners. In all cases, the aforesaid authorizations shall be reduced to writing.
- 2. The Budget Committee may, with the consent of any officials, head of any department or division which may be affected, transfer any amount from any item of appropriation to any other item of appropriation within such department, division, or major functional activity. Be it further provided that such transfer shall be authorized in writing and signed by the County Mayor, the Budget Committee and the departmental or divisional head concerned. In all cases, the aforesaid authorizations shall be reduced to writing and one copy of any such authorization shall be filed with the County Clerk, one copy with the Chairman of the Budget Committee, one copy with the Director of Accounts and Budgets, and one with each departmental or divisional head concerned. Said authorizations shall clearly state the reasons for the transfers.

SECTION 6. BE IT FURTHER RESOLVED, that any appropriation made by this resolution which covers the same purpose for which a specific appropriation is made by statute is made in lieu of, but not in addition to, said statutory appropriation. The salary, wages, or remuneration of each officer, employee or agent of the County, shall not be in excess of the amounts authorized by existing law or as set forth in the estimate of expenditures which accompanies this resolution. But provisions for such salaries, wages, or other remuneration hereby authorized, shall in no case be constructed to permitting expenditures for any department, agency, or division of the County in excess of that appropriation herein made for such department, division, or agency, and such appropriation shall constitute the limit for the expenditures and encumbrances of any department, division and agency during the fiscal year ending on June 30, 2021. The aggregate encumbrances and expenditures with respect to any item of appropriation shall in no instance be more than the amount herein appropriated for such item.

SECTION 7. BE IT FURTHER RESOLVED, that any resolution which may hereafter be presented to the Board of County Commissioners providing for appropriations in addition to those made by this Budget Appropriation Resolution shall specifically provide sufficient revenue or other funds, actually to be provided during the fiscal year in which the expenditure is to be made, to meet such additional appropriation. Said appropriating resolution shall be submitted to and approved by the State Director of Local Finance after its adoption as provided by Section 9-11-101 to 9-11-119, inclusive, of the Tennessee Code Annotated.

SECTION 8. BE IT FURTHER RESOLVED, that if the need shall arise, the County Mayor and Director of Accounts & Budgets are hereby authorized to borrow money on tax anticipation and/or revenue anticipation notes, provided such notes are first approved by the State Director of Local Finance, to pay for the expenses herein authorized until the taxes and other revenues for the fiscal year 2020-2021 have been collected, not exceeding 60% of the appropriations of each individual fund. The proceeds of loans for each individual fund shall be used only to pay the expenses and other requirements of the fund for which the loan is made and the loan shall be paid out of revenue of the fund for which money is borrowed. The notes evidencing the loans authorized under this section shall be issued under the authority of Title 9-Chapter 21, Tennessee Code Annotated. Said notes shall be signed by the County Mayor and countersigned by the County Clerk and shall mature and be paid in full without renewal no later than June 30, 2021.

SECTION 9. BE IT FURTHER RESOLVED, that the delinquent County property taxes for tax year 2020 and prior years and interest and penalty thereon collected during the year ending June 30, 2021 shall be apportioned to the various County funds according to the subdivision of the tax levy for fiscal year 2021. The Clerk & Master of Chancery Court and the County Trustee are hereby authorized and directed to make such apportionment accordingly.

SECTION 10. BE IT FURTHER RESOLVED, that all unencumbered balances of appropriations remaining on June 30, 2021 shall lapse, and be of no further force and effect. However, the unencumbered and unexpended balances of previously-appropriated capital projects funds will remain in force and effect without reappropriation until closed.

SECTION 11. BE IT FURTHER RESOLVED, that the Montgomery County Budget Committee is hereby authorized and instructed to provide for the investment of any idle funds in the County General Fund, General Road Fund, General Purpose School Fund, Debt Service Fund, Capital Projects Funds, Bi-County Landfill, 19th Judicial District Drug Task Force and Unemployment Compensation Tax Fund, the specific type of investment to be made with a view to safety of principal, demand for liquidity, and the best return on such investment, and otherwise in the best judgment by the County Trustee to the County General Fund, the Unemployment Compensation Tax Fund, Bi-County Landfill, 19th Judicial District Drug Task Force, or Capital Projects Fund as may be appropriate, all pursuant to authority vested by law, including but not limited to Sections 5-8-301 to 5-8-302, Tennessee Code Annotated.

SECTION 12. BE IT FURTHER RESOLVED, that any resolution or part of a resolution, which has heretofore been passed by the Board of County Commissioners is in conflict with any provision in this resolution be and the same is hereby repealed.

SECTION 13. BE IT FURTHER RESOLVED, that the following special provisions apply to this budget:

- 1. That the property taxes levied in support of the Capital Projects Funds shall be used only to provide funding for projects and expenditures specifically approved by the County Commission, either in this resolution, the corresponding budget book, or by future resolution of the County Commission; and that any property tax levied that is not spent for such purposes will revert to the fund balance of that capital projects fund.
- 2. In the event that revenues are not collected to support the General Fund expenditures for the 2020-2021 budget, any amount up to \$2,000,000.00 may be transferred from the debt service fund.

SECTION 14. BE IT FURTHER RESOLVED, that if the fiscal year 2020-2021 budget of Montgomery County, Tennessee is not approved by the July 2020 term of the Board of County Commissioners:

- 1. Amounts set out in the FY 2019-2020 Appropriation Resolution are continued, and its provisions will be in force, until a new FY 2020-2021 Appropriation Resolution is adopted.
- 2. The property tax rate as adopted for FY 2019-2020 shall remain in effect for FY 2020-2021 until a new property tax rate is adopted.
- 3. The County Mayor and County Clerk are hereby authorized to borrow money on tax anticipation notes, not exceeding 60% of the appropriations of each individual fund of the continuing budget, to pay for the expenses herein authorized until the taxes and other revenues for fiscal year 2020-2021 have been collected. Such notes shall first be approved by the State Director of Local Finance. The notes evidencing the loans authorized under this section shall be issued under the authority of Title 9, Chapter 21, *Tennessee Code Annotated*. All of said notes shall mature and be paid in full without renewal not later than June 30, 2021.

SECTION 15. BE IT FURTHER RESOLVED, that the County Government complies with Titles VI, VII, and IX of the Civil Rights Act of 1964, Section 504 of the Rehabilitation Act of 1975, the Americans with Disabilities Act, and the Age Discrimination Act of 1975. No person shall be excluded from participation in, be denied benefits of, or be otherwise subjected to discrimination in the execution of this budget or in the employment practices of the County on the grounds of disability, age, race, color, religion, sex, national origin, or any other classification protected by Federal, Tennessee State constitutional, or statutory law.

SECTION 16. BE IT FURTHER RESOLVED, that the Montgomery County Board of Commissioners, recognizing that the various non-profit charitable organizations located in Montgomery County have great need of funds to carry on their non-profit charitable work, hereby makes appropriations to non-profit charitable organizations as listed in **Schedule 2** of this resolution, in accordance with Section 5-9-109, inclusive, Tennessee Code Annotated, and that all appropriations enumerated in Schedule 2 are made subject to the following conditions:

- 1. That the non-profit charitable organizations to which funds are appropriated shall file with the County Clerk and the disbursing officials a copy of an annual report of its business affairs and transactions and the proposed use of the County's funds in accordance with rules promulgated by the Comptroller of the Treasury, Chapter 0380-2-7. Such annual report shall be prepared and certified by the chief financial officer of such nonprofit organization in accordance with Section 5-9-109(c), Tennessee Code Annotated.
- 2. That said funds must only be used by the named non-profit charitable organization in furtherance of their non-profit charitable purpose benefiting the general welfare of the residents of the County.
- 3. That it is the expressed interest of the Board of County Commissioners in providing these funds to the above named non-profit charitable organizations to be fully in compliance with Chapter 0380-2-7 of the Rules of the Comptroller of the Treasury, and Section 5-9-109, inclusive, Tennessee Code Annotated and any and all other laws which may apply to county appropriations to non-profit organizations, and so this appropriation is made subject to compliance with any and all of these laws and regulations.

SECTION 17. BE IT FURTHER RESOLVED, that this resolution shall take effect from and after its passage and its provisions shall be in force from and after July 1, 2020. This resolution shall be spread upon the minutes of the Montgomery County Board of Commissioners.

Duly passed and approved the 8^{th} day of June, 2020.

	Sponsor Dung
	Commissioner
	Approved
AttestedCounty Clerk	County Mayor

BUDGET RESOLUTION FOR THE FISCAL YEAR BEGINNING JULY 1, 2020 AND ENDING JUNE 30, 2021 (FY21)

Schedule 1 - Appropriations

Account	Major Category Description		Appropriation
General Fund			
General Administration			
101-51100	County Commission	\$	371,862.00
101-51210	Board Of Equalization	\$	8,344.00
101-51220	Beer Board	\$	5,020.00
101-51240	Other Boards & Committees	\$	5,168.00
101-51300	County Mayor (Executive)	\$	560,928.00
101-51310	Human Resources	\$	650,701.00
101-51400	County Attorney	\$	250,000.00
101-51500	Election Commission	\$	884,245.00
101-51600	Register Of Deeds	\$	638,241.00
101-51720	Planning	\$	436,949.00
101-51730	Building and Projects	\$	492,060.00
101-51750	Codes Compliance	\$	990,385.00
101-51760	Geographical Info Sys	\$	290,215.00
101-51800-P0029	County Buildings - Public Safety Complex	\$	363,106.00
101-51800-P0030	County Buildings - Public Safety Training Complex	\$	68,960.00
101-51810	Courts Complex/County Buildings	\$	2,953,283.00
101-51900-P0004	Public Information	\$	206,540.00
101-51900-P0015	Downtown Commons	\$	219,518.00
101-51900-P0039	Other General Admin - Litigation	\$	25,000.00
101-51900-P0041	Other General Admin - County Historian	\$	3,000.00
101-51900-P0178	Other General Admin - E-911 Communication Dist	\$	780,711.00
101-51910	Preservation Of Records	\$	357,407.00
	Total General Administration	_	10,561,643.00
Finance		Ψ	10,501,015.00
101-52100	Accounts & Budgets	\$	788,097.00
101-52200	Purchasing	\$	321,977.00
101-52300	Property Assessor's Office	\$	1,636,725.00
101-52400	County Trustee's Office	\$	794,311.00
101-52500	County Clerk's Office	\$	2,932,992.00
101-52600	Information Technology	\$	2,764,457.00
101-52600-P0016	IT-Other Department Capital Outlay	\$	4,347.00
101-52900-P0038	Other Finance - Back Tax Attorney	\$	61,300.00
	Total Finance		9,304,206.00
Administration of Justice			
101-53100	Circuit Court	\$	3,843,332.00
101-53100-P0027	Circuit Court Judge	\$	2,175.00
101-53100-P0219	Circuit Court Jury	\$	102,322.00
101-53300	General Sessions	\$	673,598.00
101-53330-G7010	Drug Court	\$	70,000.00
101-53400	Chancery Court	\$	750,426.00
101-53500	Juvenile Court	\$	1,384,690.00
101-53600	District Attorney General	\$	59,750.00
101-53600-P0057	Victim's Assessment	\$	28,500.00
101-53610	Public Defender	\$	7,313.00
101-53700	Judicial Commissioners	\$	276,671.00
101-53800	Veterans Treatment Court	\$	210,543.00
101-53800-G7200	Veterans Treatment Court Grant	\$	130,000.00
101-53900-P0154	Other Admin Of Justice - Court Safety Program	\$	101,374.00
101-53900-G5233	Day Treatment Grant	\$	422,082.00
101-53910	Adult Probation Services	\$	1,166,536.00
	Total Administration of Justice	\$	9,229,312.00
Public Safety			
Public Safety		1000	To A CONTROL OF THE

Schedule 1 - Appropriations

Account	Major Category Description		Appropriation
101-54110	Sheriff's Department	\$	13,423,745.00
101-54110-05028	Sheriff's Department - Salary Supplement	\$	70,404.00
101-54120-00076	Special Patrols - SRO	\$	3,420,081.00
101-54120-05153	Special Patrols - Litter Enforcement	\$	95,631.00
101-54150-P0013	DTF - Justice	\$	115,900.00
101-54150-P0014	DTF - Treasury	\$	-
101-54160	Sexual Offender Registry	\$	14,000.00
101-54210	Jail	\$	16,212,996.00
101-54220	Workhouse	\$	2,034,502.00
101-54230-G5156	Community Corrections	\$	587,605.00
101-54240-05253	Juvenile Services - Child Advocacy Center	\$	230,268.00
101-54240-G5234	At-Risk Grant	\$	70,929.00
101-54310	Fire Prevention & Control	\$	560,786.00
101-54410	Civil Defense - EMA	\$	631,840.00
101-54490-G1850	2018 Homeland Security Grant	\$	
101-54610	Coroner / Med Examiner	\$	368,000.00
	Total Public Safety	\$	37,836,687.00
Public Health and Welfare		7740	
101-55110	Local Health Center	\$	268,468.00
101-55120	Rabies & Animal Control	\$	1,177,540.00
101-55120-P0012	Animal Control - Fort Campbell	\$	219,445.00
101-55130	Ambulance Service	\$	13,779,902.00
101-55190-G5225	Other Local Health Services - WIC Program	\$	3,285,202.00
101-55390-P0035	Appropriation To State - Health Department	\$	33,912.00
101-55390-P0046	Appropriation To State - TN Rehabilitation Center	\$	187,980.00
101-55590-P0033	Other Local Welfare Svcs - Pauper Burials	\$	20,825.00
101-55900	Other Local Welfare Svcs - Mental Examinations	\$	25,000.00
Social, Cultural, & Recreations	Total Public Health and Welfare	\$	18,998,274.00
101-56500	Libraries	•	2,109,555.00
101-56700	Parks & Fair Boards	\$ \$	
101-56900-P0172	Other Socl, Cultural & Rec - Veterans Commission	\$	1,739,121.00 9,688.00
101-30900-F0172	Total Social, Cultural, & Recreational Services	5077	3,858,364.00
Agriculture & Natural Resource		Ψ	3,636,304.00
101-57100	Agricultural Extension	\$	449,988.00
101-57300	Forest Service	\$	2,000.00
101-57500	Soil Conservation	\$	59,963.00
101-57800	Storm Water Management	\$	-
	Total Agriculture & Natural Resources	\$	511,951.00
Other General Government			
101-58110-P0006	Tourism - City of Clarksville	\$	236,000.00
101-58110-P0054	Tourism - Tourist Commission	\$	706,000.00
101-58120	Industrial Development	\$	1,236,459.00
101-58220	Airport	\$	403,000.00
101-58300	Veterans Services	\$	547,807.00
101-58400	Other Charges	\$	801,966.00
101-58400-P0128	Other Charges - Trustees Commission	\$	1,150,000.00
101-58500	Contributions To Other Agencies	\$	216,500.00
101-58600	Employee Benefits	\$	612,600.00
101-58900	Miscellaneous - Contingency Reserve	\$	15,000.00
101-64000	Litter & Trash Collection	\$	154,452.00
101-99100	Transfers to Other Funds	\$	
	Total Other General Government	\$	6,079,784.00

Schedule 1 - Appropriations

Account	Major Category Description		Appropriation
	Fund Total	\$	96,380,221.00
Drug Control Fund		-	
122-54110	Sheriff's Department	\$	24,470.00
	Fund Total	\$	24,470.00
General Roads Fund			
131-61000	Administration	\$	520,770.00
131-62000	Highway & Bridge Maint	\$	6,114,752.00
131-63100	Equipment Op & Maint	\$	1,370,151.00
131-63600	Traffic Control	\$	462,818.00
131-65000	Other Charges	\$	580,429.00
131-66000	Employee Benefits	\$	57,980.00
131-68000	Capital Outlay	\$	3,981,500.00
131-99100	Transfers to Other Funds	\$	-
	Fund Total	\$	13,088,400.00
CMCSS General Purpose School	ls Fund	-	the same of the sa
141-71100	Regular Instruction	\$	146,699,918.00
141-71150	Alternative School	\$	1,249,218.00
141-71200	Special Education	\$	37,086,168.00
141-71300	Vocational Education	\$	6,571,928.00
141-72110	Student Services	\$	931,075.00
141-72120	Health Services	\$	2,113,857.00
141-72130	Other Student Support	\$	11,711,504.00
141-72210	Regular Instruction	\$	16,719,815.00
141-72215	Alternative School Support	\$	28,487.00
141-72220	Special Education Support	\$	3,137,537.00
141-72230	Vocational Education Support	\$	154,418.00
141-72250	Technology-Administration	\$	3,223,920.00
141-72250	Technology-Classroom Instruction	\$	8,407,178.00
141-72260	Adult Education Support	\$	309,734.00
141-72310	Board of Education	\$	4,235,714.00
141-72320	Printing and Communications	\$	995,005.00
141-72320	Director of Schools	\$	849,414.00
141-72410	Office of the Principal	\$	20,801,742.00
141-72510	Business Affairs	\$	2,484,363.00
141-72510	Textbook Processing & Distribution	\$	268,228.00
141-72520	Human Resources	\$	3,021,953.00
141-72610	Operation of Plant	\$	18,262,993.00
141-72620	Maintenance of Plant	\$	7,036,703.00
141-73400	Early Childhood Education	\$	2,430,561.00
141-82130	Technology Debt Service	\$	6,885,273.00
141-82230	Education Debt Service	\$	348,251.00
141-99100	Interfund Transfers	\$	508,812.00
	Fund Total	\$	306,473,769.00
CMCSS Federal Projects Fund		-	
•	See Provisions of Section 1 of the Resolution		
CMCSS Child Nutrition Fund			
143-73100	Child Nutrition	\$	20,195,438.00
	Fund Total	\$	20,195,438.00
CMCSS Extended Schools Progr		-	
146-71100	Regular Instruction	\$	155,244.00
146-72310	Board of Education	\$	600.00
146-72410	Office of the Principal	\$	29,571.00
	Fund Total	\$	185,415.00
	i una rotai	D.	105,415.00

Schedule 1 - Appropriations

Account	Major Category Description		Appropriation
Debt Service Fund			
151-82110	Principal-Genl Govt	\$	10,387,488.00
151-82130	Prinicipal-Education	\$	22,667,859.00
151-82210	Interest-General Govt	\$	4,320,929.00
151-82230	Interest-Education	\$	5,839,246.00
151-82310	Other Debt ServCounty Govt	\$	353,500.00
151-82330	Other Debt ServEducation	\$	678,000.00
	Fund Total	\$	44,247,022.00
Capital Projects Fund			
171-00000	Trustee's Commission	\$	80,000.00
171-91110	General Administration Projects	\$	1,764,532.00
171-91120	Admin of Justice Projects	\$	
171-91130	Public Safety Projects	\$	1,045,000.00
171-91140	Public Health & Welfare Projects	\$	502,900.00
171-91150	Social, Cultural, & Recreation Projects	\$	-
171-91190	Other General Govt Projects	\$	-
171-91300	Education Capital Projects	\$	
	Fund Total	\$	3,392,432.00
CMCSS Transportation Fund			
144-72310	Trustee's Commission	\$	46,667.00
144-72710	Student Transportation	\$	16,824,215.00
	Fund Total	\$	16,870,882.00
Risk Management (OJI) Fund		-	
266-51920	Risk Management	\$	532,049.00
	Fund Total	\$	532,049.00
CMCSS Capital Projects			
177-91300	Various Capital Projects	\$	2,650,000.00
	Fund Total	\$	2,650,000.00

⁻ end of Schedule 1 -

Schedule 2 - Appropriated Contributions to Non-Profit Organizations per TCA §5-9-109

Account	Organization	Purpose	Appropriation
58500	United Way	United Way works to advance the common good by focusing on the building blocks of a quality life – education, health and financial stability. Utilizing its expertise and well established framework for identifying the community's most pressing needs; United Way raises and directs resources to programs that address these needs. Through the collective impact of partnerships with all sectors of society – individuals, businesses, nonprofits and governments – United Way can most effectively create positive long term change, improve lives and build stronger communities.	\$0.00

- end of Schedule 2 -



LIST OF DEPARTMENT HEADS CURRENT SALARIES AND PROPOSED INCREASES PER RESOLUTION 13-1-1

Position	Department	2020 Salary	Increase	2021 Salary	Justification
Chief of Staff	County Mayor	109,954.00	-	109,954.00	
HR Director	Human Resources	102,786.00	-	102,786.00	
Administrator of Election Commission	Election Commission	98,959.00		98,959.00	
County Engineer	County Buildings	102,786.00	-	102,786.00	
Building Commissioner	Building and Codes	102,533.00		102,533.00	
Director of Facility Maintenance	Facilities Maintenance	83,405.00	-	83,405.00	
Public Information Officer	Public Information Office	72,230.00		72,230.00	
Archivist	Archives	67,473.00	-	67,473.00	
Accounts & Budgets Director	Accounts and Budgets	109,954.00	-	109,954.00	
Purchasing Agent	Purchasing	90,415.00	÷	90,415.00	
IT Director	Information Technology	109,954.00	-	109,954.00	
Clerk & Master	Chancery Court	109,954.00	-	109,954.00	
Lead Judicial Commissioner	Judicial Commissioners	62,382.00	2,884.00	65,266.00	Increase based on reclasss approved by Budget Committee
Veteran's Treatment Court Supervisor	Veteran's Treatment Court	55,458.00	-	55,458.00	
Administrator Courts Safety	Court Safety	69,930.00	-	69,930.00	
Adult Probation Director	Adult Probation	84,194.00	-	84,194.00	
Child Advocate	Child Advocacy	64,878.00	-	64,878.00	
EMA Director	EMA	83,405.00	-	83,405.00	
Director of Animal Control	Animal Control	69,704.00	5,907.00	75,611.00	Increase based on reclasss approved by Budget Committee
Director of Emergency Services	EMS	120,359.00		120,359.00	
EMS Director	EMS	90,415.00	-	90,415.00	
Parks & Rec Director	Parks and Recreation	72,230.00	5,526.00	77,756.00	Increase based on reclasss approved by Budget Committee
Veteran's Service Director	Veteran's Services	74,756.00	_	74,756.00	
Safety & Risk Manager	Risk Management	67,970.00	-	67,970.00	
Court Administrator	Juvenile Court	75,611.00	1in	75,611.00	
Program Manager	Community Corrections	73,008.00	11,186.00	84,194.00	Increase based on reclass approved by Budget Committee

RESOLUTION REQUESTING A STUDY BY THE CLARKSVILLE MONTGOMERY COUNTY REGIONAL PLANNING COMMISSION TO RECOMMEND MODIFICATION OF M2 ZONING FOR A PROPOSED MONTGOMERY COUNTY ZONING RESOLUTION FOR PURPOSES FOR "USE PERMIT ON REVIEW" FOR OUTDOOR SUPPRESSED AND UNSUPPRESSED QUALITY ASSURANCE TESTING APPLICATIONS IN THE M2 ZONE

WHEREAS, the Montgomery County Zoning Resolution was created for the purposes established by law for the orderly growth development and use of land in Montgomery County; and

WHEREAS, within said zoning resolutions there are restrictions within tracts, parcels, and plats of land; and

WHEREAS, the Clarksville-Montgomery County Industrial Development Board has raised the question of the necessity of a revision of zoning regulation to allow for specific firearms testing activities; and

WHEREAS, to provide for careful consideration and the orderly and uniform revision of Montgomery County zoning laws, and evaluation is necessary to take into account the competing interest, factors, public safety, health and welfare as per planning guidelines.

NOW, THEREFORE BE IT RESOLVED by the Montgomery County Board of Commissioners assembled in regular session on the 8th day of June 2020 this legislative body requested the Clarksville-Montgomery County Regional Planning Commission study and prepare modification of the existing zoning regulations found in the Montgomery County Zoning Resolution to provide for quality assurance testing applications in regards to suppressed / unsuppressed activities in the M2 zone and make recommendations to the Montgomery County Commission for amendments to existing resolutions or otherwise.

Duly passed an approved this 8th day of June 2020.

	T A	
Commissioner	111	
Approved		
	County Mayor	

Attested:		
	County Clerk	

RESOLUTION TO ACCEPT AND APPROPRIATE FUNDS FROM THE DEPARTMENT OF JUSTICE, OFFICE OF JUSTICE PROGRAMS, BUREAU OF JUSTICE ASSISTANCE FISCAL YEAR 2020 CORONAVIRUS EMERGENCY SUPPLEMENTAL FUNDING PROGRAM AND THE UNAPPORPRIATED FUND BALANCE

WHEREAS, the Montgomery County Sheriff's Office has faced special challenges in preventing the spread of COVID-19 while carrying out responsibilities of receiving and safely keeping inmates, interacting with the general public in the Courts Center, providing required services inside the Sheriff's Office Public Safety Complex, and responding to the public's demand for service; and

WHEREAS, the United States Congress recognized these challenges and has made appropriations of grant funds to eligible state and local governments as part of the Coronavirus Emergency Supplemental Funding program; and

WHEREAS, it has been determined that screening arrestees, employees, and members of the general public entering the Jail, Sheriff's Office, and Court buildings is necessary to protect against the spread of COVID-19; and

WHEREAS, technology exists to allow placement of monitoring devices in certain strategic locations to alert staff of excessive temperatures to be a valuable use of public funds.

NOW, THEREFORE, BE IT RESOLVED by the Montgomery County Board of Commissioners assembled in Regular Session on the 8th day of June, 2020, that Montgomery County accepts funds from the Department of Justice, Office of Justice Programs, Bureau of Justice Assistance in the amount of \$58,008 as part of the Coronavirus Emergency Supplemental Funding program allocated to Montgomery County, Tennessee.

BE IT FURTHER RESOLVED that additional funds be appropriated from the general fund balance in the amount of \$30,500 and that the Director of Accounts and Budgets establish the appropriate revenues and expenditure accounts as follows:

OTHER DIRECT FEDERAL REVENUE	101-54110-00000-54-47990-G2010	\$ <58,008.00>
OTHER CONTRACTED SERVICES	101-54110-00000-54-53990-G2010	\$ 2,900.40
OTHER EQUIPMENT	101-54110-00000-54-57990-G2020	\$ 55,107.60
OTHER EQUIPMENT	101-54110-00000-54-57990	\$ 30,500.00

Duly passed the 8th day of June 2020.

		Sponsor Shirff John 5 From
	Co	mmissioner De Carel
		Approved
		County Mayor
Attested		
Cou	nty Clerk	

In accordance with the Governor's Executive Order No. 16 regarding limiting gatherings to prevent the further spread of COVID-19, and allowing public meetings to be conducted by electronic means, the meeting was conducted with Commissioners participating electronically.

COUNTY COMMISSION MINUTES FOR

MAY 11, 2020

SUBMITTED FOR APPROVAL JUNE 8, 2020

BE IT REMEMBERED that the Board of Commissioners of Montgomery County, Tennessee, met in regular session, via an electronic meeting, on Monday, May 11, 2020, at 6:00 P.M. Present and presiding, the Hon. Jim Durrett, County Mayor (Chairman). Also present, Kyle Johnson, Chief of Staff, Kellie Jackson, County Clerk, John Fuson, Sheriff, Tim Harvey, County Attorney, Jeff Taylor, Director of Accounts and Budgets, and the following Commissioners:

Jerry Allbert	David Harper	Chris Rasnic
Joshua Beal	Arnold Hodges	Rickey Ray
Loretta J. Bryant	Garland Johnson	Larry Rocconi
Brandon Butts	Jason D. Knight	Joe Smith
Carmelle Chandler	Rashidah A. Leverett	Tangi C. Smith
Joe L. Creek	James R. Lewis	Walker R. Woodruff
John M. Gannon	Lisa L. Prichard	

PRESENT: 20

ABSENT: Charles Keene (1)

When and where the following proceedings were had and entered of record, to-wit:

The following Resolutions were Adopted:

- **CZ-4-2020** Resolution of the Montgomery County Board of Commissioners Amending the Zone Classification of the Property of Rick Reda
- **CZ-6-2020** Resolution of the Montgomery County Board of Commissioners Amending the Zone Classification of the Property of Roger D. Perry, Jr.

Commissioner Keene joined the meeting prior to voting on CZ-7-2020 at 6:09 p.m. The Minutes shall reflect 21 Commissioners present.

CZ-7-2020 Resolution of the Montgomery County Board of Commissioners Amending the Zone Classification of the Property of Kurtis Harshaw

Resolution CZ-5-2020 was withdrawn from the Agenda.

The following Resolution was Adopted as part of the Consent Agenda:

20-5-1 Resolution to Request Unclaimed Balance of Accounts Remitted to State Treasurer Under Unclaimed Property Act

The following three (3) items were Approved as part of the Consent Agenda:

- 1. April 13, 2020 Commission Minutes
- 2. County Clerk's Report
- 3. County Mayor Appointments

The following Resolutions were Adopted:

20-5-2 Resolution to Allow the Industrial Development Board of the County of Montgomery to Continue to Include Within its Annual Budget Previous Approved Funds for the Purchase of Land and Now Redirect Such Funds to the Proposed Business Park on Dunlop Lane

A Motion to Suspend the Rules was Approved unanimously prior to voting on Resolutions 20-5-3 and 20-5-4.

20-5-3 Resolution Amending the Budget of the Montgomery County Clerk's Office for the Purpose of Adding Glass Partitions to the Clerk's Office

New Business

20-5-4 Resolution to Place the Operation, Supervision, and Control of the County Workhouse Under the Administrative Control of the County Sheriff

Reports Filed:

- 1. Driver Safety Quarterly Report January to March 2020
- 2. Building & Codes Monthly Reports

- 3. Accounts & Budgets Monthly Reports4. County Trustee's Monthly Reports

The Board was adjourned.

Submitted by:

Kellie A. Jackson

County Clerk

County Clerk's Report June 8, 2020

Comes Kellie A. Jackson, County Clerk, Montgomery County, Tennessee, and presents the County Clerk's Report for the month of May 2020.

I hereby request that the persons named on the list of new applicants to the office of Notary Public be elected. The Oaths of the Sheriff's Deputies and Deputy County Officials are approved as taken.

This report shall be spread upon the minutes of the Board of County Commissioners.

This the 8th day of June 2020.

Yeurs a. Jackson



OATHS OF DEPUTIES SHERIFF

NAME Andrew Bailey Jeramy Bowen Dustin Evans Sean William Fessler Katlyn Haynes Johnny Price Jessie McCall Adam Moore Dakota Tapp Tocarra Valencia	OFFICE Deputy Sheriff	DATE 04/27/2020 05/11/2020 04/27/2020 05/11/2020 05/11/2020 05/11/2020 05/11/2020 05/11/2020 05/11/2020 05/11/2020
Tocarra Valencia Christopher Wilson	Deputy Sheriff Deputy Sheriff	05/11/2020 05/11/2020
*	1 4	

OATHS OF DEPUTY COUNTY OFFICIALS

NAME	OFFICE	DATE
Nilda Maldonado	Deputy Trustee	05/26/2020
Amanda M. Kemmerlin	Deputy County Clerk	05/26/2020

Telephone 931-648-5711

Fax

931-572-1104

NAME	HOME ADDRESS AND PHONE	BUSINESS ADDRESS AND PHONE
1. DONNA P AMOS	2731 TURNER LANE CLARKSVILLE TN 37040 931-272-6777	130 HILLCREST DR CLARKSVILLE TN 37043 9312726777
2. DAPHNE G AUGUSTIN	3292 WISER DR CLARKSVILLE TN 37042 931 395 0034	
3. ELIJAH BENTON JR	900 RYAN DRIVE CLARKSVILLE TN 37042 931 206 0459	
4. GERTRUD BENTON	900 RYAN DR CLARKSVILLE TN 37042 931 320 7045	900 RYAN DR CLARKSVILLE TN 37042 931 320 7045
5. STEPHANIE E BOLES	1137 OLD DUKE DR CLARKSVILLE TN 37043 931 980 2564	123-A CENTER POINTE DR CLARKSVILLE TN 37040 931 906 8400
6. KENZIE BOWEN	725 EAST ST MURFREESBORO TN 37130 615-956-9266	247 NEEDMORE ROAD CLARKSVILLE TN 37042 9316475700
7. DENISHA BUCKNER	1789 DOUBLE R BLVD CLARKSVILLE TN 37042 706 761 0904	123 A CENTER POINTE DR CLARKSVILLE TN 37040 931 906 8400
8. RHONDA Y BURKHART	3186 GLENBROOKE DRIVE CLARKSVILLE TN 37043 931-801-3928	1827 MEMORIAL DRIVE CLARKSVILLE TN 37043 931-648-0232
9. DANIELLE BYRD	534 GLENSTONE SPRINGS DR CLARKSVILLE TN 37043 931 320 5902	529 N 2ND ST CLARKSVILLE TN 37043
10. MICHELLE CLARKE	402 CHRISTINE DRIVE CLARKSVILLE TN 37040 931 302 5493	
11. JAMES C COBBS	403 E COY CIR CLARKSVILLE TN 37043 803 280 2321	2442 DEVINE ST COLUMBUA SC 29205 803 280 2321
12. BRANDI CONATSER	575 CEDAR VALLEY DR CLARKSVILLE TN 37043 615 714 1603	2185 MADISON ST CLARKSVILLE TN 37043 931 221 4700
13. CHERYL MORRIS CROWLEY	2936 ASHLAND CITY RD. CLARKSVILLE TN 37043 931 2061721	2255 WILMA RUDOLPH BLVD CLARKSVILLE TN 37040 931-542 5700

Telephone 931-648-5711 Fax 931-572-1104

NAME	HOME ADDRESS AND PHONE	BUSINESS ADDRESS AND PHONE
14. MICHAEL DANIELS	3420 BRADFIELD DRIVE CLARKSVILLE TN 37042 931-472-9282	721 RICHARDSON STREET CLARKSVILLE TN 37041 9314729282
15. KIMBERLY DANTZLER	209 BOB WHITE DRIVE CLARKSVILLE TN 37042 931-614-1095	
16. TREVOR JOHN DEAN	1637 S JORDAN DR CLARKSVILLE TN 37042 931-217-0219	1492 MADISON ST CLARKSVILLE TN 37040 931-802-6555
17. HEATHER DEWOLF	105 LYNX DRIVE CLARKSVILLE TN 37042 712 281 9993	2595 WILMA RUDOLPH BLVD CLARKSVILLE TN 37040 931 645 8900
18. ASHLEY A GRABOWSKI	116 OVERCREST CT CLARKSVILLE TN 37043 270 889 3346	110 MAIN ST STE 200 CLARKSVILLE TN 37040 615 972 8781
19. SHIRLENE GRADY	1965 BOYER BLVD CLARKSVILLE TN 37043 931 220 1630	576 US COURTHOUSE 801 BROADWAY NASHVILLE TN 37203 615 277 2601
20. WILLIAM HANSEN	713 MOUNT VERNON DRIVE CLARKSVILLE TN 37043 910 916 3344	2209 GARLAND AVE NASHVILLE TN 37201
21. CARRIE J HARRIS	415 S WOODSON CLARKSVILLE TN 37043 931-624-2815	2050 S WOODSON RD CLARKSVILLE TN 37043 931 431 2153
22. SYDNEY B HEDRICK	2006 HIDDEN MEADOWS ADAMS TN 37010 931 237 4137	N/A
23. DEBORAH HELSER- MONHOLLEN	246 NORTHWOOD TERRACE CLARKSVILLE TN 37042 517-285-4895	
24. MAGDALENA HUDKINS	4519 PINEYWOODS RD ADAMS TN 37010	
25. B NATHAN HUNT	13 TRAHERN TERRACE CLARKSVILLE TN 37040 931 220 3640	101 NORTH THIRD STREET CLARKSVILLE TN 37040 931 647 5242
26. TASIA BROOKE IRWIN	1010 BOBCAT DR CLARKSVILLE TN 37040 931 338 0036	1925A FT CAMPBELL BLVD CLARKSVILLE TN 37042 931 645 3111

Telephone 931-648-5711 Fax 931-572-1104

NAME	HOME ADDRESS AND PHONE	BUSINESS ADDRESS AND PHONE
	214 CHIP N DALE DR	PO BOX 3443
27. VICTORIA KENT	CLARKSVILLE TN 37043	CLARKSVILLE TN 37043
	931 503 1158	931 320 4563
	2710 DOVE CT	776 WEATHERLY DR STE B
28. CRYSTAL LYNCH	CLARKSVILLE TN 37040	CLARKSVILLE TN 37043
	931 472096	931 919 4330
	379 OAKLAND RD	329 MAIN ST
29. LADONNA MARSHALL	CLARKSVILLE TN 37040	CLARKSVILLE TN 37040
	731 336 3329	931 645 7448
	3503 SMITH BROTHERS LANE	221 SOUTH THIRD STREET
30. S MORGAN MASSEY	CLARKSVILLE TN 37043	CLARKSVILLE TN 37040
	931 220 1929931 358	931 906 0555
	2300 BEARDEN ROAD	4925 SANGO RD
31. HOLLY M MCFARLAND	CLARKSVILLE TN 37043	CLARKSVILLE TN 37043
	931 216 1027	931 802 5025
	264 E PORTERS BLUFF ROAD	621 N RIVERSIDE DR
32. C A SITES MORRISON	CLARKSVILLE TN 37040	CLARKSVILLE TN 37040
	931 216 3104	931 647 5237
	442 VICTORY RD	
33. SOPHIA QUARLES	CLARKSVILLE TN 37042	
	931 302 7148	
	10576 HWY 49	PO BOX 602
34. STACY RITCHIE	ERIN TN 37061	CLARKSVILLE TN 37041
	931-289-2643	931-801-2307
	10576 HWY 49	1263 CLOVERDALE DR
35. H PAUL RITCHIE	ERIN TN 37061	CLARKSVILLE TN 37040
	931 289 2643	931 801 2306
	637 WINDING BLUFF WAY	2595 WILMA RUDOLPH BLVD
36. HANNAH RITTENBERRY	CLARKSVILLE TN 37040	CLARKSVILLE TN 37040
	931 645 8900	931 645 8900
	376 S LANCASTER RD APT 232	
37. KIERRA ROGERS	CLARKSVILLE TN 37040	
	601 327 1459	
	832 STAFFORD ST	809 KRAFT ST
38. MCKENZIE ROSE	CLARKSVILLE TN 37040	CLARKSVILLE TN 37040
	931 237 7461	931 919 2828
	11194 A ASHCRAFT LOOP	225 LITTLE HOPE ROAD
39. HEATHER SANGREN	FORT CAMPBELL KY 42223	CLARKSVILLE TN 37043
	763-232-8944	9313589870

Telephone 931-648-5711 Fax 931-572-1104

NAME	HOME ADDRESS AND PHONE	BUSINESS ADDRESS AND PHONE
40. THERESA ELIZABETH SCHIMMELS	135 WESTFIELD CT #420 CLARKSVILLE TN 37040 312 860 6832	101 N THIRD STREET CLARKSVILLE TN 37040 931 647 5242
41. MARY A SCOTT	490 JONES RD CLARKSVILLE TN 37043 931 436 3847	
42. LINDA P SEAY	1266 ROSSVIEW RD CLARKSVILLE TN 37043 931-220-5007	1947 B MADISON ST CLARKSVILLE TN 37043 931-647-5614
43. JOSETT SMITH	936 DAWN RIDGE CT CLARKSVILLE TN 37042 931 401 8927	936 DAWN RIDGE CT CLARKSVILLE TN 37042
44. TRICIA STEVENSON	3386 COTHAM LANE CLARKSVILLE TN 37040 270 985 5558	247 NEEDMORE ROAD CLARKSVILLE TN 37040 931 647 5700
45. MISTY TURNER	1033 WATTS RD TRENTON KY 42286 270 604 1599	2595 WILMA RUDOLPH BLVD CLARKSVILLE TN 37040 931 645 8900
46. COURTNEY WATSON	1599 BEVARD RD CLARKSVILLE TN 37042 931 561 9378	107 N 3RD ST CLARKSVILLE TN 37040 931 572 0700
47. ANDREA WHITE	4672 DOVER RD INDIAN MOUND TN 37079 931 278 4681	1465 MADISON ST CLARKSVILLE TN 37040 931 802 5707
48. CHARLES WYANT JR	1157 CASTLEWOOD CLARKSVILLE TN 37042 931 494 1802	

NOMINATING COMMITTEE NOMINATIONS

<u>ECONOMIC AND COMMUNITY DEVELOPMENT BOARD</u> 4-year term nominated to replace Gary Norris, as a County representative, for a four-year term to expire June 30, 2024.

COUNTY MAYOR NOMINATIONS

JUNE 8, 2020

JUDICIAL COMMISSIONER

(requires approval)

1-year term

Michael Williams nominated to serve another one-year term to expire June 2021.

Ronald Parrish nominated to serve as part time commissioner for a one-year term to expire June 2021.

PARKS COMMITTEE

(requires approval)

2-year term

Carmelle Chandler nominated to replace Walker Woodruff for a two-year term to expire June 2022.

David Harper nominated to replace Joe Creek for a two-year term to expire June 2022.

COUNTY MAYOR APPOINTMENTS

JUNE 8, 2020

CONVENTION AND VISITORS BUREAU

3-year term

(Joint appointment with City of Clarksville Mayor)

John Rudolph appointed to replace Tom Kane for a three-year term to expire June 2023.

Luci Armitstead appointed to replace Britney Campbell for a three-year term to expire June 2023.

ECONOMIC DEVELOPMENT COUNCIL

2-year term (commissioner)

James Lewis appointed to replace Joe Smith, as commissioner appointee, for a two-year term to expire June 30, 2022.

REGIONAL HISTORIC ZONING

(requires approval)

concurrent w/RPC Commission

Thom Spigner appointed to fill the unexpired term of the RPC member appointment of Dr. Amanda Walker, term to expire September 2023.

Montgomery County, Tennessee Office of Trustee Monthly Financial Report For the Month Ending 4/30/2020

"AMENDED	057201	2020"
----------	--------	-------

ASSET		Beginning Balance	<u>Debits</u>	Credits	<u>Ending</u> Balance
999-11120	CASH ON HAND	1,300.00	11,153,343.17	11,153,343.17	1,300.00
999-11130-003	F & M BANK-TAX PAYMENTS	5,125,624.68	116,565.66	0.00	5,242,190.34
999-11130-006	PLANTERS BANK-MMA(TAX ACCOUNT)	5,901,974.25	825,168.15	1,158.12	6,725,984.28
999-11130-008	CUMBERLAND BK - TAX ACCOUNT	670,759.91	545.57	0.00	671,305,48
999-11130-022	PLANTERS BANK-OTHER CNTY GOVT CC	448,376.24	38,210,05	19,104.08	467,482,21
999-11130-025	LEGENDS BANK - BI-COUNTY FEES	10,000.00	76,815.02	76,815.02	10,000.00
999-11130-026	PLANTERS BANK -209	43,809.81	0.18	219.85	43,590.14
999-11130-027	REGIONS - OPERATING	94,786,468.69	72,558,448.34	87,313,895.95	80,031,021.08
999-11130-028	REGIONS - MCG CLEARING	0.00	4,604,039.12	4,604,039.12	0.00
999-11130-029	REGIONS - SCHOOL CLEARING	0.00	7,846,239.46	7,846,239.46	0.00
999-11130-030	CMCSS CREDIT CARD ACCT	371,134.88	2,124.55	2,102.26	371,157.17
999-11300-004	LEGENDS BANK - 207	7,476,709.49	80,365.96	0.00	7,557,075.45
999-11300-006	PLANTERS BANK-DEPOSIT ACCT	15,039,157.47	1,014,269.61	1,001,621.09	15,051,805,99
999-11300-011	SYNOVUS - SHARED CD - 101	15,070,395.7B	13,749.94	0.00	15,084,145.72
999-11300-016	CAPSTAR BANK CDARS-101	0.00	0.00	0.00	0.00
999-11300-019	LOCAL GOVT INVESTMENT POOL 101	49,116.26	57.15	0.00	49,173,41
999-11300-026	BANK OF NASHVILLE / SYNOVUS	7,523,585.37	11,186,65	0.00	7,534,772,02
999-11300-027	CAPITAL BANK - CDARS	-9,085.16	14,115.83	0.00	5,030,67
999-11300-028	REGIONS - CAPITAL PROJECTS	12,780,227.46	7,247.88	0.00	12,787,475,34
999-11300-029	REGIONS - GO PUBLIC IMPROVEMENT	2,761,364.12	1,566.02	0.00	2,762,930.14
999-11300-030	REGIONS - WORKER'S COMP	880,271.13	499.22	0.00	880,770.35
999-11300-035	REGIONS - E911	451,217.72	255.89	0.00	451,473.61
999-11300-037	REGIONS - DEBT SERVICE	226,202.46	128.28	0.00	226,330.74
999-11300-038	REGIONS - UNEMPLOYMENT TRUST	121,335.22	68.81	0.00	121,404.03
999-11300-040	HILLIARD LYONS	9,290,122.28	59,315.80	0.00	9,349,438.08
999-11300-041	2016A G.O. PUBLIC IMPROVEMENT BOND	19,102,813.24	67,845.00	0.00	19,170,658.24
999-11300-043	SHERIFF FEDERAL JUSTICE	39,962.33	29,339.01	0.00	69,301,34
999-11300-044	FIRST ADVANTAGE CD	3,047,564.69	0.00	0.00	3,047,564,69
999-11300-045	PLANTERS BANK - CDARS	5,096,526.92	10,181.96	0.00	5,106,708.88
999-11300-046	USBANK - ICS	15,698,426.30	8,109.24	0.00	15,706,535.54
999-11300-047	REGIONS - GO CAPITAL OUTLAY	2,913,249.07	1,652.15	0.00	2,914,901.22
999-11300-048	REGIONS - GO BOND ANTICIPATION	2,389,188.85	1,354.95	0.00	2,390,543.80
999-11405	CHECKS WITH INSUFFICIENT FUNDS	0.00	0.00	0.00	0.00
999-11410	STATE OF TN TAX RELIEF CURR YR	33,656.00	6,837.00	22,366,00	18,127.00
999-11515	COUNTY TAX RELIEF	0.00	1,963.00	1,963.00	0.00
999-11890-CLEAR	MORTGAGE CLEARING	0.00	0.00	0.00	0.00
999-21900	TELLER OVER/SHORT	0.00	0.00	0.00	0.00
		227,341,455.46	98,551,608.62	112,042,867.12	213,850,196.96

LIABILITY		Beginning	Debits	Credits	Ending
101-21353	PLANNING COMMISSION	0.00	0.00	0.00	0.00
101-21560	DUE TO LITIGANTS HEIRS AND OTHERS	0.00	0.00	0.00	0.00
999-20040	EXCESS LAND SALE PAYMENTS 2004	25,830,63	0.00	0.00	25,830,63
999-20120	EXCESS LAND SALE PAYMENTS 2012	-3,061.71	0.00	0.00	-3,061.71
999-20130	EXCESS LAND SALE PAYMENTS 2013	53,186.37	0.00	0_00	53,186.37
999-20140	EXCESS LAND SALE PAYMENTS 2014	54,162.99	0.00	0.00	54,162.99
999-22200	OVERPAYMENTS	16,635.90	3,786.68	3,802.96	16,652,18
999-22200-001	PAYMENT OVERAGES	108.49	0.00	12.70	121,19
999-24105	CREDIT CARD FEES	0,00	0.00	0.00	0.00
999-26500	STOP PAYMENTS	0.00	0.00	0.00	0.00
999-27700	TRUSTEE'S HOLDING ACCOUNT	0,00	45.00	45.00	0.00
999-28310	UNDISTRIBUTED TAXES	0.00	0.00	0.00	0.00
999-28311	UNDISTRIBUTED TAXES PAID IN ADVANCE	0.00	0.00	0.00	0.00
999-29900	FEE/COMMISSION ACCOUNT	345,180.81	344,935.29	129,224.15	129,469.67
101	COUNTY GENERAL FUND	42,928,756.38	6,753,507.13	3,538,334.95	39,713,584.20
122	DRUG CONTROL FUND	65,581.28	1,110.25	219.07	64,690.1
131	GENERAL ROAD FUND	8,773,243.40	429,728,59	434,043.91	8,777,558.7
141	GENERAL PURPOSE SCHOOL FUND	63,355,497.35	22,447,256,56	25,951,242.91	66,859,483.7
142	SCHOOL FEDERAL PROJECTS FUND	1,601,877.21	1,279,692.69	1,175,117.98	1,497,302.5
143	CHILD NUTRITION FUND	5,640,692.85	1,256,888.07	596,679.72	4,980,484,5
144	SCHOOL SYSTEM TRANS FUND	5,193,746.26	956,501.72	20,779.59	4,258,024.1
146	EXTENDED SCHOOL PROGRAM FUND	188,150.28	0.00	0.00	188,150,2
151	DEBT SERVICE FUND	38,695,895.45	12,928,042,12	514,030.85	26,281,884.1
171	CAPITAL PROJECTS FUND	26,703,666.61	2,030,871.34	590,696,71	25,263,491.9
177	EDU CAPITAL PROJECTS FUND	844,338.65	1,073,373,72	1,610,000.00	1,380,964.9
204	E911 COMMUNICATION DIST.	1,613,211.36	197,379.70	410,765.59	1,826,597,2
207	BI-COUNTY LANDFILL	6,938,110.22	989,438.72	891,189.97	6,839,861,4
209	LIBRARY FUND	938,880.99	168,920,78	535.73	770,495.9
263	SELF INSURANCE TRUST FUND	21,725,736.84	4,744,829,20	6,274,365,23	23,255,272,8
266	WORKERS' COMPENSATION	1,002,299.19	32,074.01	6,719.54	976,944.7
267	UNEMPLOYMENT COMPENSATION	38,274.84	1,609,95	1,609.95	38,274.8
351	CITY OF CLARKSVILLE - SALES TAX	0.00	1,507,850.24	1,507,850.24	0.0
362	MGC RAIL AUTHORITY	19,100.78	0.00	162,37	19,263.1
363	JUDICIAL DISTRICT DRUG FUND	435,243,58	4,108.18	2,813.00	433,948.4
364	DISTRICT ATTORNEY FUND	40,451.67	499.02	948.34	40,900.9
365	PORT AUTHORITY	50,000.00	0.00	0.00	50,000.0
366	VICTIMS ASSESSMENT FUND	56,656,79	0.00	0.00	56,656.7
		227,341,455.46	57,152,448.96	43,661,190.46	213,850,196.9

This report is submitted in accordance with requirements of section 5-8-505. and/or 67-5-1902, Tennessee Code Annotated, and to the best of my knowledge, information and belief accurately reflects transactions of this office for the year ended June 30, 2020.	Montgomery County Trustee
Signature Date	Title

Quarterly Financial Report for March 31, 2020

The quarterly financial report presented tonight is for the period ending March 31, 2020. The report consists of three statements for each of the six school system budgets (funds) appropriated by the County Commission. Those funds are: General Purpose School, Federal Projects, Child Nutrition, Transportation, Extended Schools and Capital Projects.

The first statement is a balance sheet which is a picture of the financial condition of that particular fund at a point in time. The asset section represents the resources available to the district for payment of its obligations, much like your personal or business checking account along with any amounts due from others. The liabilities section reflects current amounts due to others. The equity section contains amounts held for future obligations to include fund balance and certain required reserves.

The second statement is a cash reconciliation which is basically comparing our cash balance to that of the County Trustee. This is similar to reconciling your check book to your bank statement.

The third statement for each fund is a report of all revenues and expenditures by category. This report reflects the approved budget amount as amended, amounts received or spent year to date (including encumbrance for purchase orders issued but not paid), and the amount under/over collected for revenues or the amount over/under spent for expenditures.

General Purpose School Fund Balance Sheet For the Period Ending March 31, 2020

Assets:		
Petty Cash	400.00	
Cash in Bank	19.859.00	
Cash on Deposit w/Trustee	51,134,656,72	
Cash with Paying Agent	133,261.96	
Accounts Receivable	256,525.67	
Due From Other Governments		
Due From Other Funds	273,410.08	
Due From Primary Governments		
Property Taxes Receivable	28,947,235.36	
Less Allowance for Uncollected Property Taxes	(575,999.28)	
Stores Warehouse	166,113.99	
Total Assets	·	80,355,463.50
Estimated Revenues	307,692,784.00	
Less Revenues Rec'd to Date	(225,247,473.75)	
Estimated Revenues not Received		82,445,310.25
Total Debits		162,800,773.75

General Purpose School Fund Balance Sheet For the Period Ending March 31, 2020

Liabilities and Equity Liabilities: Accounts Payable Accrued Payroll Sales Tax Payable Payroll Deductions Due to Other Funds Due to Primary Governments Deferred Revenue	65,130.93 - - - 3,548,741.59 - - - 28,314,666.58	
Total Liabilities		31,928,539.10
Equity: Appropriations (Budgetary Accounts) From Estimated Revenues From Fund Balance Total Appropriations Less Expenditures Less Encumbrances Total Expenditures & Encumbrances Unencumbered Budget Balance	307,692,784.00 11,420,438.00 319,113,222.00 (207,199,754.56) (15,324,654.25) (222,524,408.81)	96,588,813.19
Fund Balance & Reserves:		
Reserve for Encumbrances - Current Year Reserve for Encumbrances - Prior Year Nonspendable - Inventory Nonspendable - Prepaid Items Restricted for Instruction - Career Ladder Restricted for Instruction - BEP Reserve Committed for Oper. Non-Inst. Serv P & L Ins. Committed for Oper. Non-Inst. Serv OJI Assigned for Education-TCRS Assigned for Education - Technology Assigned for Education - Bus Replacement Assigned for Education - Centralization	15,324,654.25 111,306.44 138,893.99 2,640,960.50 61,967.32 - 781,000.00 402,218.00 - 5,033,000.00 1,609,500.00 50,000.00	
Undesignated Fund Balance 6/30/19 Less Appropriations Plus Adjustments Estimated Fund Balance 6/30/20	19,520,075.33 (11,420,438.00) 30,283.63 8,129,920.96	
Total Fund Balance & Reserves		34,283,421.46
Total Credits	_	162,800,773.75

General Purpose School Fund Cash Reconcilement March 31, 2020

Cash on Deposit with Trustee	60,363,527.36
Plus Receipts for Month	25,511,091.62
Total Available Funds	85,874,618.98
Less Cash Disbursements:	
Warrants Issued Wire Transfers Trustee's Commission	(5,423,300.28) (29,265,550.88) (99,875.38)
Total Cash Disbursements	(34,788,726.54)
Plus Voided Checks	48,764.28
Book Balance	51,134,656.72
Plus Outstanding Warrants Plus CC Chargeback reversal Plus Adjustments by Trustee Plus Wire Transfers In-Transit Less Deposits In-Transit Less Missing CC Deposit	240,499.98 - - 11,980,340.65 - -
Trustee's Report Balance	63,355,497.35

ACCOUNTS FOR: 141 GENERAL PURPOSE SCHOOL	ORIGINAL ESTIM REV	ESTIM REV ADJSTMTS	REVISED EST REV	ACTUAL YTD REVENUE	REMAINING REVENUE	PCT COLL
00000 NON CHARGE						
40110 CURR PROP TAX 40120 TRUSTEE'S COLLECTIONS-PRIO 40125 TRUSTEE'S COLLECTIONS-BANK 40130 CIRCUIT CLERK 40140 INTEREST & PENALTY 40162 PYMTS IN LIEU OF TAXS-LOC 40210 LOCAL OPTION SALES TAX 40240 WHEEL TAX 40270 BUSINESS TAX 40275 MIXED DRINK TAX 40320 BANK EXCISE TAX 44110 INTEREST EARNED 44146 E-RATE FUNDING 44170 MISCELLANEOUS REFUNDS 44530 SALE OF EQUIPMENT 44560 DAMAGES RECOVERED FROM IND 44570 CONTRIB & GIFTS 46511 BASIC EDUCATION PROG 46515 EARLY CHILDHOOD EDUCATION 46590 OTHER STATE EDUCATION FUND 46610 CAREER LADDER PROG 46790 OTHER VOCATIONAL 46820 INCOME TAX 47630 PUB LAW 874-MAINT & OPERAT 48130 CONTRIBUTIONS 49300 CAPITAL LEASE PROCEEDS 49700 INSURANCE RECOVERY 49800 OPERATING TRANSFERS	28,002,813.00 825,000.00 381,951.00 316,000.00 670,096.00 63,046,400.00 4,970,750.00 742,300.00 375,000.00 128,755.00 295,947.00 6,057.00 250,000.00 16,885.00 16,885.00 180,646,500.00 1,566,500.00 122,792.00 1,777,633.00 24,364.00 16,400,000.00 667,624.00 301,571,352.00	274,410.00 36,900.00 .00 32,505.00 74,083.00 .00 .00 .00 .00 .00 .00 .00	4,970,750.00 742,300.00 375,000.00 128,755.00 .00 295,947.00 .6,057.00 320,000.00 .3,435.00 .24,166.00 1,840,910.00 36,900.00 333,550.00 32,505.00 196,875.00 1,777,633.00 24,364.00	491,259.13 10,113.53 285,994.18 165,557.65 577,492.82 41,695,559.95 3,704,205.63 268,251.85 307,208.64 161,182.25 1,897.96 196,379.04 28,687.31 345,729.10 6,512.21 23,499.51 145,353,800.00 990,281.65 37,825.00 137,118.68 32,504.57 196,875.00 549,749.53 .00 390,958.27 298,092.83 .00	781,201.30 333,740.87 -10,113.53 95,956.82 150,442.35 92,603.18 21,350,840.05 1,266,544.37 474,048.15 67,791.36 -32,427.25 -1,897.96 99,567.96 99,567.96 -22,630.31 -25,729.10 -3,077.21 666.49 37,592,700.00 850,628.35 -925.00 196,431.32 -43 00 1,227,883.47 24,364.00 16,400,000.73 .17 1,365,030.00 82,273,641.01	97.2% 59.5% 100.0% 74.9% 52.44% 86.2% 66.1% 74.5% 36.1% 81.9% 125.2% 100.0% 473.6% 473.6% 108.0% 189.6% 97.2% 79.5% 53.8% 102.5% 41.1% 100.0% 30.9% .0% 2.3% 100.0% 73.1%
71000 INSTRUCTION						
43511 TUITION-REGULAR DAY STUDEN 43517 TUITION OTHER - CR RECOVER 43990 OTHER CHARGES FOR SERVICES 47143 EDUCATION OF THE HANDICAPP 47145 SPECIAL ED PRESCHOOL GRANT	10,000.00 108,000.00 .00 .00	.00 .00 .00 .00 426,747.00 12,194.00	10,000.00 108,000.00 .00 426,747.00 12,194.00	.00 67,200.00 24.21 426,746.60 12,193.57	10,000.00 40,800.00 -24.21 .40 .43	.0% 62.2% 100.0% 100.0%
TOTAL INSTRUCTION	118,000.00	438,941.00	556,941.00	506,164.38	50,776.62	90.9%

05/07/2020 09:21 MUNISReports |CLARKSVILLE-MONTGOMERY CO. SCHOOL SYSTEM |YTD BUDGET REPORT 3-31-20 REVENUES |P 2 |glytdbud

ACCOUNTS FOR: 141 GENERAL PURPOSE SCHOOL	ORIGINAL ESTIM REV	ESTIM REV ADJSTMTS	REVISED EST REV	ACTUAL YTD REVENUE	REMAINING REVENUE	PCT COLL
72000 SUPPORT SERVICES						
43365 ARCHIVES & RECORDS MANAGE. 43551 SCHOOL BASED HEALTH PROGRA 43583 TBI CRIMINAL BACKGROUND FE 43990 OTHER CHARGES FOR SERVICES 44120 LEASE/RENTALS 44145 SALE OF RECYCLED MATERIALS 44170 MISCELLANEOUS REFUNDS 44560 DAMAGES RECOVERED FROM IND 44990 OTHER LOCAL REVENUE 46390 TRANSITION SCHOOL TO WORK 47640 ROTC REIMBURSEMENT 48140 ADULT LITERACY 48990 OTHER GOV AND CITZ GROUPS	8,400.00 10,000.00 36,300.00 312,117.00 82,000.00 6,000.00 39,805.00 .00 10,450.00 180,764.00 673,459.00 31,494.00 30,000.00	.00 .00 .00 .96,718.00 40,000.00 .00 .00 .00 -173,653.00 .00	8,400.00 10,000.00 36,300.00 408,835.00 122,000.00 6,000.00 39,805.00 10,450.00 7,111.00 673,459.00 31,494.00 30,000.00	62,984.60 35,650.81 404,616.73 134,876.00 2,708.57 50,023.97 81,906.35 5,978.70 7,110.94 425,617.22 16,655.49	3,568.00 -52,984.60 649.19 4,218.27 -12,876.00 3,291.43 -10,218.97 -81,906.35 4,471.30 247,841.78 14,838.51	57.5% 629.8% 98.2% 99.0% 110.6% 45.1% 125.7% 100.0% 57.2% 100.0% 63.2% 52.9% 100.0%
TOTAL SUPPORT SERVICES	1,420,789.00	-36,935.00	1,383,854.00	1,262,961.38	120,892.62	91.3%
TOTAL GENERAL PURPOSE SCHOOL	303,110,141.00	4,582,643.00	307,692,784.00	225,247,473.75	82,445,310.25	73.2%
TOTAL REVENUES	303,110,141.00	4,582,643.00	307,692,784.00	225,247,473.75	82,445,310.25	

ACCOUNTS FOR: 141 GENERAL PURPOSE SCHOOL	ORIGINAL APPROP	TRANFRS/ ADJSTMTS		YTD EXPENDED	ENCUMBRANCES	AVAILABLE BUDGET	PCT USED
71100 REGULAR INSTRUCTION PROGRAM	I						
\$11600 TEACHERS \$11700 CAREER LADDER PROGRAM \$12800 HOMEBOUND TEACHERS \$14000 SALARY SUPPLEMENTS \$16300 EDUCATIONAL ASSISTANTS \$16300 TEMPORARY PERSONNEL \$18700 OVERTIME PAY \$18900 OTHER SALARIES & WAGES \$19500 SUBSTITUTE TEACHERS CERTI \$19800 SUB TEACHERS NON-CERTIFIE \$20100 SOCIAL SECURITY \$20400 STATE RETIREMENT \$20600 LIFE INSURANCE \$20700 MEDICAL INSURANCE \$21700 REDICAL INSURANCE \$21700 RETIREMENT-HYBRID STABILI \$33000 OPERATING LEASE PAYMENTS \$33600 MAINT/REPAIR SRVCS- EQUIP \$35500 TRAVEL \$35600 TUITION \$39900 OTHER CONTRACTED SERVICES \$40600 BASIC SKILLS MATERIALS \$42900 INSTRUCTIONAL SUPP & MATE \$43000 TEXTBOOKS - ELECTRONIC \$44900 TEXTBOOKS - BOUND \$53500 FEE WAIVERS \$72200 REGULAR INSTRUCTION PROG	96,303,674.00 169,200.00 147,451.00 700,200.00 2,192,906.00 100.00 770,500.00 1,143,226.00 6,288,488.00 9,224,050.00 82,971.00 17,759,836.00 1,470,697.00 788,957.00 3,000,001.00 12,600.00 24,100.00 24,100.00 325,000.00 772,000.00 42,327.00 1,967,786.00 1,525,000.00 269,054.00 63,700.00	-93,488.00 .00 .00 .00 -131,500.00 -68,778.00 .900.00 30,000.00 27,000.00 63,000.00 -4,264.00 -6,190.00 .00 .00 .00 .00 .00 .00 .00 .00 .0	96,210,186.00 169,200.00 147,451.00 568,700.00 2,124,128.00 1,000.00 30,000.00 797,500.00 1,206,226.00 6,284,224.00 9,217,860.00 82,971.00 17,697,852.00 1,469,700.00 788,957.00 3,000,001.00 12,600.00 24,100.00 325,000.00 903,500.00 42,327.00 1,983,362.00 1,525,000.00 269,054.00 63,700.00	63,570,199.54 99,259.10 91,818.61 156,344.00 1,531,750.27 780.98 600.01 19,387.81 450,251.33 801,248.93 3,896,512.46 6,040,737.68 62,324.56 13,915,612.21 914,258.64 527,871.17 3,000,000.00 12,6600.00 11,554.81 281,635.40 782,822.39 40,238.00 1,969,662.35 1,009,214.42 2,128,932.53 269,054.00 30,474.59	.00 .00 .00 .00 .00 .00 .00 .00 .00 .00	32,639,986.46 69,940.90 55,632.39 412,356.00 592,377.73 -780.98 399.99 10,612.19 347,248.67 404,977.07 2,387,711.54 3,177,122.32 20,646.44 3,782,239.79 555,441.36 261,085.83 1.00 12,545.19 43,364.60 113,477.61 2,089.00 12,807.13 515,785.58 462,627.03 33,225.41 45,912,920.25	66.1% 58.7% 62.3% 27.5% 72.1% 100.0% 64.6% 56.5% 66.4% 62.0% 65.5% 75.1% 78.6% 62.2% 66.9% 100.0% 47.9% 87.4% 95.1% 99.4% 66.2% 82.2% 100.0% 47.8%
71150 ALTERNATIVE INSTRUCTION	147,043,024.00	- 99,229.00	147, 344, 333.00	101,013,143.79	10,332.90	43,912,920.23	00.3%
511600 TEACHERS 511700 CAREER LADDER PROGRAM 516300 EDUCATIONAL ASSISTANTS 518900 OTHER SALARIES & WAGES 519500 SUBSTITUTE TEACHERS CERTI 519800 SUB TEACHERS NON-CERTIFIE	772,479.00 1,000.00 57,856.00 23,697.00 4,212.00 8,067.00	19,934.00 .00 .00 .00 .00	792,413.00 1,000.00 57,856.00 23,697.00 4,212.00 8,067.00	547,756.71 666.64 42,788.57 17,953.65 .00 113.24	.00 .00 .00 .00 .00	244,656.29 333.36 15,067.43 5,743.35 4,212.00 7,953.76	69.1% 66.7% 74.0% 75.8% .0% 1.4%

ACCOUNTS FOR: 141 GENERAL PURPOSE SCHOOL	ORIGINAL APPROP	TRANFRS/ ADJSTMTS		YTD EXPENDED	ENCUMBRANCES	AVAILABLE BUDGET	PCT USED
520100 SOCIAL SECURITY 520400 STATE RETIREMENT 520600 LIFE INSURANCE 520700 MEDICAL INSURANCE 521200 EMPLOYER MEDICARE 521700 RETIREMENT-HYBRID STABILI 535100 RENTALS 542900 INSTRUCTIONAL SUPP & MATE	53,772.00 73,484.00 713.00 175,664.00 12,577.00 10,149.00 4,600.00 3,000.00	.00 .00 .00 24,019.00 .00 .00	53,772.00 73,484.00 713.00 199,683.00 12,577.00 10,149.00 4,600.00 3,000.00	34,680.90 52,888.98 524.72 162,442.15 8,110.88 6,705.08 636.16 2,981.47	.00 .00 .00 .00 .00 .00	19,091.10 20,595.02 188.28 37,240.85 4,466.12 3,443.92 3,963.84 18.53	64.5% 72.0% 73.6% 81.4% 64.5% 66.1% 13.8% 99.4%
TOTAL ALTERNATIVE INSTRUCTION	1,201,270.00	43,953.00	1,245,223.00	878,249.15	.00	366,973.85	70.5%
71200 SPECIAL EDUCATION PROGRAM							
511600 TEACHERS 511700 CAREER LADDER PROGRAM 512800 HOMEBOUND TEACHERS 516300 EDUCATIONAL ASSISTANTS 516800 TEMPORARY PERSONNEL 517100 SPEECH THERAPISTS 518700 OVERTIME PAY 519500 SUBSTITUTE TEACHERS CERTI 519800 SUB TEACHERS NON-CERTIFIE 520100 SOCIAL SECURITY 520400 STATE RETIREMENT 520600 LIFE INSURANCE 520700 MEDICAL INSURANCE 521200 EMPLOYER MEDICARE 521700 RETIREMENT-HYBRID STABILI 535500 TRAVEL 539900 OTHER CONTRACTED SERVICES 542900 INSTRUCTIONAL SUPP & MATE 572500 SPECIAL EDUCATION EQUIPME	17,177,288.00 31,800.00 263,681.00 4,160,447.00 579,000.00 1,542,590.00 131,000.00 174,000.00 1,491,739.00 22,485.00 4,258,673.00 348,874.00 217,631.00 3,000.00 31,500.00 85,000.00 10,000.00	-329,229.00 2,799.00 708,263.00 .00 329,229.00 .00 49,912.00 43,912.00 43,912.00 88,150.00 .00 92,428.00 10,269.00 .00 280,000.00 58,941.00 .00	16,848,059.00 34,599.00 263,681.00 4,868,710.00 579,000.00 1,871,819.00 1,000.00 223,912.00 1,535,651.00 2,326,699.00 23,233.00 4,351,101.00 359,143.00 217,631.00 217,631.00 311,500.00 143,941.00 10,000.00	10,875,372.86 23,065.76 171,666.66 3,230,684.65 277,578.65 1,222,311.43 385.63 48,156.25 119,308.25 922,710.90 1,447,545.57 16,867.27 3,588,668.04 216,273.73 138,876.82 1,211.48 103,122.18 47,770.39 7,175.89	.00 .00 .00 .00 .00 .00 .00 .00 .00 .00	5,972,686.14 11,533.24 92,014.34 1,638,025.35 301,421.35 649,507.57 614.37 82,843.75 104,603.75 612,940.10 879,153.43 6,365.73 762,432.96 142,869.27 78,754.18 1,788.52 71,753.50 96,170.61 2,565.11	64.5% 66.7% 65.1% 66.4% 47.9% 65.3% 38.6% 36.8% 53.3% 60.1% 62.2% 63.8% 60.2% 63.8% 40.4% 77.0% 33.2% 74.3%
TOTAL SPECIAL EDUCATION PROGRA	32,767,757.00	1,335,922.00	34,103,679.00	22,458,752.41	136,883.32	11,508,043.27	66.3%
71300 VOCATIONAL EDUCATION PROGRAM	1						
511600 TEACHERS 511700 CAREER LADDER PROGRAM 514000 SALARY SUPPLEMENTS	4,158,626.00 5,000.00 45,624.00	.00 .00 .00	4,158,626.00 5,000.00 45,624.00	2,753,920.73 3,333.20 25,124.24	.00 .00 .00	1,404,705.27 1,666.80 20,499.76	66.2% 66.7% 55.1%

ACCOUNTS FOR: 141 GENERAL PURPOSE SCHOOL	ORIGINAL APPROP	TRANFRS/ ADJSTMTS	REVISED BUDGET	YTD EXPENDED	ENCUMBRANCES	AVAILABLE BUDGET	PCT USED
519500 SUBSTITUTE TEACHERS CERTI 519800 SUB TEACHERS NON-CERTIFIE 520100 SOCIAL SECURITY 520400 STATE RETIREMENT 520600 LIFE INSURANCE 520700 MEDICAL INSURANCE 521200 EMPLOYER MEDICARE 521700 RETIREMENT-HYBRID STABILI 533600 MAINT/REPAIR SRVCS- EQUIP 535500 TRAVEL 539900 OTHER CONTRACTED SERVICES 542900 INSTRUCTIONAL SUPP & MATE 544800 T&I CONSTRUCTION MATERIAL 573000 VOCATIONAL INSTRUCTION EQ	35,000.00 40,700.00 265,667.00 389,854.00 3,158.00 743,640.00 62,133.00 31,943.00 2,000.00 3,000.00 .00 208,000.00 370,000.00 100,000.00	9,638.00 9,637.00 1,195.00 .00 .00 11,876.00 .00 .00 .00 2,900.00 8,855.00 .00	44,638.00 50,337.00 266,862.00 389,854.00 3,158.00 755,516.00 62,413.00 31,943.00 2,000.00 3,000.00 2,900.00 216,855.00 370,000.00	7,882.21 31,250.73 165,078.14 255,673.58 2,435.65 604,425.52 38,644.68 22,011.59 897.50 104.81 .00 142,800.11 370,000.00 17,689.48	.00 .00 .00 .00 .00 .00 .00 .00 .00 .00	36,755.79 19,086.27 101,783.86 134,180.42 722.35 151,090.48 23,768.32 9,931.41 1,102.50 2,895.19 2,900.00 58,143.15	17.7% 62.1% 61.9% 65.6% 77.1% 80.0% 61.9% 64.9% 3.5% .0% 73.2% 100.0%
TOTAL VOCATIONAL EDUCATION PRO	6,464,345.00	44,381.00	6,508,726.00	,	,	1,969,231.57	69.7%
72110 ATTENDANCE							
510500 SUPERVISOR/DIRECTOR 511700 CAREER LADDER PROGRAM 513400 PUPIL PERSONNEL 516100 SECRETARY(S) 520100 SOCIAL SECURITY 520400 STATE RETIREMENT 520600 LIFE INSURANCE 520700 MEDICAL INSURANCE 521200 EMPLOYER MEDICARE 521700 RETIREMENT-HYBRID STABILI 532000 DUES AND MEMBERSHIPS 535500 TRAVEL 543500 OFFICE SUPPLIES 549900 OTHER SUPPLIES AND MATERI 552400 IN SERVICE/STAFF DEVELOPM	199,544.00 5,000.00 453,854.00 34,201.00 42,941.00 74,747.00 420.00 98,892.00 10,043.00 100.00 7,000.00 4,900.00 5,500.00 7,000.00 944,142.00	.00 .00 36.00 .00 .00 .00 .00 .00 .00 .00 .00 .00	199,544.00 5,000.00 453,890.00 34,201.00 42,941.00 74,747.00 420.00 98,892.00 10,043.00 100.00 7,000.00 4,900.00 5,500.00 7,000.00 944,178.00	149,464.34 3,666.61 302,593.43 21,226.45 28,450.00 50,297.25 332.88 66,961.29 6,653.61 311.22 104.88 5,201.74 4,211.38 191.21 2,209.02 641,875.31	.00 .00 .00 .00 .00 .00 .00 .00 .00 .00	50,079.66 1,333.39 151,296.57 12,974.55 14,491.00 24,449.75 87.12 31,930.71 3,389.39 -311.22 -4.88 1,798.26 688.62 5,308.79 4,790.98	74.9% 73.3% 66.7% 62.1% 66.3% 67.3% 79.3% 67.7% 66.3% 100.0% 74.3% 85.9% 3.5% 31.6%
72120 HEALTH SERVICES							
513100 MEDICAL PERSONNEL	1,328,273.00	30,000.00	1,358,273.00	962,432.62	.00	395,840.38	70.9%

\$18700 OVERTIME PAY 200.00 300.00 \$500.00 \$87.42 .00 \$412.58 17.5% \$20100 SOCIAL SECURITY 87,945.00 1,860.00 89,805.00 59,517.40 .00 30,287.60 66.3% \$20400 STATE RETIREMENT 158,373.00 2,700.00 161,073.00 92,453.32 .00 68,619.68 57.4% \$20400 INTER INSURANCE 1,311.00 .00 15.96 .00 74,555.55 77.2% \$21200 EMPLOYER MEDICARE STABILI 10,674.00 435.00 21,003.00 13,960.19 .00 7,042.81 66.5% \$212700 RETIREMENT-HYBRID STABILI 10,674.00 .00 10,674.00 10,974.12 .00 .00 -300.12 102.8% \$212700 RETIREMENT-HYBRID STABILI 20,568.00 435.00 11,674.00 10,974.12 .00 .00 -300.12 102.8% \$21200 EMPLOYER MEDICARE STABILI 10,674.00 .00 10,674.00 10,974.12 .00 .00 -300.12 102.8% \$21200 EMPLOYER MEDICARE STABILI 20,568.00 .00 .00 10,674.00 10,974.12 .00 .00 -300.12 102.8% \$21200 EMPLOYER MEDICARE STABILI 20,500.00 .00 10,674.00 10,974.12 .00 .00 -300.12 102.8% \$21200 EMPLOYER MEDICARE STABILI 20,500.00 .00 10,674.00 10,974.12 .00 .00 -300.12 102.8% \$24500 OFFICE SUPPLIES SERVICES 1,200.00 .00 .00 10,674.00 10,974.12 .00 .00 -300.12 102.8% \$24500 OFFICE SUPPLIES AND MATERI 33,295.00 .00 .00 33,295.00 25,371.87 1,690.07 6,233.06 88.3% \$73500 HEALTH EQUIPMENT 29,150.00 .00 29,150.00 5,853.60 10,685.99 12,610.41 56.7% \$70500 EMPLOYER MEDICARE STUDENT SUPPORT \$11700 CAREER LADDER PROGRAM 8,000.00 10,3,962.00 2,123,773.00 1,496,537.02 12,376.06 614,809.92 71.1% \$11700 CAREER LADDER PROGRAM 8,000.00 154,733.00 154,733.00 10,652.	ACCOUNTS FOR: 141 GENERAL PURPOSE SCHOOL	ORIGINAL APPROP	TRANFRS/ ADJSTMTS		YTD EXPENDED	ENCUMBRANCES	AVAILABLE BUDGET	PCT USED
72130 OTHER STUDENT SUPPORT 511700 CAREER LADDER PROGRAM	521700 RETIREMENT-HYBRID STABILI 539900 OTHER CONTRACTED SERVICES 543500 OFFICE SUPPLIES 549900 OTHER SUPPLIES AND MATERI 573500 HEALTH EQUIPMENT	10,674.00 1,200.00 .00 33,295.00 29,150.00	300.00 1,860.00 2,700.00 .00 68,667.00 .00 .00 .00 .00 .00 .00	500.00 89,805.00 161,073.00 1,311.00 327,439.00 21,003.00 10,674.00 1,200.00 .00 33,295.00 29,150.00	87.42 59,517.40 92,453.32 915.96 252,883.45 13,960.19 10,974.12 1,262.00 102.04 25,371.87 5,853.60	.00 .00 .00 .00 .00 .00 .00 .00 .00 .00	412.58 30,287.60 68,619.68 395.04 74,555.55 7,042.81 -300.12 -62.00 -102.04 6,233.06 12,610.41	57.4% 69.9% 77.2% 66.5% 102.8% 105.2% 100.0% 81.3% 56.7%
\$11700 CAREER LADDER PROGRAM		2,019,761.00	103,962.00	2,123,723.00	1,490,337.02	12,370.06	614,809.92	71.1%
TOTAL OTHER STUDENT SUPPORT 10,734,855.00 916,194.00 11,651,049.00 7,513,197.41 57,399.75 4,080,451.84 65.0%	511700 CAREER LADDER PROGRAM 512300 GUIDANCE PERSONNEL 512400 PSYCHOLOGICAL PERSONNEL 513000 SOCIAL WORKERS 514000 SALARY SUPPLEMENTS 516200 CLERICAL PERSONNEL 516300 EDUCATIONAL ASSISTANTS 516800 TEMPORARY PERSONNEL 518700 OVERTIME PAY 518900 OTHER SALARIES & WAGES 520100 SOCIAL SECURITY 520400 STATE RETIREMENT 520600 LIFE INSURANCE 520700 MEDICAL INSURANCE 521700 RETIREMENT-HYBRID STABILI 532000 DUES AND MEMBERSHIPS 532200 EVALUATION AND TESTING 539900 OTHER CONTRACTED SERVICES 542900 INSTRUCTIONAL SUPP & MATE 543500 OFFICE SUPPLIES 549900 OTHER SUPPLIES 549900 OTHER SUPPLIES 549900 OTHER CHARGES 579000 OTHER EQUIPMENT	4,997,973.00 265,958.00 1,641,223.00 490,592.00 174,305.00	116,050.00 154,733.00 .00 56,221.00 39,292.00 4,973.00 25,000.00 .00 336,359.00 41,790.00 56,426.00 297.00 78,314.00 9,774.00 9,774.00 -70,000.00 26,000.00 20,000.00 2,000.00 10,000.00	5,114,023.00 154,733.00 265,958.00 1,697,444.00 529,884.00 179,278.00 25,000.00 46,363.00 518,529.00 826,752.00 5,915.00 1,271,725.00 121,270.00 43,940.00 255.00 305,204.00 51,688.00 1,200.00 1,500.00 2,000.00 28,000.00 28,000.00 50,000.00	3,410,652.06 .00 .149,635.23 1,290,875.53 .373,880.15 .113,983.44 .13,990.07 .517.96 .95,498.94 .320,728.97 .509,177.83 .3,967.74 .927,112.18 .75,325.24 .33,345.53 .00 .103,063.90 .15,827.00 .635.45 .624.28 .22,700.07 .992.00 .47,199.86	.00 .00 .00 .00 .00 .00 .00 .00 .00 .00	1,703,370.94 154,733.00 116,322.77 406,568.47 156,003.85 65,294.56 11,009.93 1,809.96 350,864.06 197,800.03 317,574.17 1,947.26 344,612.82 45,944.76 10,594.47 255.00 180,540.35 61.00 1,200.00 864.55 1,375.72 5,299.93 104.00 2,800.14	66.7% .0% 56.3% 76.0% 70.6% 63.6% 56.0% -40.1% 21.4% 61.9% 61.6% 67.1% 72.9% 62.1% 75.9% 40.8% 99.9% .0% 41.2% 81.1% 90.5% 94.4%

ACCOUNTS FOR: 141 GENERAL PURPOSE SCHOOL	ORIGINAL APPROP	TRANFRS/ ADJSTMTS		YTD EXPENDED	ENCUMBRANCES	AVAILABLE BUDGET	PCT USED
72210 REGULAR INSTRUCTION SUPPORT							
516100 SECRETARY(S) 516200 CLERICAL PERSONNEL 516300 EDUCATIONAL ASSISTANTS 516800 TEMPORARY PERSONNEL 518700 OVERTIME PAY 518900 OTHER SALARIES & WAGES 519500 SUBSTITUTE TEACHERS CERTI 519600 IN-SERVICE TRAINING 520100 SOCIAL SECURITY 520400 STATE RETIREMENT 520600 LIFE INSURANCE 520700 MEDICAL INSURANCE 521200 EMPLOYER MEDICARE	15,955.00 656,319.00 1,123,712.00 6,786.00 1,590,681.00 153,496.00 34,464.00 .00 5,270.00 21,100.00 337,250.00 1,000.00 377,419.00 14,000.00 38,000.00 629,503.00 715,472.00 21,000.00 10,000.00 5,000.00	.00 .00 .00 .00 .49,541.00 .358.00 .00 .00 .00 .00 .00 .00 .00 .00 .00	1,665,639.00 33,000.00 2,747,322.00 2,655,464.00 723,234.00 122,388.00 40,798.00 901,799.00 1,000.00 1,715,875.00 670,570.00 1,115,077.00 6,786.00 1,641,218.00 153,938.00 34,464.00 5,000.00 5,270.00 22,900.00 334,250.00 1,000.00 379,244.00 14,000.00 38,000.00 630,753.00 708,672.00 27,981.00 7,900.00	1,198,103.98 19,749.34 1,798,052.62 1,876,678.72 270,407.50 94,144.01 31,751.55 657,404.29 .00 191.61 1,187,498.72 115.60 5,437.50 419,241.12 760,900.02 5,197.66 1,281.204.63 98,498.26 24,941.45 875.00 2,959.00 12,825.61 112,485.64 93.28 379,244.00 11,734.74 38,000.00 622,678.32 385,544.61 16,780.15 .00 2,899.66 11,315,638.59	.00 .00 .00 .00 .00 .00 .00 .00 .00 .00	467,535.02 13,250.66 949,269.38 778,785.28 452,826.50 28,243.99 9.046.45 244,394.71 1,000.00 308.39 528,376.28 -115.60 10,517.50 251.328.88 354,176.98 1,588.34 360,013.37 55,439.74 9,522.55 .00 2,311.00 10,074.39 209,061.86 906.72 .00 2,164.51 .00 8,074.68 311,262.85 10,347.04 .00 5,000.34	71.9% 59.8% 65.4% 70.7% 37.4% 76.9% 77.8% 72.9% .0% 38.3% 69.2% 100.0% 34.1% 62.5% 68.2% 76.6% 78.1% 64.0% 37.5% 9.3% 100.0% 84.5% 100.0% 98.7% 56.1% 63.0% 36.7% 69.1%
516200 CLERICAL PERSONNEL	22,906.00	.00	22,906.00	17,084.71	.00	5,821.29	74.6%

ACCOUNTS FOR: 141 GENERAL PURPOSE SCHOOL	ORIGINAL APPROP	TRANFRS/ ADJSTMTS	REVISED BUDGET	YTD EXPENDED	ENCUMBRANCES	AVAILABLE BUDGET	PCT USED
518700 OVERTIME PAY 520100 SOCIAL SECURITY 520400 STATE RETIREMENT 520600 LIFE INSURANCE 521200 EMPLOYER MEDICARE 521700 RETIREMENT-HYBRID STABILI	1,420.00 1,462.00 32.00 332.00 601.00	.00 .00 .00 .00 .00	.00 1,420.00 1,462.00 32.00 332.00 601.00	35.83 1,051.53 2,270.92 24.16 245.93 30.68	.00 .00 .00 .00 .00	-35.83 368.47 -808.92 7.84 86.07 570.32	100.0% 74.1% 155.3% 75.5% 74.1% 5.1%
TOTAL ALTERNATIVE INSTRUCT SUP	26,753.00	.00	26,753.00	20,743.76	.00	6,009.24	77.5%
72220 SPECIAL EDUCATION SUPPORT							
510500 SUPERVISOR/DIRECTOR 511700 CAREER LADDER PROGRAM 512400 PSYCHOLOGICAL PERSONNEL 516100 SECRETARY(S) 516200 CLERICAL PERSONNEL 518900 OTHER SALARIES & WAGES 519600 IN-SERVICE TRAINING 520100 SOCIAL SECURITY 520400 STATE RETIREMENT 520600 LIFE INSURANCE 521700 MEDICAL INSURANCE 521200 EMPLOYER MEDICARE 521700 RETIREMENT-HYBRID STABILI 532000 DUES AND MEMBERSHIPS 535500 TRAVEL 539900 OTHER CONTRACTED SERVICES 543500 OFFICE SUPPLIES 549900 OTHER SUPPLIES AND MATERI 552400 IN SERVICE/STAFF DEVELOPM	109,216.00 4,000.00 1,023,057.00 66,144.00 54,879.00 1,252,183.00 6,000.00 155,959.00 240,636.00 1,580.00 371,765.00 36,474.00 18,289.00 1,800.00 29,000.00 96,160.00 90,639.00 20,500.00	.00 .00 -146,232.00 .00 -132,001.00 .00 -17,778.00 -19,580.00 -297.00 -35,970.00 -4,158.00 -5,965.00 .00 50,000.00 .00 50,000.00	109,216.00 4,000.00 876,825.00 66,144.00 54,879.00 1,120,182.00 6,000.00 138,181.00 221,056.00 1,283.00 335,795.00 32,316.00 12,324.00 1,800.00 29,000.00 146,160.00 9,250.00 140,639.00 20,500.00	81,911.98 2,999.97 773,667.22 25,065.92 32,081.63 870,886.97 .00 105,832.63 166,080.15 1,154.00 277,720.45 24,751.19 14,322.96 .00 12,339.22 102,056.30 3,545.79 46,845.95 7,215.49	.00 .00 .00 .00 .00 .00 .00 .00 .00 .00	27,304.02 1,000.03 103,157.78 41,078.08 22,797.37 249,295.03 6,000.00 32,348.37 54,975.85 129.00 58,074.55 7,564.81 -1,998.96 1,800.00 16,660.78 19,095.70 5,641.21 90,802.82 8,084.51	75.0% 75.0% 88.2% 37.9% 58.5% 77.7% .0% 76.6% 75.1% 89.9% 82.7% 76.6% 116.2% .0% 42.5% 86.9% 39.0% 35.4% 60.6%
TOTAL SPECIAL EDUCATION SUPPOR	3,587,531.00	-261,981.00	3,325,550.00	2,548,477.82	33,261.23	743,810.95	77.6%
72230 VOCATIONAL EDUCATION SUPPORT							
510500 SUPERVISOR/DIRECTOR 516100 SECRETARY(S) 520100 SOCIAL SECURITY 520400 STATE RETIREMENT 520600 LIFE INSURANCE	84,042.00 19,684.00 6,431.00 11,673.00 59.00	26,060.00 .00 .00 .00	110,102.00 19,684.00 6,431.00 11,673.00 59.00	83,115.75 14,635.09 5,971.71 10,054.82 48.12	.00 .00 .00 .00	26,986.25 5,048.91 459.29 1,618.18 10.88	75.5% 74.4% 92.9% 86.1% 81.6%

ACCOUNTS FOR: 141 GENERAL PURPOSE SCHOOL	ORIGINAL APPROP	TRANFRS/ ADJSTMTS		YTD EXPENDED	ENCUMBRANCES	AVAILABLE BUDGET	PCT USED
520700 MEDICAL INSURANCE	13,886.00	.00	13,886.00	5,842.47	.00	8,043.53	42.1%
521200 EMPLOYER MEDICARE	1,504.00	.00	1,504.00	1,396.61	.00	107.39	92.9%
543500 OFFICE SUPPLIES	600.00	.00	600.00	26.00	.00	574.00	4.3%
552400 IN SERVICE/STAFF DEVELOPM	2,000.00	.00	2,000.00	515.81	.00	1,484.19	25.8%
TOTAL VOCATIONAL EDUCATION SUP	139,879.00	26,060.00	165,939.00	121,606.38	.00	44,332.62	73.3%
72250 TECHNOLOGY	· ··						
510500 SUPERVISOR/DIRECTOR	622,855.00	8,901.00	631,756.00	473,816.39	.00	157,939.61	75.0%
512000 COMPUTER PROGRAMMER(S)	329,055.00	1.00	329,056.00	246,791.34	.00	82,264.66	75.0%
514000 SALARY SUPPLEMENTS	10,000.00	.00	10,000.00	4,446.09	.00	5,553.91	44.5%
516100 SECRETARY(S)	42,001.00	.00	42,001.00	32,304.02	.00	9,696.98	76.9%
516800 TEMPORARY PERSONNEL	30,000.00	.00	30,000.00	14,221.57	.00	15,778.43	47.4%
518700 OVERTIME PAY	1,000.00	.00	1,000.00	264.01	.00	735.99	26.4%
518900 OTHER SALARIES & WAGES	155,922.00	38,329.00	194,251.00	148,482.05	.00	45,768.95	76.4%
520100 SOCIAL SECURITY	73,831.00	.00	73,831.00	54,563.21	.00	19,267.79	73.9%
520400 STATE RETIREMENT	157,594.00	.00	157,594.00	122,022.40	.00	35,571.60	77.4%
520600 LIFE INSURANCE	601.00	.00	601.00	504.96	.00	96.04	84.0%
520700 MEDICAL INSURANCE	130,544.00	.00	130,544.00	104,444.34	.00	26,099.66	80.0%
521200 EMPLOYER MEDICARE	17,267.00	.00	17,267.00	12,955.84	.00	4,311.16	75.0%
521700 RETIREMENT-HYBRID STABILI	2,532.00	.00	2,532.00	1,180.49	.00	1,351.51	46.6%
532000 DUES AND MEMBERSHIPS	1,215.00	.00	1,215.00	1,240.00	.00	-25.00	102.1%
535000 INTERNET CONNECTIVITY	616,300.00	.00	616,300.00	406,017.60	39,340.00	170,942.40	72.3%
535500 TRAVEL	46,650.00	.00	46,650.00	22,940.64	.00 95,200.80	23,709.36	49.2%
539900 OTHER CONTRACTED SERVICES 541100 DATA PROCESSING SUPPLIES	904,878.00 709,243.00	200,000.00 -100,000.00	1,104,878.00 609,243.00	694,659.72 338,690.24	38,160.01	315,017.48 232,392.75	71.5% 61.9%
541800 EQUIPMENT AND MACHINERY P	282,000.00	96,718.00	378,718.00	221,235.92	56.750.00	100,732.08	73.4%
542200 FOOD SUPPLIES	202,000.00	.00	225.00	1,685.43	.00	-1,460.43	73.4% 749. 1 %
543500 OFFICE SUPPLIES	1,500.00	.00	1,500.00	939.08	.00	560.92	62.6%
547000 CABLING	500,000.00	-100,000.00	400,000.00	221,980.94	109,162.20	68,856,86	82.8%
547100 CABEING 547100 SOFTWARE	1,645,078.00	.00	1,645,078.00	717,633.85	316,996.66	610,447.49	62.9%
549900 OTHER SUPPLIES AND MATERI	73,000.00	.00	73.000.00	.00	.00	73.000.00	.0%
552400 IN SERVICE/STAFF DEVELOPM	34,460.00	.00	34,460.00	5,821.02	.00	28,638.98	16.9%
570100 ADMINISTRATIVE EQUIPMENT	1,350.00	.00	1,350.00	.00	.00	1,350.00	.0%
570900 DATA PROCESSING EQUIPMENT	375,000.00	110,000.00	485,000.00	238,755.49	191.604.49	54,640.02	88.7%
579000 OTHER EQUIPMENT	17,100,000.00		17,490,959.00	1,035,952.52	13,161,972.50	3,293,033.98	81.2%
TOTAL TECHNOLOGY	23,864,101.00	644,908.00	24,509,009.00	5,123,549.16	14,009,186.66	5,376,273.18	78.1%

72260 ADULT EDUCATION SUPPORT

ACCOUNTS FOR: 141 GENERAL PURPOSE SCHOOL	ORIGINAL APPROP	TRANFRS/ ADJSTMTS	REVISED BUDGET	YTD EXPENDED	ENCUMBRANCES	AVAILABLE BUDGET	PCT USED
510500 SUPERVISOR/DIRECTOR	91,174.00	1.00	91,175.00	68,380.51	.00	22,794.49	75.0%
511700 CAREER LADDER PROGRAM	1,000.00	.00	1,000.00	749.97	.00	250.03	75.0%
512300 GUIDANCE PERSONNEL	30,800.00	.00	30,800.00	20,266.40	.00	10,533.60	65.8%
518900 OTHER SALARIES & WAGES	112,131.00	7,502.00	119,633.00	78,129.82	.00	41,503.18	65.3%
520100 SOCIAL SECURITY	14,577.00	.00	14,577.00	10,155.56	.00	4,421.44	69.7%
520400 STATE RETIREMENT	23,307.00	.00	23,307.00	14,425.33	.00	8,881.67	61.9%
520600 LIFE INSURANCE	130.00	.00	130.00	99.36	.00	30.64	76.4%
520700 MEDICAL INSURANCE	13,069.00	1,746.00	14,815.00	11,522.56	.00	3,292,44	77.8%
521200 EMPLOYER MEDICARE	3,410.00	.00	3,410.00	2.375.10	.00	1,034.90	69.7%
521700 RETIREMENT-HYBRID STABILI	937.00	.00	937.00	672.21	.00	264.79	71.7%
TOTAL ADULT EDUCATION SUPPORT	290,535.00	9,249.00	299,784.00	206,776.82	.00	93,007.18	69.0%
72310 BOARD OF EDUCATION							
511800 SECRETARY TO BOARD	26,573.00	.00	26,573.00	24,387.25	.00	2,185.75	91.8%
519100 BOARD & COMMITTEE MEMB FE	44.000.00	.00	44,000.00	33.350.00	.00	10,650.00	75.8%
520100 SOCIAL SECURITY	4,376.00	.00	4,376.00	2,844.89	.00	1,531.11	65.0%
520400 STATE RETIREMENT	8.375.00	.00	8.375.00	3,129.50	.00	5,245.50	37.4%
520600 LIFE INSURANCE	16.00	.00	16.00	12.50	.00	3.50	78.1%
520700 MEDICAL INSURANCE	6,944.00	.00	6,944.00	5,168.32	.00	1,775.68	74.4%
520900 DISABILITY INSURANCE	611,500.00	.00	611,500.00	420,696.55	.00	190,803.45	68.8%
521000 UNEMPLOYMENT COMPENSATION	70,000.00	.00	70,000.00	15,951.59	.00	54,048.41	22.8%
521200 EMPLOYER MEDICARE	1,023.00	.00	1,023.00	811.81	.00	211.19	79.4%
529900 OTHER FRINGE BENEFITS	699,988.00	.00	699,988.00	494.054.08	.00	205.933.92	70.6%
530500 AUDIT SERVICES	82,500.00	.00	82,500.00	82,500.00	.00	.00	100.0%
532000 DUES AND MEMBERSHIPS	30,300.00	-8,000.00	22,300.00	21,053.00	.00	1,247.00	94.4%
533100 LEGAL SERVICES	125,000.00	66,000.00	191,000.00	99,528.84	.00	91,471.16	52.1%
539900 OTHER CONTRACTED SERVICES	.00	10,250.00	10,250.00	5,125.00	5,125.00	.00	100.0%
550600 LIABILITY INSURANCE	254,723.00	79,041.00	333,764.00	333,764.00	.00	.00	100.0%
550800 PREMIUMS ON CORP SURETY B	3,771.00	215.00	3,986.00	3,986.00	.00	.00	100.0%
551000 TRUSTEE'S COMMISSION	1,390,000.00	.00	1.390.000.00	1.101.985.08	.00	288,014.92	79.3%
551300 WORKER'S COMP INSURANCE	250,000.00	-80.000.00	170.000.00	109,487.59	.00	60.512.41	64.4%
551500 LIABILITY CLAIMS	250,000.00	-30.250.00	219,750.00	198,458.35	.00	21.291.65	90.3%
551600 OTHER SELF-INSURED CLAIMS	100,000.00	100,000.00	200,000.00	141.712.39	7.700.00	50.587.61	74.7%
552400 IN SERVICE/STAFF DEVELOPM	17,000.00	8,000.00	25,000.00	17,929.35	.00	7,070.65	71.7%
553300 CRIMINAL INVEST OF APPLIC	94,605.00	.00	94,605.00	41,675.35	51,397.00	1,532.65	98.4%
559900 OTHER CHARGES	75,500.00	62,000.00	137,500.00	42,432.30	.00	95,067.70	30.9%
TOTAL BOARD OF EDUCATION	4,146,194.00	207,256.00	4,353,450.00	3,200,043.74	64,222.00	1,089,184.26	75.0%

72320 DIRECTOR OF SCHOOLS

ACCOUNTS FOR: 141 GENERAL PURPOSE SCHOOL	ORIGINAL APPROP	TRANFRS/ ADJSTMTS	REVISED BUDGET	YTD EXPENDED	ENCUMBRANCES	AVAILABLE BUDGET	PCT USED
\$10100 DIRECTOR OF SCHOOLS \$10300 ASSISTANT \$11700 CAREER LADDER PROGRAM \$13700 EDUCATION MEDIA PERSONNEL \$16100 SECRETARY(S) \$16200 CLERICAL PERSONNEL \$16800 TEMPORARY PERSONNEL \$18700 OVERTIME PAY \$18900 OTHER SALARIES & WAGES \$20100 SOCIAL SECURITY \$20400 STATE RETIREMENT \$20600 LIFE INSURANCE \$20700 MEDICAL INSURANCE \$21200 EMPLOYER MEDICARE \$21200 EMPLOYER MEDICARE \$21700 RETIREMENT-HYBRID STABILI \$30200 ADVERTISING \$32000 DUES AND MEMBERSHIPS \$34800 POSTAL CHARGES \$35500 TRAVEL \$39900 OTHER CONTRACTED SERVICES \$41400 DUPLICATING SUPPLIES \$42200 FOOD SUPPLIES \$43700 OFFICE SUPPLIES \$43700 PERIODICALS \$49900 OTHER SUPPLIES AND MATERI \$52400 IN SERVICE/STAFF DEVELOPM \$70100 ADMINISTRATIVE EQUIPMENT	200.00 374,935.00 72,543.00 128,787.00 574.00 152,518.00 16,967.00 10,283.00 500.00 14,926.00 4,000.00 4,000.00 4,000.00 3,060.00 6,350.00 516.00 8,200.00 44,978.00 1,500.00 10,871.00	1.00 .00 .00 .12.00 .00 -39,292.00 100.00 .00 .00 .00 .00 .00 .00 .00	191,835.00 123,657.00 1,000.00 129,922.00 129,363.00 176,864.00 3,100.00 200.00 374,942.00 72,543.00 128,787.00 161,966.00 10,283.00 500.00 15,426.00 45,000.00 4,000.00 80,300.00 45,000.00 3,060.00 7,450.00 61,966.00 7,450.00 15,426.00 45,000.00 15,426.00 45,000.00 15,426.00 45,000.00 15,426.00	139,673.33 92,742.71 .00 98,361.19 73,092.56 131,352.38 3,040.70 .00 272,766.70 44,689.43 84,350.35 389.43 125,718.44 11,218.36 6,980.58 .00 14,116.92 17,342.69 1,066.02 41,089.68 13,306.78 60.00 3,622.97 580.88 161.11 21,096.25 1,477.56 9,160.23 1,207,457.25	.00 .00 .00 .00 .00 .00 .00 .00 .00 .00	52,161.67 30,914.29 1,000.00 31,560.81 56,270.44 45,511.62 59.30 200.00 102,175.30 27,853.57 44,436.65 184.57 36,247.56 5,748.64 3,302.42 .00 1,309.08 27,657.31 2,933.98 36,210.32 14,152.07 3,000.00 3,615.17 -64.88 8,038.89 23,881.75 22.44 1,671.77	72.8% 75.0% .0% 75.7% 56.5% 98.1% .0% 72.7% 61.6% 67.8% 77.6% 66.1% 67.9% 100.0% 91.5% 38.5% 26.7% 54.9% 68.6% 2.0% 51.5% 112.6% 2.0% 98.5% 84.6%
72410 OFFICE OF THE PRINCIPAL	1,010,320.00	20,124.00	1,700,004.00	1,207,437.23	21,252.01	300,034.74	08.7%
510400 PRINCIPALS 511700 CAREER LADDER PROGRAM	1,980,829.00 5,852,029.00	51,072.00 .00 .00 149,216.00 48,368.00 3,000.00 12,250.00 20,215.00	4,191,699.00 23,000.00 1,980,829.00 6,001,245.00 2,820,110.00 5,000.00 928,004.00 1,696,732.00 9,522.00	3,145,071.21 16,332.86 1,441,279.80 4,368,748.80 2,056,547.62 2,066.44 649,291.90 1,238,756.48 7,394.76	.00 .00 .00 .00 .00 .00 .00	1,046,627.79 6,667.14 539,549.20 1,632,496.20 763,562.38 2,933.56 278,712.10 457,975.52 2,127.24	75.0% 71.0% 72.8% 72.8% 72.9% 41.3% 70.0% 73.0% 77.7%

ACCOUNTS FOR: 141 GENERAL PURPOSE SCHOOL	ORIGINAL APPROP	TRANFRS/ ADJSTMTS	REVISED BUDGET	YTD EXPENDED	ENCUMBRANCES	AVAILABLE BUDGET	PCT USED
520700 MEDICAL INSURANCE 521200 EMPLOYER MEDICARE 521700 RETIREMENT-HYBRID STABILI 532000 DUES AND MEMBERSHIPS 539900 OTHER CONTRACTED SERVICES 552400 IN SERVICE/STAFF DEVELOPM 570100 ADMINISTRATIVE EQUIPMENT	2,898,936.00 214,168.00 21,025.00 9,000.00 20,355.00 39,000.00 32,000.00	.00 2,865.00 .00 .00 .00 .00	2,898,936.00 217,033.00 21,025.00 9,000.00 20,355.00 39,000.00 32,000.00	2,284,221.46 151,850.49 15,982.03 8,950.00 20,352.80 38,375.00 11,942.00	.00 .00 .00 .00 .00 .00	614,714.54 65,182.51 5,042.97 50.00 2.20 625.00 20,058.00	78.8% 70.0% 76.0% 99.4% 100.0% 98.4% 37.3%
TOTAL OFFICE OF THE PRINCIPAL	20,606,504.00	286,986.00	20,893,490.00	15,457,163.65	.00	5,436,326.35	74.0%
72510 FISCAL SERVICES							
510500 SUPERVISOR/DIRECTOR 511900 ACCOUNTANTS/BOOKKEEPERS 518700 OVERTIME PAY 518900 OTHER SALARIES & WAGES 520100 SOCIAL SECURITY 520400 STATE RETIREMENT 520600 LIFE INSURANCE 520700 MEDICAL INSURANCE 521200 EMPLOYER MEDICARE 521200 EMPLOYER MEDICARE 521700 RETIREMENT-HYBRID STABILI 530200 ADVERTISING 530600 BANK CHARGES 532000 DUES AND MEMBERSHIPS 533600 MAINT/REPAIR SRVCS- EQUIP 535500 TRAVEL 539900 OTHER CONTRACTED SERVICES 542200 FOOD SUPPLIES 543500 OFFICE SUPPLIES 543500 OFFICE SUPPLIES 552400 IN SERVICE/STAFF DEVELOPM 570100 ADMINISTRATIVE EQUIPMENT	556,668.00 1,069,623.00 2,700.00 314,583.00 120,500.00 253,233.00 1,044.00 346,638.00 28,182.00 5,958.00 210.00 36,675.00 1,858.00 2,000.00 2,000.00 34,299.00 17,700.00 33,696.00 5,300.00 500.00	.00 .00 .00 .00 .00 .00 .00 .00 .00 .00	\$56,668.00 1,069,623.00 2,700.00 314,583.00 120,500.00 253,233.00 1,044.00 351,286.00 28,182.00 5,958.00 210.00 36,675.00 1,858.00 2,000.00 2,000.00 39,199.00 180.00 17,700.00 33,696.00 5,300.00	406,921.55 812,790.05 1,357.33 219,463.20 84,265.25 178,211.17 794.02 266,272.95 19,707.14 5,409.26 .00 7,393.88 1,555.00 1,092.26 54,500.03 72.29 12,534.60 12,471.00 4,692.44 474.39	.00 .00 .00 .00 .00 .00 .00 .00 .00 .00	149,746.45 256,832.95 1,342.67 95,119.80 36,234.75 75,021.83 249.98 85,013.05 8,474.86 548.74 210.00 29,281.12 303.00 500.00 907.74 -15,301.03 107.71 5,075.97 21,225.00 607.56 25.61	73.1% 76.0% 50.3% 69.8% 69.9% 70.4% 75.8% 69.9% 20.2% 83.7% 54.6% 139.0% 40.2% 71.3% 37.0% 88.5% 94.9%
TOTAL FISCAL SERVICES	2,832,047.00	9,548.00	2,841,595.00	2,089,977.81	89.43	751,527.76	73.6%
72520 HUMAN RESOURCES	·····						
510500 SUPERVISOR/DIRECTOR 516100 SECRETARY(S)	587,308.00 758,845.00	.00 2,538.00	587,308.00 761,383.00	416,971.90 580,741.75	.00 .00	170,336.10 180,641.25	71.0% 76.3%

ACCOUNTS FOR: 141 GENERAL PURPOSE SCHOOL	ORIGINAL APPROP	TRANFRS/ ADJSTMTS	REVISED BUDGET	YTD EXPENDED	ENCUMBRANCES	AVAILABLE BUDGET	PCT USED
518700 OVERTIME PAY 518900 OTHER SALARIES & WAGES 519900 OTHER PER DIEM & FEES 520100 SOCIAL SECURITY 520400 STATE RETIREMENT 520600 LIFE INSURANCE 520700 MEDICAL INSURANCE 521200 EMPLOYER MEDICARE 521700 RETIREMENT-HYBRID STABILI 530200 ADVERTISING 532000 DUES AND MEMBERSHIPS 535500 TRAVEL 539900 OTHER CONTRACTED SERVICES 542200 FOOD SUPPLIES 543500 OFFICE SUPPLIES 549900 OTHER SUPPLIES AND MATERI 552400 IN SERVICE/STAFF DEVELOPM 570100 ADMINISTRATIVE EQUIPMENT	6,000.00 60,000.00 567,000.00 122,707.00 245,588.00 732.00 276,418.00 28,698.00 3,184.00 6,000.00 2,930.00 29,700.00 78,400.00 200.00 15,000.00 30,000.00 33,650.00 800.00 180,000.00	100.00 5,000.00 -13,000.00 -806.00 -1,382.00 -00 -189.00 -00 -00 -00 -00 -00 -00 -00 -00 -00	6,100.00 65,000.00 554,000.00 121,901.00 244,206.00 732.00 276,418.00 6,000.00 2,930.00 29,700.00 93,400.00 15,000.00 33,650.00 800.00 180,000.00	3,358.91 .00 368,777.69 80,322.07 157,809.94 578.94 192,543.14 19,023.33 6,245.84 1,887.72 1,867.50 6,089.34 34,803.84 117.05 5,006.92 11,743.01 15,220.51 785.46 124,805.06	.00 .00 .00 .00 .00 .00 .00 .00 .00 .00	2,741.09 65,000.00 185,222.31 41,578.93 86,396.06 153.06 83,874.86 9,485.67 -3,061.84 4,112.28 1,062.50 23,610.66 47,664.82 82.95 9,650.63 17,214.82 18,429.49 14.54 50,825.29	55.1% .0% 66.6% 65.9% 64.6% 79.1% 69.7% 196.2% 31.5% 63.7% 20.5% 49.0% 58.5% 35.7% 42.6% 45.2% 98.2% 71.8%
TOTAL HUMAN RESOURCES	3,033,160.00	7,261.00	3,040,421.00	2,028,699.92	16,685.61	995,035.47	67.3%
72610 OPERATION OF PLANT							
510500 SUPERVISOR/DIRECTOR 514000 SALARY SUPPLEMENTS 514100 FOREMEN 516100 SECRETARY(S) 516600 CUSTODIAL PERSONNEL 516800 TEMPORARY PERSONNEL 518700 OVERTIME PAY 518900 OTHER SALARIES & WAGES 520100 SOCIAL SECURITY 520400 STATE RETIREMENT 520600 LIFE INSURANCE 520700 MEDICAL INSURANCE 521200 EMPLOYER MEDICARE 521700 RETIREMENT-HYBRID STABILI 532000 DUES AND MEMBERSHIPS 532200 EVALUATION AND TESTING 532900 LAUNDRY SERVICE	384,546.00 40,154.00 102,386.00 37,335.00 5,512,959.00 7,800.00 10,000.00 333,701.00 398,592.00 771,022.00 6,817.00 1,838,007.00 93,217.00 42,881.00 150.00 20,000.00 54,800.00 12,000.00	.00 .00 .00 .00 .00 15,000.00 20,000.00 .00 .00 .00 .00 .00 .00	384,546.00 40,154.00 102,386.00 37,335.00 5,512,959.00 22,800.00 30,000.00 333,701.00 398,592.00 771,022.00 6,817.00 1,838,007.00 93,217.00 42,881.00 150.00 20,000.00 62,800.00 12,000.00	267,033.13 23,593.67 59,526.20 27,360.00 4,048,954.87 12,784.62 29,019.98 203,289.16 269,580.16 542,928.67 4,899.35 1,359,071.85 63,046.94 28,765.46 9,686.50 25,302.15 2,921.25	.00 .00 .00 .00 .00 .00 .00 .00 .00 .00	117,512.87 16,560.33 42,859.80 9,975.00 1,464,004.13 10,015.38 980.02 130,411.84 129,011.84 228,093.33 1,917.65 478,935.15 30,170.06 14,115.54 150.00 6,000.00 9,479.36 9,078.75	69. 4% 58. 8% 58. 1% 73. 3% 73. 4% 56. 1% 96. 7% 60. 9% 67. 6% 71. 9% 73. 9% 67. 6% 67. 1% 0% 70. 0% 84. 9% 24. 3%

ACCOUNTS FOR: 141 GENERAL PURPOSE SCHOOL	ORIGINAL APPROP	TRANFRS/ ADJSTMTS		YTD EXPENDED	ENCUMBRANCES	AVAILABLE BUDGET	PCT USED
541000 CUSTODIAL SUPPLIES 541500 ELECTRICITY 542000 FERTILIZER, LIME, AND SEE 542200 FOOD SUPPLIES 542300 FUEL OIL 542500 GASOLINE 543400 NATURAL GAS 543500 OFFICE SUPPLIES 545400 WATER AND SEWER	385,494.00 5,929,320.00 76,260.00 898.00 20,000.00 10,000.00 596,200.00 8,000.00 798,480.00 35,000.00 41,300.00	.00 .00 50,000.00 2,594.00 .00 .00 .00 .00 .00 .00 .00 .00 .00	500.00 130,000.00 580,000.00 388,088.00 5,929,320.00 898.00 20,000.00 10,000.00 596,200.00 8,000.00 798,480.00 35,000.00 474,094.00 5,900.00 700,000.00	00 61,052.90 342,517.04 373,423.81 3,913,281.94 70,000.00 456.51 .00 7,605.08 162,121.36 1,850.98 556,194.23 14,032.20 2,414.82 474,094.00 150.71 214,861.93 14,357.19	.00 48,947.10 46,568.50 3,268.09 .00 .00 .00 .00 .00 .00 494.85 .00 .00 .00 .00 .00 .00 .00 .00 .00 .0	500.00 20,000.00 190,914.46 11,396.10 2,016,038.06 6,260.00 441.49 20,000.00 2,394.92 434.078.64 5,654.17 242.285.77 20,967.80 38,885.18 .00 5,749.29 356,382.47 37,533.58	.0% 84.6% 67.1% 97.1% 66.0% 91.8% 50.8% -0% 76.1% 27.2% 29.3% 69.7% 40.1% 5.8% 100.0% 49.1% 45.6%
TOTAL OPERATION OF PLANT	19,383,861.00	188,546.00	19,572,407.00	13,186,178.66	277,475.36	6,108,752.98	68.8%
72620 MAINTENANCE OF PLANT 510500 SUPERVISOR/DIRECTOR 514100 FOREMEN 516100 SECRETARY(S) 516700 MAINTENANCE PERSONNEL 516800 TEMPORARY PERSONNEL 518700 OVERTIME PAY 520100 SOCIAL SECURITY 520400 STATE RETIREMENT 520600 LIFE INSURANCE 520700 MEDICAL INSURANCE 521200 EMPLOYER MEDICARE 521700 RETIREMENT-HYBRID STABILI 530700 COMMUNICATION 532000 DUES AND MEMBERSHIPS 532900 LAUNDRY SERVICE 533500 REPAIR SERVICES-BUILDINGS 533600 MAINT/REPAIR SRVCS- EQUIP 533800 MAINT/REPAIR SRVCS- VEHIC	23,223.00 4,000.00 187,893.00 374,609.00 2,115.00 737,096.00 43,943.00 16,035.00 586,837.00 500.00	1.00 .00 .00 .00 .00 .00 .00 .00 .00 .00	89,186.00 77,992.00 86,634.00 2,749,514.00 23,223.00 4,000.00 187,893.00 374,609.00 2,115.00 737,096.00 43,943.00 16,035.00 586,837.00 500.00 17,300.00 50,000.00 278,500.00 10,000.00 4,200.00	66,888.76 58,493.99 66,640.04 2,071,983.89 4,000.00 26.93 131,549.96 279,884.27 1,642.20 579,056.62 30,765.71 9,761.11 387,839.56 135.00 8,514.02 2,167.00 121,388.16 9,118.30 1,245.36	.00 .00 .00 .00 .00 .00 .00 .00 .00 .00	22,297.24 19,498.01 19,993.96 677,530.11 19,223.00 3,973.07 56,343.04 94,724.73 472.80 158,039.38 13,177.29 6,273.89 172,339.44 365.00 5,800.00 47,833.00 157,111.84 881.70 2,954.64	75.0% 75.0% 76.9% 75.4% 17.2% .7% 70.0% 74.7% 77.6% 78.6% 70.0% 60.9% 70.6% 27.0% 64.3% 43.6% 91.2% 29.7%

ACCOUNTS FOR: 141 GENERAL PURPOSE SCHOOL	ORIGINAL APPROP	TRANFRS/ ADJSTMTS	REVISED BUDGET	YTD EXPENDED	ENCUMBRANCES	AVAILABLE BUDGET	PCT USED
539900 OTHER CONTRACTED SERVICES 542200 FOOD SUPPLIES 542500 GASOLINE 543300 LUBRICANTS 543500 OFFICE SUPPLIES 545000 TIRES AND TUBES 545300 VEHICLE PARTS 546800 CHEMICALS 549900 OTHER SUPPLIES AND MATERI 551100 VEHICLE AND EQUIP INSURAN 552400 IN SERVICE/STAFF DEVELOPM 570800 COMMUNICATION EQUIPMENT 571700 MAINTENANCE EQUIPMENT	1,001,390.00 288.00 175,000.00 3,500.00 3,000.00 18,000.00 60,000.00 50,000.00 971,500.00 66,166.00 10,000.00 3,000.00 236,500.00	-41,611.00 .00 .00 .00 .00 .00 .00 .00 -7,083.00 .00 41,611.00	959,779.00 288.00 175,000.00 3,500.00 3,000.00 18,000.00 50,000.00 971,500.00 59,083.00 10,000.00 3,000.00 278,111.00	220,003.03 229.64 102,996.94 .00 1,697.48 .00 1,981.35 38,087.04 599,578.00 59,083.00 4,930.60 2,110.03 194,407.04	67,460.18 .00 .00 .00 .45.92 .00 .00 .00 54,770.62 .00 4,600.00 .00 72,135.30	672,315.79 58.36 72,003.06 3,500.00 1,256.60 18,000.00 58,018.65 11,912.96 317,151.38 .00 469.40 889.97 11,568.66	30.0% 79.7% 58.9% .0% 58.1% .0% 3.3% 76.2% 67.4% 100.0% 95.3% 70.3% 95.8%
TOTAL MAINTENANCE OF PLANT	7,932,920.00	-2,082.00	7,930,838.00	5,056,205.03	228,656.00	2,645,976.97	66.6%
73400 EARLY CHILDHOOD EDUCATION							
511600 TEACHERS 516300 EDUCATIONAL ASSISTANTS 516800 TEMPORARY PERSONNEL 518700 OVERTIME PAY 518900 OTHER SALARIES & WAGES 519500 SUBSTITUTE TEACHERS CERTI 519800 SUB TEACHERS NON-CERTIFIE 520100 SOCIAL SECURITY 520400 STATE RETIREMENT 520600 LIFE INSURANCE 520700 MEDICAL INSURANCE 521700 RETIREMENT-HYBRID STABILI 535500 TRAVEL 539900 OTHER CONTRACTED SERVICES 542900 INSTRUCTIONAL SUPP & MATE 552400 IN SERVICE/STAFF DEVELOPM 572200 REGULAR INSTRUCTION EQUIP	1,098,637.00 480,569.00 .00 450.00 207,528.00 28,400.00 24,300.00 114,074.00 183,953.00 1,931.00 453,710.00 26,680.00 10,343.00 1,000.00 .00 15,000.00 .00	115,228.00 35,301.00 .00 .00 .00 .00 .00 9,333.00 16,350.00 149.00 21,834.00 2,183.00 .00 .00 .00 .00 .00 .00	1,213,865.00 515,870.00 .00 .450.00 207,528.00 28,400.00 24,300.00 123,407.00 200,303.00 2,080.00 475,544.00 28,863.00 10,343.00 1,000.00 22,500.00 6,000.00 12,500.00	671,754.84 289,164.10 11,725.74 .00 142,720.53 1,278.87 7,877.28 64,946.47 114,452.77 1,266.24 307,020.55 15,202.90 6,052.73 514.93 345.45 11,093.61 4,655.58 11,336.16	.00 .00 .00 .00 .00 .00 .00 .00 .00 .00	542,110.16 226,705.90 -11,725.74 450.00 64,807.47 27,121.13 16,422.72 58,460.53 85,850.23 813.76 168,523.45 13,660.10 4,290.27 485.07 -345.45 11,406.39 1,344.42 1,163.84	55.3% 56.1% 100.0% .0% 68.8% 4.5% 32.4% 52.6% 57.1% 60.9% 64.6% 52.7% 58.5% 51.5% 100.0% 49.3% 77.6% 90.7%
TOTAL EARLY CHILDHOOD EDUCATIO	2,652,575.00	220,378.00	2,872,953.00	1,661,408.75	.00	1,211,544.25	57.8%

82130 PRINCIPAL ON NOTES

ACCOUNTS FOR: 141 GENERAL PURPOSE SCHOOL	ORIGINAL APPROP	TRANFRS/ ADJSTMTS	REVISED BUDGET	YTD EXPENDED	ENCUMBRANCES	AVAILABLE BUDGET	PCT USED
561000 PRINCIPAL ON LEASE	5,820,435.00	205,000.00	6,025,435.00	4,858,394.49	322,725.00	844,315.51	86.0%
TOTAL PRINCIPAL ON NOTES	5,820,435.00	205,000.00	6,025,435.00	4,858,394.49	322,725.00	844,315.51	86.0%
82230 INTEREST ON NOTES							
560400 INTEREST ON NOTES 561100 INTEREST ON LEASE	24,375.00 369,789.00	.00	24,375.00 369,789.00		.00	24,375.00 297,385.53	.0% 19.6%
TOTAL INTEREST ON NOTES	394,164.00	.00	394,164.00	72,403.47	.00	321,760.53	18.4%
99100 TRANSFERS OUT							
562000 DEBT SRVC CONTRIB TO PRIM	531,456.00	.00	531,456.00	.00	.00	531,456.00	. 0%
TOTAL TRANSFERS OUT	531,456.00	.00	531,456.00	.00	.00	531,456.00	. 0%
TOTAL GENERAL PURPOSE SCHOOL	315,161,261.00	3,951,961.00	319,113,222.00	207,199,754.56	15,324,654.25	96,588,813.19	69.7%

Federal Projects Fund Balance Sheet For the Period Ending March 31, 2020

Assets: Cash on Deposit w/Trustee Accounts Receivable Due From Other Governments Due From Other Funds Prepaid Expenses		1,064,193.34 245.31 - - -	
Total Assets			1,064,438.65
Estimated Revenues Less Revenues Rec'd to Date Estimated Revenues not Received		22,694,917.20 (12,730,032.77)	9,964,884.43
Total Debits			11,029,323.08
Liabilities: Accounts Payable Accrued Payroll Payroll Deductions Due to Primary Government Due to Other Funds		526.00 182.838.52 1,160.32	
Total Liabilities			184,524.84
Appropriations From Estimated Revenues From Estimated Reserves Total Appropriations Less Expenditures Less Encumbrances Total Expenditures & Encumbrances	22,694,917.20 155,506.27 (13,005,625.23) (352,619.44)	22,850,423,47 (13,358,244.67)	
Unencumbered Budget Balance			9,492,178.80
Reserves: Reserve for Encumbrances - Current Year Reserve for Encumbrances - Prior Year Committed for Education		352,619.44 1,000,000.00	
Restricted for Education 6/30/19 Less Appropriations Plus Adjustments	155,506.27 (155,506.27)		
Estimated Reserve 6/30/20 Total Reserves			1,352,619.44
Total Credits			11,029,323.08

Federal Projects Fund Cash Reconcilement March 31, 2020

Cash on Deposit with Trustee	1,600,621.53	
Plus Receipts for Month	1,565,790.64	
Total Available Funds	3,166,412.17	
Less Cash Disbursements:		
Warrants Issued Wire Transfers	(644,545.85) (1,458,072.98)	
Total Cash Disbursements	(2,102,618.83)	
Plus Voided Checks	400.00	
Book Balance		1,064,193.34
Plus Outstanding Warrants Plus Payroll Not Posted by Trustee		35,291.09
Plus Wire Transfers in Transit Less Adjustments Between Funds		502,392.78
Trustee's Report Balance		1,601,877.21

05/07/2020 09:21 MUNISReports |CLARKSVILLE-MONTGOMERY CO. SCHOOL SYSTEM |YTD BUDGET REPORT 3-31-20 REVENUES |P 3 |glytdbud

ACCOUNTS FOR: 142 SCHOOL FEDERAL PROJECTS	ORIGINAL ESTIM REV	ESTIM REV ADJSTMTS	REVISED EST REV	ACTUAL YTD REVENUE	REMAINING REVENUE	PCT COLL
00000 NON CHARGE						
46590 OTHER STATE EDUCATION FUND 46981 SAFE SCHOOLS 47131 VOCAT ED-BASIC GRANTS TO S 47141 ESEA TITLE I 47143 EDUCATION OF THE HANDICAPP 47145 SPECIAL ED PRESCHOOL GRANT 47146 ENGLISH LANGUAGE ACQUISIIT 47149 EDUCATION FOR HOMELESS 47189 EISENHOWER PROFESS DEVGRAN 47590 OTHER FEDERAL THROUGH STAT 47990 OTHER DIRECT FEDERAL 49800 OPERATING TRANSFERS	2,017,956.00 .00 476,229.00 7,986,268.00 6,801,528.00 114,737.00 119,020.00 65,000.00 1,138,261.00 750,666.00 1,793,187.00 1,000,000.00	-1,862,956.00 1,710,138.53 209,755.14 559,317.60 53,056.29 6,938.38 14.65 46,186.92 95,607.15 -18,996.34 -366,997.12	155,000.00 1,710,138.53 685,984.14 8,545,585.60 6,854,584.29 121,675.38 119,034.65 111,186.92 1,233,868.15 731,669.66 1,426,189.88 1,000,000.00	116,026.62 529,255.53 301,594.73 4,664,410.85 4,988,364.99 62,820.26 74,416.75 66,324.63 665,545.14 399,057.22 862,216.05	38,973.38 1,180,883.00 384,389.41 3,881,174.75 1,866,219.30 58,855.12 44,617.90 44,862.29 568,323.01 332,612.44 563,973.83 1,000,000.00	74.9% 30.9% 44.0% 54.6% 72.8% 51.6% 62.5% 59.7% 53.9% 54.5% 60.5%
TOTAL NON CHARGE	22,262,852.00	432,065.20	22,694,917.20	12,730,032.77	9,964,884.43	56.1%
TOTAL SCHOOL FEDERAL PROJECTS	22,262,852.00	432,065.20	22,694,917.20	12,730,032.77	9,964,884.43	56.1%
TOTAL REVENUES	22,262,852.00	432,065.20	22,694,917.20	12,730,032.77	9,964,884.43	

ACCOUNTS FOR: 142 SCHOOL FEDERAL PROJECTS	ORIGINAL APPROP	TRANFRS/ ADJSTMTS	REVISED BUDGET	YTD EXPENDED	ENCUMBRANCES	AVAILABLE BUDGET	PCT USED
71100 REGULAR INSTRUCTION PROGRAM							
511600 TEACHERS 514000 SALARY SUPPLEMENTS 516300 EDUCATIONAL ASSISTANTS 518900 OTHER SALARIES & WAGES 519500 SUBSTITUTE TEACHERS CERTI 519800 SUB TEACHERS NON-CERTIFIE 520100 SOCIAL SECURITY 520400 STATE RETIREMENT 520600 LIFE INSURANCE 520700 MEDICAL INSURANCE 521200 EMPLOYER MEDICARE 539900 OTHER CONTRACTED SERVICES 542900 INSTRUCTIONAL SUPP & MATE 544900 TEXTBOOKS - BOUND 547100 SOFTWARE 549900 OTHER SUPPLIES AND MATERI 559900 OTHER CHARGES 572200 REGULAR INSTRUCTION EQUIP	1,697,726.00 728,700.00 473,637.00 47,500.00 107,500.00 158,500.00 199,240.00 341,196.00 2,222.00 463,924.00 46,598.00 5,200.00 419,300.00 15,000.00 20,000.00 66,000.00	-23,551.00 -115,968.27 251,114.00 74,567.48 -29,226.62 -12,245.10 21,855.50 43,333.53 256.00 42,447.22 4,386.19 5,167.94 22,259.11 -00 24,297.00 -00 500.00 -11,320.30 297,872.68	1,674,175.00 612,731.73 724,751.00 122,067.48 78,273.38 146,254.90 221,095.50 384,529.53 2,478.00 506,371.22 50,984.19 10,367.94 441,559.11 15,000.00 24,297.00 20,000.00 500.00 54,679.70 5,090,115.68	1,057,423.90 343,894.00 481,643.16 65,296.19 47,991.27 140,776.46 124,313.37 182,847.47 1,753.06 382,337.56 29,415.54 4,296.99 216,841.96 2,204.30 19,977.00 .00 44,064.24 3,145,076.47	.00 .00 .00 .00 .00 .00 .00 .00 .00 .00	616,751.10 268,837.73 243,107.84 56,771.29 30,282.11 5,478.44 96,782.13 201,682.06 724.94 124,036.65 4,030.95 156,342.07 12,795.70 4,320.00 20,000.00 500.00 10,576.47 1,874,585.14	63.2% 56.1% 66.5% 53.5% 61.3% 96.3% 70.7% 75.5% 77.7% 61.1% 64.6% 14.7% 82.2% .0% .0% 80.7%
71200 SPECIAL EDUCATION PROGRAM						, ,	
511600 TEACHERS 516300 EDUCATIONAL ASSISTANTS 517100 SPEECH THERAPISTS 518700 OVERTIME PAY 518900 OTHER SALARIES & WAGES 519500 SUBSTITUTE TEACHERS CERTI 519800 SUB TEACHERS NON-CERTIFIE 520100 SOCIAL SECURITY 520400 STATE RETIREMENT 520600 LIFE INSURANCE 520700 MEDICAL INSURANCE 521200 EMPLOYER MEDICARE 531200 CONTRACTS W/ PRIVATE AGEN 539900 OTHER CONTRACTED SERVICES 542900 INSTRUCTIONAL SUPP & MATE	254,281.00 2,073,911.00 64,781.00 .00 .00 26,500.00 21,300.00 151,328.00 300,621.00 3,844.00 598,327.00 35,392.00 5,000.00 12,000.00 41,618.00	571.00 -677,456.00 .00 .00 2,000.00 -18,330.00 -13,130.00 1,418.08 2,528.00 36.00 7,224.00 32.93 144,902.00 -6,266.75 -11,537.42	254,852.00 1,396,455.00 64,781.00 .00 2,000.00 8,170.00 152,746.08 303,149.00 3,880.00 605,551.00 35,724.93 149,902.00 5,733.25 30,080.58	168,724.33 1,487,329.25 43,190.02 185.28 .00 732.50 1,444.04 95,849.44 187,049.63 2,777.39 455,929.30 22,424.38 84,094.80 2,875.00 21,920.27	.00 .00 .00 .00 .00 .00 .00 .00 .00 .00	86,127.67 -90,874.25 21,590.98 -185.28 2,000.00 7,437.50 6,725.96 56,896.64 116,099.37 1,102.61 149,621.70 13,300.55 22,669.00 2,858.25 5,244.15	66.2% 106.5% 66.7% 100.0% .0% 9.0% 17.7% 62.8% 61.7% 71.6% 75.3% 62.8% 84.9% 50.1% 82.6%

ACCOUNTS FOR: 142 SCHOOL FEDERAL PROJECTS	ORIGINAL APPROP	TRANFRS/ ADJSTMTS	REVISED BUDGET	YTD EXPENDED	ENCUMBRANCES	AVAILABLE BUDGET	PCT USED
549900 OTHER SUPPLIES AND MATERI 559900 OTHER CHARGES 572500 SPECIAL EDUCATION EQUIPME	35,393.00 3,000.00 10,000.00	14,509.25 4,333.25 21,997.88	49,902.25 7,333.25 31,997.88	39,208.54 2,168.73 8,823.00	657.43 87.62 1,959.66	10,036.28 5,076.90 21,215.22	79.9% 30.8% 33.7%
TOTAL SPECIAL EDUCATION PROGRA	3,637,296.00	-526,867.78	3,110,428.22	2,624,725.90	48,759.07	436,943.25	86.0%
71300 VOCATIONAL EDUCATION PROGRAM	 						
518900 OTHER SALARIES & WAGES 533600 MAINT/REPAIR SRVCS- EQUIP 542900 INSTRUCTIONAL SUPP & MATE 549900 OTHER SUPPLIES AND MATERI 559900 OTHER CHARGES 573000 VOCATIONAL INSTRUCTION EQ	.00 750.00 20,000.00 .00 .00 238,483.00 259,233.00	10,000.00 .00 .00 36,706.06 3,000.00 28,300.08 78,006.14	10,000.00 750.00 20,000.00 36,706.06 3,000.00 266,783.08 337,239.14	.00 .00 1,633.53 6,930.66 2,000.00 181,923.42	.00 .00 6,498.16 .00 .00 29,815.54 36,313.70	10,000.00 750.00 11,868.31 29,775.40 1,000.00 55,044.12 108,437.83	.0% .0% 40.7% 18.9% 66.7% 79.4%
72120 HEALTH SERVICES							
\$10500 SUPERVISOR/DIRECTOR \$18900 OTHER SALARIES & WAGES \$20100 SOCIAL SECURITY \$20400 STATE RETIREMENT \$20600 LIFE INSURANCE \$20700 MEDICAL INSURANCE \$21200 EMPLOYER MEDICARE \$35500 TRAVEL \$49900 OTHER SUPPLIES AND MATERI \$52400 IN SERVICE/STAFF DEVELOPM \$59900 OTHER CHARGES \$73500 HEALTH EQUIPMENT	56,953.00 .00 3,531.00 7,324.00 32.00 16,626.00 826.00 500.00 1,000.00 4,800.00 2,000.00 61,408.00	.00 .00 .00 .00 .00 .00 .00 .00 -1,800.00 -1,000.00 2,800.00	56,953.00 .00 3,531.00 7,324.00 32.00 16,626.00 826.00 500.00 1,000.00 3,000.00 1,000.00 64,208.00	39,203.66 2,190.92 2,347.16 5,717.33 23.40 11,813.13 548.94 170.13 771.39 3,669.20 50.00 52,239.64	.00 .00 .00 .00 .00 .00 .00 .00	17,749.34 -2,190.92 1,183.84 1,606.67 8.60 4,812.87 277.06 329.87 228.61 -669.20 950.00 11,968.36	68.8% 100.0% 66.5% 78.1% 73.1% 71.1% 66.5% 34.0% 77.1% 122.3% 5.0% 81.4%
TOTAL HEALTH SERVICES	155,000.00	.00	155,000.00	118,744.90	.00	36,255.10	76.6%
72130 OTHER STUDENT SUPPORT							
512300 GUIDANCE PERSONNEL 513000 SOCIAL WORKERS	71,114.00 45,665.00	64,453.00 1,341.00	135,567.00 47,006.00	71,928.88 31,337.36	.00	63,638.12 15,668.64	53.1% 66.7%

ACCOUNTS FOR: 142 SCHOOL FEDERAL PROJECTS	ORIGINAL APPROI	TRANFRS/ P ADJSTMTS	REVISED BUDGET	YTD EXPENDED	ENCUMBRANCES	AVAILABLE BUDGET	PCT USED
516200 CLERICAL PERSONNEL 518900 OTHER SALARIES & WAGES 520100 SOCIAL SECURITY 520400 STATE RETIREMENT 520600 LIFE INSURANCE	22,906.00 29,949.00 14,178.00 25,287.00 159.00	.00 90,866.20 5,432.93 14,337.60 119.00	22,906.00 120,815.20 19,610.93 39,624.60 278.00	12,292.95 68,868.78 10,545.61 18,483.12 175.72	.00 .00 .00 .00	10,613.05 51,946.42 9,065.32 21,141.48 102.28	53.7% 57.0% 53.8% 46.6% 63.2%
520700 MEDICAL INSURANCE 521200 EMPLOYER MEDICARE 530700 COMMUNICATION 530900 CONTRACTS W/ GOV AGENCIES 531600 CONTRIBUTIONS	37,305.00 3,316.00 700.00 90,000.00	29,486.00 1,270.43 800.00 -90,000.00 133,672.00	66,791.00 4,586.43 1,500.00 .00 133,672.00	47,404.94 2,466.34 1,394.22 .00 .00	.00 .00 .00 .00	19,386.06 2,120.09 105.78 .00 133,672.00	71.0% 53.8% 92.9% .0%
535500 TRAVEL 539900 OTHER CONTRACTED SERVICES 549900 OTHER SUPPLIES AND MATERI 552400 IN SERVICE/STAFF DEVELOPM 559900 OTHER CHARGES 579000 OTHER EQUIPMENT	1,000.00 24,000.00 36,500.00 45,300.00 76,445.00	64,000.00 102,099.07 48,528.67 17,132.00 -16,393.16 31,000.00	65,000.00 126,099.07 85,028.67 62,432.00 60,051.84 31,000.00	1,501.53 27,785.06 25,112.37 22,116.53 13,632.35	.00 50,352.64 9,083.16 2,999.00 7,389.22 .00	63,498.47 47,961.37 50,833.14 37,316.47 39,030.27 31,000.00	2.3% 62.0% 40.2% 40.2% 35.0%
TOTAL OTHER STUDENT SUPPORT	523,824.00	498,144.74	1,021,968.74	355,045.76	69,824.02	597,098.96	41.6%
72210 REGULAR INSTRUCTION SUPPORT							
510500 SUPERVISOR/DIRECTOR 514000 SALARY SUPPLEMENTS 516100 SECRETARY(S) 516800 TEMPORARY PERSONNEL 518900 OTHER SALARIES & WAGES 520100 SOCIAL SECURITY 520400 STATE RETIREMENT 520600 LIFE INSURANCE 520700 MEDICAL INSURANCE 521200 EMPLOYER MEDICARE 530700 COMMUNICATION 530800 CONSULTANTS 531600 CONTRIBUTIONS 534800 POSTAL CHARGES 535500 TRAVEL 539900 OTHER CONTRACTED SERVICES 543200 LIBRARY BOOKS/MEDIA 543700 PERIODICALS 549900 OTHER SUPPLIES AND MATERI	224,836.00 .00 19,684.00 2,822,152.00 190,133.00 326,425.00 2,066.00 501,276.00 44,467.00 3,186.00 53,000.00 .00 63,079.00 1,131,649.00 10,000.00 51,562.00	26,262.02 338,193.62 4.00 13,200.00 853,391.20 76,372.71 117,183.60 235.00 59,967.05 19,045.98 1,746.77 -30,167.62 420,000.00 -59,079.00 -580,832.22 5,000.00 64.00 35,046.89	251,098.02 338,193.62 19,688.00 13,200.00 3,675,543.20 266,505.71 443,608.60 2,301.00 561,243.05 63,512.98 4,932.77 22,832.38 420,000.00 4,000.00 550,816.78 15,000.00 86,608.89	185,835.36 31,960.00 15,208.47 1,982.50 2,172,929.51 143,229.00 250,153.41 1,683.05 438,155.81 33,523.24 1,746.73 19,687.60 .00 .28.11 212,459.02 3,043.06 .44,915.74	.00 .00 .00 .00 .00 .00 .00 .00 .00 .00	65,262.66 306,233.62 4,479.53 11,217.50 1,502,613.69 123,276.71 193,455.19 617.95 123,087.24 29,989.74 3,186.04 2,344.78 420,000.00 1.00 3,971.89 286,524.07 10,014.30 600.00 34,262.68	74.0% 9.5% 77.2% 15.0% 159.1% 53.7% 56.4% 73.1% 78.1% 52.8% 35.4% 89.7% .0% .7% 48.0% 33.2% 60.4%
552400 IN SERVICE/STAFF DEVELOPM 559900 OTHER CHARGES	367,642.00	-6,882.96 -1,726,502.00	360,759.04 280.00	94,515.17 280.00	17,920.18 .00	248,323.69	31.2% 100.0%

05/07/2020 09:23 MUNISReports |CLARKSVILLE-MONTGOMERY CO. SCHOOL SYSTEM | YTD BUDGET REPORT 3-31-20 EXPENSES

|P 18 |glytdbud

ACCOUNTS FOR: 142 SCHOOL FEDERAL PROJECTS	ORIGINAL APPROP	TRANFRS/ ADJSTMTS	REVISED BUDGET	YTD EXPENDED	ENCUMBRANCES	AVAILABLE BUDGET	PCT USED
579000 OTHER EQUIPMENT	552,530.00	-320,090.97	232,439.03	56,938.59	5,199.60	170,300.84	26.7%
TOTAL REGULAR INSTRUCTION SUPP	8,091,005.00	-757,840.93	7,333,164.07	3,708,274.37	85,126.58	3,539,763.12	51.7%
72220 SPECIAL EDUCATION SUPPORT							
512400 PSYCHOLOGICAL PERSONNEL 513100 MEDICAL PERSONNEL 516100 SECRETARY(S) 518900 OTHER SALARIES & WAGES 520100 SOCIAL SECURITY 520400 STATE RETIREMENT 520600 LIFE INSURANCE 520700 MEDICAL INSURANCE 521200 EMPLOYER MEDICARE 521200 CONTRACTS W/ PRIVATE AGEN 534800 POSTAL CHARGES 535500 TRAVEL 539900 OTHER CONTRACTED SERVICES 549900 OTHER SUPPLIES AND MATERI 552400 IN SERVICE/STAFF DEVELOPM 559900 OTHER CHARGES	546,537.00 50,684.00 666,794.00 78,369.00 135,944.00 777.00 193,055.00 18,328.00 .00 100.00 3,200.00 1,000.00 12,050.00 5,000.00 1,000.00	.00 115,310.00 .00 -135,445.00 -1,248.00 -2,589.00 .00 -292.00 50,000.00 .00 -1,200.00 -1,200.00 -1,000.00 16,356.55 13,050.00 .00 52,910.55	546,537.00 115,310.00 50,684.00 531,349.00 77,121.00 133,355.00 745.00 193,055.00 18,036.00 50,000.00 2,000.00 2,000.00 28,406.55 18,050.00 1,000.00	410,789.00 66,139.57 38,992.04 374,720.38 52,292.81 88,994.88 549.64 167,614.22 12,229.77 .00 815.55 .00 10,664.55 14,296.30 672.35	.00 .00 .00 .00 .00 .00 .00 .00 .00 .00	135,748.00 49,170.43 11,691.96 156,628.62 24,828.19 44,860.12 195.36 25,440.78 5,806.23 50,000.00 1,184.45 .00 17,742.00 3,753.70 193.65 526,843.49	75.2% 57.4% 76.9% 70.5% 67.8% 66.7% 73.8% 67.8% .0% 40.8% .0% 37.5% 79.2% 80.6%
72230 VOCATIONAL EDUCATION SUPPORT							
535500 TRAVEL 539900 OTHER CONTRACTED SERVICES 552400 IN SERVICE/STAFF DEVELOPM TOTAL VOCATIONAL EDUCATION SUP	200.00 .00 4,500.00 4,700.00	28,800.00 10,000.00 7,500.00 46,300.00	29,000.00 10,000.00 12,000.00 51,000.00	19,350.96 .00 6,037.86 25,388.82	.00 .00 5,530.00 5,530.00	9,649.04 10,000.00 432.14 20,081.18	66.7% .0% 96.4% 60.6%
72620 MAINTENANCE OF PLANT							
539900 OTHER CONTRACTED SERVICES 579000 OTHER EQUIPMENT	.00	173,000.00 212,949.99	173,000.00 212,949.99	134,122.20 146,438.94	24,127.91 12,350.09	14,749.89 54,160.96	91.5% 74.6%
TOTAL MAINTENANCE OF PLANT	.00	385,949.99	385,949.99	280,561.14	36,478.00	68,910.85	82.1%

05/07/2020 09:23 MUNISReports |CLARKSVILLE-MONTGOMERY CO. SCHOOL SYSTEM |YTD BUDGET REPORT 3-31-20 EXPENSES |P 19 |glytdbud

ACCOUNTS FOR: 142 SCHOOL FEDERAL PROJECTS	ORIGINAL APPROP	TRANFRS/ ADJSTMTS		YTD EXPENDED	ENCUMBRANCES	AVAILABLE BUDGET	PCT USED
72710 TRANSPORTATION							
514600 BUS DRIVERS 518900 OTHER SALARIES & WAGES 520100 SOCIAL SECURITY 520400 STATE RETIREMENT 521200 EMPLOYER MEDICARE 531300 CONTRACTS W/ PARENTS 539900 OTHER CONTRACTED SERVICES 559900 OTHER CHARGES TOTAL TRANSPORTATION	724,546.00 524,336.00 44,922.00 93,176.00 1,167.00 2,000.00 7,500.00 4,000.00 1,401,647.00	-17,796.62 .00 -1,103.12 -1,629.96 -257.80 -2,000.00 -1,719.26 1,100.00	706,749.38 524,336.00 43,818.88 91,546.04 909.20 .00 5,780.74 5,100.00	660,058.72 524,336.00 42,146.93 86,904.43 518.25 .00 1,839.72 745.15	.00 .00 .00 .00 .00 .00 .00	46,690.66 .00 1,671.95 4,641.61 390.95 .00 3,941.02 4,354.85 61,691.04	93.4% 100.0% 96.2% 94.9% 57.0% .0% 31.8% 14.6%
99100 TRANSFERS OUT							
550400 INDIRECT COST 559000 TRANSFERS TO OTHER FUNDS	685,066.00 1,000,000.00	-160,903.16 697,406.00	524,162.84 1,697,406.00	.00	.00	524,162.84 1,697,406.00	.0%
TOTAL TRANSFERS OUT	1,685,066.00	536,502.84	2,221,568.84	.00	.00	2,221,568.84	. 0%
TOTAL SCHOOL FEDERAL PROJECTS	22,262,852.00	587,571.47	22,850,423.47	13,005,625.23	352,619.44	9,492,178.80	58.5%

Child Nutrition Fund Balance Sheet For the Period Ending March 31, 2020

Assets: Petty Cash Cash in Bank Cash on Deposit w/Trustee Accounts Receivable Bad Checks Receivable Due From Other Governments Due From Other Funds Child Nutrition Inventory Total Assets Estimated Revenues Less Revenues Rec'd to Date Estimated Revenues not Received		2,825.00 1,610,059.87 5,474,987.68 1,952.96 443.25 (210.41) 308,039.01 18,603,505.00 (11,459,592.73)	7,398,097.36 7,143,912.27
Total Debits			14,542,009.63
Liabilities: Accounts Payable Payroll Deductions Due to Other Funds Customer Deposits Payable		154,157.11 271,775.75 1,582,897.29	
Totał Liabilities			2.008,830.15
Appropriations From Estimated Revenues From Estimated Reserves Total Appropriations Less Expenditures Less Encumbrances Total Expenditures & Encumbrances Unencumbered Budget Balance	18,603,505.00 1,113,205.00 (13,224,075.53) (2,239,221.95)	19,716,710.00 (15,463,297.48)	4,253,412.52
Reserves:			
Reserve for Encumbrances - Current Year		2,239,221.95	
Reserve for Encumbrances - Prior Year		-	
Non-Spendable - Inventory		121,249.37	
Restricted for Oper Non-Inst Serv 6/30/19 Less Appropriations Plus Adjustments Estimated Reserve 6/30/20	7,032,500.64 (1,113,205.00)	5,919,295.64	
Total Reserves		_	8,279,766.96
Total Credits		-	14,542,009.63

Child Nutrition Fund Trustee Account Cash Reconcilement March 31, 2020

Cash on Deposit with Trustee	2,162,486.62		
Plus Receipts for Month	4,753,267.03		
Total Available Funds		6,915,753.65	
Less Cash Disbursements:			
Warrants Issued Wire Transfers Trustee's Commission	(921,927.45) (518,851.02)		
Total Cash Disbursements		(1,440,778.47)	
Plus Voided Checks		12.50	
Book Balance			5,474,987.68
Plus Outstanding Warrants Plus Wire Transfers In Transit			166,348.60
Less Adjustments between Funds			(643.43)
Trustee's Report Balance			5,640,692.85

Child Nutrition Bank Account Cash Reconcilement March 31, 2020

Cash on Deposit in Bank		1,238,158.20	
Plus Receipts for: Sale of Lunches Parent On Line Returned Checks Re-Deposited Returned Checks Rebates Returned Checks Fees Charges Paid Return of Change Fund Total Receipts	74,462.96 297,408.71 30.00 - - - -	371,901.67	
Total Available Cash		1,610,059.87	
Less Cash Disbursements:			
Warrants Issued Bad Checks Returned Service Charge	- - -		
Total Cash Disbursements			
Book Balance			1,610,059.87
Plus Outstanding Checks Plus Change Funds (To be Distributed) Plus Deposit Not Ours Posted in error by Bank Less Deposits in Transit		-	5.00 (967.65)
Bank Balance		=	1,609,097.22

ACCOUNTS FOR: 143 CHILD NUTRITION	ORIGINAL ESTIM REV	ESTIM REV ADJSTMTS	REVISED EST REV	ACTUAL YTD REVENUE	REMAINING REVENUE	PCT COLL
73100 FOOD SERVICE						
43521 LUNCH PAYMENTS-CHILDREN 43522 LUNCH PAYMENTS-ADULTS 43523 INCOME FROM BREAKFAST 43525 A LA CARTE SALES 43990 OTHER CHARGES FOR SERVICES 44110 INTEREST EARNED 44130 SALE OF MATERIALS & SUPPLI 44170 MISCELLANEOUS REFUNDS 44530 SALE OF EQUIPMENT 44570 CONTRIB & GIFTS 46520 SCHOOL FOOD SERVICE 47111 SECTION 4-LUNCH 47112 USDA - COMMODITIES 47113 BREAKFAST 47114 USDA - OTHER	3,441,306.00 170,960.00 178,637.00 1,257,355.00 30,000.00 23,767.00 38,933.00 509.00 10,000.00 .00 144,279.00 8,774,242.00 1,098,627.00 3,434,890.00	.00 .00 .00 .00 .00 .00 .00 .00 .00 .00	3,441,306.00 170,960.00 178,637.00 1,257,355.00 30,000.00 23,767.00 38,933.00 509.00 10,000.00 144,279.00 8,774,242.00 1,098,627.00 3,434,890.00	1,678,042.83 78,100.50 99,449.40 660,113.40 23,966.35 15,099.49 30,440.39 766.00 35,811.92 59.09 160,518.05 6,100,369.80 .00 2,532,295.51 44,560.00	1,763,263.17 92,859.50 79,187.60 597,241.60 6,033.65 8,667.51 8,492.61 -257.00 -25,811.92 -59.09 -16,239.05 2,673,872.20 1,098,627.00 902,594.49 -44,560.00	48.8% 45.7% 55.7% 52.5% 79.9% 63.5% 78.2% 150.5% 358.1% 100.0% 111.3% 69.5% .0% 73.7% 100.0%
TOTAL FOOD SERVICE	18,603,505.00	.00	18,603,505.00	11,459,592.73	7,143,912.27	61.6%
TOTAL CHILD NUTRITION	18,603,505.00	.00	18,603,505.00	11,459,592.73	7,143,912.27	61.6%
TOTAL REVENUES	18,603,505.00	.00	18,603,505.00	11,459,592.73	7,143,912.27	

ACCOUNTS FOR: 143 CHILD NUTRITION	ORIGINAL APPROP	TRANFRS/ ADJSTMTS		YTD EXPENDED	ENCUMBRANCES	AVAILABLE BUDGET	PCT USED
73100 FOOD SERVICE							
\$10500 SUPERVISOR/DIRECTOR \$14000 SALARY SUPPLEMENTS \$14700 TRUCK DRIVERS \$14700 TRUCK DRIVERS \$16100 SECRETARY(S) \$16500 CAFETERIA PERSONNEL \$16600 CUSTODIAL PERSONNEL \$18700 OVERTIME PAY \$18900 OTHER SALARIES & WAGES \$20100 SOCIAL SECURITY \$20400 STATE RETIREMENT \$20600 LIFE INSURANCE \$21700 MEDICAL INSURANCE \$21700 EMPLOYER MEDICARE \$21700 EMPLOYER MEDICARE \$21700 RETIREMENT-HYBRID STABILI \$30600 BANK CHARGES \$30700 COMMUNICATION \$32000 DUES AND MEMBERSHIPS \$32900 LAUNDRY SERVICE \$33300 LICENSES \$33800 MAINT/REPAIR SRVCS- VEHIC \$34900 PRINTING, STATIONERY AND \$35500 TRAVEL \$39900 OTHER CONTRACTED SERVICES \$41800 EQUIPMENT AND MACHINERY P \$42200 FOOD SUPPLIES \$4300 UBRICANTS \$43500 OFFICE SUPPLIES \$45000 TIRES AND TUBES \$45100 UNIFORMS \$45200 UTILITIES \$45300 VEHICLE PARTS \$46900 USDA - COMMODITIES \$47100 SOFTWARE \$49900 OTHER SUPPLIES AND MATERI \$51300 WORKER'S COMP INSURANCE \$52400 IN SERVICE/STAFF DEVELOPM \$59900 OTHER CHARGES \$70100 ADMINISTRATIVE EQUIPMENT	261,578.00 20,000.00 124,331.00 169,138.00 4,448.411.00 60,000.00 589,426.00 366,933.00 710,897.00 8,960.00 1,540,818.00 39,090.00 1,097.00 6,772.00 12,935.00 70,000.00 1,000.00	.00 .00 .00 .00 .00 .00 .00 .00 .00 .00	261,578.00 20,000.00 124,331.00 169,138.00 4,448,411.00 245,411.00 60,000.00 589,426.00 366,933.00 710,897.00 1,540,818.00 85,816.00 39,090.00 1,097.00 1,000.00	196,183,45 .00 81,782,32 124,384,86 3,095,625,93 174,854,37 23,518,06 436,127,96 236,532,27 499,957,00 5,768,21 1,175,432,63 55,414,42 20,602,37 226,41 6,971,10 11,695,00 46,638,39 3,040,00 20,00 46,638,39 3,040,00 20,00 6,548,06 547,773,04 63,420,65 5,429,104,75 9,512,36 5,429,104,75 9,512,36 .00 21,312,04 .00 31,865,00 489,811,84 1,693,08 13,875,29 587,41 5,486,29 133,126,41	.00 .00 .00 .00 .00 .00 .00 .00 .00 .00	65,394.55 20,000.00 42,548.68 44,753.14 1,352,785.07 70,556.63 36,481.94 133,298.04 130,400.73 210,940.00 3,191.79 365,385.37 30,401.58 18,487.63 870.59 -199.10 1,240.00 -4,970.00 60.00 980.00 1,000.00 4,043.94 353,856.60 106,745.35 -351,673.01 -81.36 400.00 8,174.73 1,800.00 6,865.08 70,036.84 2,413.52 1,098,627.00 -6,365.00 59,221.67 38,306.92 118,255.71 7,412.59 9,513.71 182,251.59	75.0% .0% 65.8% 73.5% 69.6% 71.2% 39.2% 74.0% 64.5% 70.3% 64.6% 52.7% 20.6% 102.9% 90.4% 107.1% 98.1% 2.0% .0% 61.8% 70.4% 37.3% 105.3% 100.9% .0% 72.8% .0% .0% 37.3% 100.9% .0% .0% .0% .0% .0% .0% .0% .0
TOTAL FOOD SERVICE	19,716,710.00	.00	19,716,710.00	13,224,075.53	2,239,221.95	4,253,412.52	78.4%

05/07/2020 09:23 MUNISReports | CLARKSVILLE-MONTGOMERY CO. SCHOOL SYSTEM | YTD BUDGET REPORT 3-31-20 EXPENSES

|P 21 |glytdbud

ACCOUNTS FOR: 143 CHILD NUTRITION	ORIGINAL APPROP	TRANFRS/ ADJSTMTS	REVISED BUDGET	YTD EXPENDED	ENCUMBRANCES	AVAILABLE BUDGET	PCT USED
TOTAL CHILD NUTRITION	19,716,710.00	.00 19,7	16,710.00	13,224,075.53	2,239,221.95	4,253,412.52	78.4%

Transportation Fund Balance Sheet For the Period Ending March 31, 2020

Assets:			
Cash on Deposit w/Trustee		5,177,907.16	
Accounts Receivable Due From Other Funds		21,227.96	
Property Taxes Receivable		2 024 000 50	
Less Allowance for Uncollected Property Taxes		2,034,969.58 (41,034.23)	
Total Assets		(41,004.20)	7.193.070.47
			.,,
Estimated Revenues		16,045,117.00	
Less Revenues Rec'd to Date Estimated Revenues not Received	_	(13,652,707.77)	
Estimated Revenues not Received			2,392,409.23
Total Debits			9,585,479.70
		:	0,000,110110
3 1 1 190			
Liabilities:			
Accrued Payroll Accounts Payable		-	
Payroll Deductions		147,852.29	
Due to Other Funds		263.60	
Due to Primary Government		1,440.00	
Deferred Revenue		1,989,852.23	
Total Liabilities			2,139,408.12
Appropriations			
From Estimated Revenues	16,045,117.00		
From Estimated Reserves	1,131,047.00		
Total Appropriations	.,,,,,,,,,,,,,,,,,,,,,,,,,,,,,,,,,,,,,,	17,176,164.00	
Less Expenditures	(10,859,473.38)		
Less Encumbrances	(1,924,139.52)		
Total Expenditures & Encumbrances		(12,783,612.90)	
Unencumbered Budget Balance			4,392,551.10
			1,22=,
Fund Balance & Reserves:			
Reserve for Encumbrances-Current Year		1,924,139.52	
Reserve for Encumbrances-Prior Year			
Committed - Support Services 6/30/19	2,256,032.81		
Less Appropriations	(1,131,047.00)		
Plus Adjustments	4,395.15		
Estimated Reserve 6/30/20		1,129,380.96	
Total Fund Balance & Reserves			3,053,520.48
		-	0,000,020.70
Total Credits			9,585,479.70

Transportation Fund Cash Reconcilement March 31, 2020

Cash on Deposit with Trustee	4,914,829.84	
Plus Receipts for Month	1,616,646.74	
Total Available Funds	6,531,476.	58
Less Cash Disbursements:		
Warrants Issued Wire Transfers Trustee's Commission	(526,475.40) (822,706.29) (4,553.83)	
Total Cash Disbursements	(1,353,735.	52)
Plus Voided Checks	166.	10
Book Balance		5,177,907.16
Plus Outstanding Warrants Plus Wire Transfers in Transit Plus Adjustments Between Funds		9,552.78 5,642.89 643.43
Trustee's Report Balance		5,193,746.26

05/07/2020 09:21 MUNISReports |CLARKSVILLE-MONTGOMERY CO. SCHOOL SYSTEM |YTD BUDGET REPORT 3-31-20 REVENUES |P 5 |glytdbud

ACCOUNTS FOR: 144 TRANSPORTATION FUND	ORIGINAL ESTIM REV	ESTIM REV ADJSTMTS	REVISED EST REV	ACTUAL YTD REVENUE	REMAINING REVENUE	PCT COLL
00000 NON CHARGE						
40110 CURR PROP TAX 40120 TRUSTEE'S COLLECTIONS-PRIO 40125 TRUSTEE'S COLLECTIONS-BANK 40130 CIRCUIT CLERK 40140 INTEREST & PENALTY 40162 PYMTS IN LIEU OF TAXS-LOC 40320 BANK EXCISE TAX 44130 SALE OF MATERIALS & SUPPLI 44145 SALE OF RECYCLED MATERIALS 44170 MISCELLANEOUS REFUNDS 44560 DAMAGES RECOVERED FROM IND 46511 BASIC EDUCATION PROG	1,966,800.00 60,000.00 26,000.00 15,000.00 41,480.00 3,000.00 2,500.00 3,200.00 9,000.00 1,000.00 12,168,500.00	.00 .00 .00 .00 .00 .00 .00 .00 .00	1,966,800.00 60,000.00 26,000.00 15,000.00 41,480.00 3,000.00 2,500.00 3,200.00 9,000.00 1,000.00 12,168,500.00	2,376,496.39 42,884.81 882.89 20,643.42 12,949.17 50,416.02 14,071.47 1,538.36 874.80 14,228.74 812.00 9,734,800.00 12,270,598.07	-409,696.39 17,115.19 -882.89 5,356.58 2,050.83 -8,936.02 -11,071.47 961.64 2,325.20 -5,228.74 188.00 2,433,700.00 2,025,881.93	120.8% 71.5% 100.0% 79.4% 86.3% 121.5% 469.0% 61.5% 27.3% 158.1% 81.2% 80.0%
72000 SUPPORT SERVICES	·					
44530 SALE OF EQUIPMENT 46980 OTHER STATE GRANTS 47143 EDUCATION OF THE HANDICAPP 48990 OTHER GOV AND CITZ GROUPS	40,000.00 .00 1,291,137.00 105,000.00	.00 312,500.00 .00 .00	40,000.00 312,500.00 1,291,137.00 105,000.00	6,428.90 .00 1,270,680.80 105,000.00	33,571.10 312,500.00 20,456.20 .00	16.1% .0% 98.4% 100.0%
TOTAL SUPPORT SERVICES	1,436,137.00	312,500.00	1,748,637.00	1,382,109.70	366,527.30	79.0%
TOTAL TRANSPORTATION FUND	15,732,617.00	312,500.00	16,045,117.00	13,652,707.77	2,392,409.23	85.1%
TOTAL REVENUES	15,732,617.00	312,500.00	16,045,117.00	13,652,707.77	2,392,409.23	

ACCOUNTS FOR: 144 TRANSPORTATION FUND	ORIGINAL APPROP	TRANFRS/ ADJSTMTS	REVISED BUDGET	YTD EXPENDED	ENCUMBRANCES	AVAILABLE BUDGET	PCT USED
72310 BOARD OF EDUCATION							
551000 TRUSTEE'S COMMISSION	43,000.00	.00	43,000.00	50,221.04	.00	-7,221.04	116.8%
TOTAL BOARD OF EDUCATION	43,000.00	.00	43,000.00	50,221.04	.00	-7,221.04	116.8%
72710 TRANSPORTATION							
510500 SUPERVISOR/DIRECTOR 514000 SALARY SUPPLEMENTS 514200 MECHANIC(S) 514600 BUS DRIVERS 514800 DISPATCHERS/RADIO OPERATO 516100 SECRETARY(S) 516800 TEMPORARY PERSONNEL 518700 OVERTIME PAY 518900 OTHER SALARIES & WAGES 520100 SOCIAL SECURITY 520400 STATE RETIREMENT 520600 LIFE INSURANCE 521700 MEDICAL INSURANCE 521700 RETIREMENT-HYBRID STABILI 530700 COMMUNICATION 531300 CONTRACTS W/ PARENTS 532000 DUES AND MEMBERSHIPS 532900 LAUNDRY SERVICE 533300 LICENSES 533600 MAINT/REPAIR SRVCS- EQUIP 533800 MAINT/REPAIR SRVCS- VEHIC 534000 MEDICAL AND DENTAL SERVIC 535400 TRANSPORTOTHER THAN STU 539900 OTHER CONTRACTED SERVICES 542200 FOOD SUPPLIES 542300 FUEL OIL 542400 GARAGE SUPPLIES 542500 GASOLINE 543300 OFFICE SUPPLIES 543500 OFFICE SUPPLIES	235,402.00 220,000.00 789,989.00 5,417,103.00 142,036.00 202,098.00 274,716.00 122,000.00 1,335,529.00 541,811.00 1,011,892.00 13,620.00 2,168,590.00 126,713.00 70,873.00 11,000.00 2,500.00 2,000.00 7,000.00 4,000.00 35,000.00 12,000.00 195,300.00 195,300.00 195,300.00 195,300.00 195,300.00 195,300.00 195,000.00 195,000.00 195,000.00 195,000.00 195,000.00 195,000.00 195,000.00 17,900.00 17,900.00 17,900.00	.00 .00 .00 .00 .00 .00 .00 .00 .00 .00	235,402.00 220,000.00 789,989.00 5,417,103.00 142,501.00 202,098.00 274,716.00 122,000.00 1,335,529.00 541,811.00 1,011,892.00 13,620.00 2,168,590.00 126,713.00 70,873.00 111,000.00 2,500.00 2,000.00 10,000.00 4,000.00 35,000.00 12,000.00 17,500.00	176,551.45 12,924.99 583,286.82 4,041,255.75 109,616.03 148,315.68 96,171.24 112,057.55 1,039,679.38 360,463.34 747,016.68 8,621.19 1,636,033.75 85,127.90 35,169.55 105,048.00 1,785.00 4,356.10 3,073.32 23,300.63 2,975.79 35,285.00 195,300.00 4,630.79 810.00 11,086.41 7,246.28 505,319.67 18,366.48 8,032.47 81,558.98	.00 .00 .00 .00 .00 .00 .00 .00 .00 .00	58,850.55 207,075.01 206,702.18 1,375,847.25 32,884.97 53,782.32 178,544.76 9,942.45 295,849.62 181,347.66 264,875.32 4,998.81 532,556.25 41,585.10 35,703.45 .00 2,500.00 4,000.00 926.68 11,699.37 9,024.21 8,180.00 73,369.21 1,125.00 9,703.03 2,359.72 602,225.91 4,219.20 9,467.53 11,861.68	75.0% 5.9% 73.8% 74.6% 76.9% 73.4% 35.0% 91.9% 77.8% 66.5% 73.8% 67.2% 49.6% 100.0% 66.8% 66.0% 76.8% 60.0% 76.8% 89.3% 60.0% 76.8% 60.0% 76.8% 64.8% 83.6% 100.0% 5.9% 44.8% 83.6% 100.0% 5.9% 45.9%

05/07/2020 09:23 MUNISReports |CLARKSVILLE-MONTGOMERY CO. SCHOOL SYSTEM |YTD BUDGET REPORT 3-31-20 EXPENSES IP 23 Iglytdbud

ACCOUNTS FOR: 144 TRANSPORTATION FUND	ORIGINAL APPROP	TRANFRS/ ADJSTMTS		YTD EXPENDED	ENCUMBRANCES	AVAILABLE BUDGET	PCT USED
545300 VEHICLE PARTS 549900 OTHER SUPPLIES AND MATERI 551100 VEHICLE AND EQUIP INSURAN 552400 IN SERVICE/STAFF DEVELOPM 570800 COMMUNICATION EQUIPMENT 572900 TRANSPORTATION EQUIPMENT	400,000.00	.00	400,000.00	341,369.98	18,846.71	39,783.31	90.1%
	27,065.00	5,000.00	32,065.00	15,157.24	4,866.75	12,041.01	62.4%
	154,791.00	-45,064.00	109,727.00	109,727.00	.00	.00	100.0%
	30,000.00	.00	30,000.00	6,688.71	.00	23,311.29	22.3%
	7,000.00	.00	7,000.00	5,762.01	.00	1,237.99	82.3%
	1,624,800.00	312,500.00	1,937,300.00	30,081.18	1,815,242.52	91,976.30	95.3%
TOTAL TRANSPORTATION TOTAL TRANSPORTATION FUND	16,857,263.00	275,901.00	17,133,164.00	10,809,252.34	1,924,139.52	4,399,772.14	74.3%
	16,900,263.00	275,901.00	17,176,164.00	10,859,473.38	1,924,139.52	4,392,551.10	74.4%

Extended School Programs Fund Balance Sheet For the Period Ending March 31, 2020

Assets: Cash on Deposit w/Trustee Accounts Receivable Due from Other Funds		188,150.28 - -	
Total Assets			188,150.28
Estimated Revenues Less Revenues Rec'd to Date Estimated Revenues not Received		175,000.00 (6,280.00)	168,720.00
Total Debits		=	356,870.28
Liabilities: Accounts Payable Payroll Deductions Due to Other Funds		- - -	
Total Liabilities			•
Appropriations From Estimated Revenues From Estimated Reserves Total Appropriations Less Expenditures Less Encumbrances Total Expenditures & Encumbrances	175,000.00 10,415.00 - -	185,415.00	
Unencumbered Budget Balance			185,415.00
Fund Balance & Reserves:			
Reserve for Encumbrances-Current Year		-	
Reserve for Encumbrances-Prior Year		-	
Committed for Education 6/30/19 Less Appropriations Estimated Reserve 6/30/20	181,870.28 (10,415.00)	171,455.28	
Total Fund Balance & Reserves		_	171,455.28
Total Credits		_	356,870.28

Extended School Programs Fund Cash Reconcilement March 31, 2020

Cash on Deposit with Trustee	187,760.28		
Plus Receipts for Month	390.00		
Total Available Funds	•	188,150.28	
Less Cash Disbursements:			
Warrants Issued Wire Transfers Trustee's Commission	- - -		
Total Cash Disbursements		-	
Plus Voided Checks			
Book Balance			188,150.28
Plus Outstanding Warrants Plus Wire Transfers in Transit Plus Adjustments Between Funds			- - -
Trustee's Report Balance			188,150.28

05/07/2020 09:21 MUNISReports |CLARKSVILLE-MONTGOMERY CO. SCHOOL SYSTEM |YTD BUDGET REPORT 3-31-20 REVENUES |P 6 |glytdbud

ACCOUNTS FOR: 146 EXTENDED SCHOOL PRO	ORIGINAL GRAM ESTIM REV	ESTIM REV ADJSTMTS	REVISED EST REV	ACTUAL YTD REVENUE	REMAINING REVENUE	PCT COLL
71000 INSTRUCTION						
43513 TUITION-SUMMER SCHOOL 43517 TUITION OTHER - CR RECO	135,000.00 OVER 40,000.00	.00	135,000.00 40,000.00	.00 6,280.00	135,000.00 33,720.00	.0% 15.7%
TOTAL INSTRUCTION	175,000.00	.00	175,000.00	6,280.00	168,720.00	3.6%
TOTAL EXTENDED SCHOOL PROG	RAM 175,000.00	.00	175,000.00	6,280.00	168,720.00	3.6%
TOTAL REVE	NUES 175,000.00	.00	175,000.00	6,280.00	168,720.00	

ACCOUNTS FOR: 146 EXTENDED SCHOOL PROGRAM	ORIGINAL APPROP	TRANFRS/ ADJSTMTS	REVISED BUDGET	YTD EXPENDED	ENCUMBRANCES	AVAILABLE BUDGET	PCT USED
71100 REGULAR INSTRUCTION PROGRAM							
511600 TEACHERS 516300 EDUCATIONAL ASSISTANTS 520100 SOCIAL SECURITY 520400 STATE RETIREMENT 521200 EMPLOYER MEDICARE 539900 OTHER CONTRACTED SERVICES	90,000.00 6,800.00 6,002.00 10,513.00 1,404.00 40,525.00	.00 .00 .00 .00 .00	90,000.00 6,800.00 6,002.00 10,513.00 1,404.00 40,525.00	.00 .00 .00 .00 .00 .00	.00 .00 .00 .00 .00	90,000.00 6,800.00 6,002.00 10,513.00 1,404.00 40,525.00	.0% .0% .0% .0% .0%
TOTAL REGULAR INSTRUCTION PROG	155,244.00	.00	155,244.00	.00	.00	155,244.00	.0%
72310 BOARD OF EDUCATION							
551000 TRUSTEE'S COMMISSION	600.00	.00	600.00	.00	.00	600.00	. 0%
TOTAL BOARD OF EDUCATION	600.00	.00	600.00	.00	.00	600.00	.0%
72410 OFFICE OF THE PRINCIPAL							
513900 ASSISTANT PRINCIPALS 520100 SOCIAL SECURITY 520400 STATE RETIREMENT 521200 EMPLOYER MEDICARE	25,000.00 1,550.00 2,658.00 363.00	.00 .00 .00 .00	25,000.00 1,550.00 2,658.00 363.00	.00 .00 .00 .00	.00 .00 .00 .00	25,000.00 1,550.00 2,658.00 363.00	. 0% . 0% . 0% . 0%
TOTAL OFFICE OF THE PRINCIPAL	29,571.00	.00	29,571.00	.00	.00	29,571.00	. 0%
TOTAL EXTENDED SCHOOL PROGRAM	185,415.00	.00	185,415.00	.00	.00	185,415.00	. 0%

Capital Projects Fund Balance Sheet For the Period Ending March 31, 2020

Assets: Cash on Deposit w/Trustee Accounts Receivable Due From Other Funds Due From Other Governments		627,846.44 - - -	
Total Assets			627,846.44
Estimated Revenues Less Revenues Rec'd to Date Estimated Revenues not Rec'd		8,475,900.00 (1,000,000.00)	7,475,900.00
Total Debits			8,103,746.44
Liabilities: Accounts Payable Due to Other Funds Total Liabilities		- -	_
Appropriations From Estimated Revenues From Estimated Reserves Total Appropriations Less Expenditures Less Encumbrances Total Expenditures & Encumbrances	8,475,900.00 2,277,826.69 (2,650,040.25) (4,738,045.23)	10,753,726.69 (7,388,085.48)	
Unencumbered Budget Balance			3,365,641.21
Fund Balance & Reserves:			
Reserve for Encumbrances - Current Year		4,738,045.23	
Reserve for Encumbrances - Prior Year		-	
Restricted for Capital Projects 6/30/19 Less Appropriations Less Adjustments Estimated Reserve 6/30/20	2,277,886.69 (2,277,826.69) 	60.00	
Total Fund Balance & Reserves			4,738,105.23
Total Credits			8,103,746.44

Capital Projects Fund Cash Reconcilement March 31, 2020

Cash on Deposit with Trustee	234,704.88		
Plus Receipts for Month	1,000,000.00		
Total Available Funds		1,234,704.88	
Less Cash Disbursements: Warrants Issued Wire Transfers Trustee's Commission Total Cash Disbursements	(606,858.44) - -	(606,858.44)	
Plus Voided Warrants			
Book Balance			627,846,44
Plus Outstanding Warrants			216,492.21
Less Adjustments Between Funds			<u> </u>
Trustee's Report Balance		<u></u>	844,338.65

05/07/2020 09:21 MUNISReports |CLARKSVILLE-MONTGOMERY CO. SCHOOL SYSTEM |YTD BUDGET REPORT 3-31-20 REVENUES |P 7 |glytdbud

ACCOUNTS FOR: 177 EDUCATION CAPITAL PROJECTS	ORIGINAL ESTIM REV	ESTIM REV ADJSTMTS	REVISED EST REV	ACTUAL YTD REVENUE	REMAINING REVENUE	PCT COLL
00000 NON CHARGE						
49100 BONDS PROCEEDS	2,305,000.00	6,170,900.00	8,475,900.00	1,000,000.00	7,475,900.00	11.8%
TOTAL NON CHARGE	2,305,000.00	6,170,900.00	8,475,900.00	1,000,000.00	7,475,900.00	11.8%
TOTAL EDUCATION CAPITAL PROJEC	2,305,000.00	6,170,900.00	8,475,900.00	1,000,000.00	7,475,900.00	11.8%
TOTAL REVENUES	2,305,000.00	6,170,900.00	8,475,900.00	1,000,000.00	7,475,900.00	

05/07/2020 09:23 MUNISReports |CLARKSVILLE-MONTGOMERY CO. SCHOOL SYSTEM |YTD BUDGET REPORT 3-31-20 EXPENSES |P 25 |glytdbud

ACCOUNTS FOR: 177 EDUCATION CAPITAL PROJECTS	ORIGINAL APPROP	TRANFRS/ ADJSTMTS		YTD EXPENDED	ENCUMBRANCES	AVAILABLE BUDGET	PCT USED
91300 EDUCATION CAPITAL PROJECTS							
530400 ARCHITECTS 532100 ENGINEERING SERVICES 570600 BUILDING CONSTRUCTION 570700 BUILDING IMPROVEMENTS 570900 DATA PROCESSING EQUIPMENT 572000 PLANT OPERATION EQUIPMENT 572400 SITE DEVELOPMENT 579900 OTHER CAPITAL OUTLAY	.00 .00 .00 1,645,000.00 .00 .00 660,000.00	484,425.72 25,000.00 4,043,916.00 2,915,281.36 60,001.60 146,501.55 663,676.15 109,924.31	484,425.72 25,000.00 4,043,916.00 4,560,281.36 60,001.60 146,501.55 1,323,676.15 109,924.31	345,627.17 .00 264,729.30 1,458,439.20 .00 19,030.85 549,817.30 12,396.43	118,267.83 20,000.00 3,762,170.70 570,671.68 .00 554.04 266,380.98	20,530.72 5,000.00 17,016.00 2,531,170.48 60,001.60 126,916.66 507,477.87 97,527.88	95.8% 80.0% 99.6% 44.5% .0% 13.4% 61.7% 11.3%
TOTAL EDUCATION CAPITAL PROJEC	2,305,000.00	8,448,726.69	10,753,726.69	2,650,040.25	4,738,045.23	3,365,641.21	68.7%
TOTAL EDUCATION CAPITAL PROJEC	2,305,000.00	8,448,726.69	10,753,726.69	2,650,040.25	4,738,045.23	3,365,641.21	68.7%



CONSTRUCTION PROJECTS

Resolution	Project N	ame:	Active Project as of:
Number and Date: 19-12-10 12/9/2019	Rossview Elei Classroom		January 13, 2020
Scheduled	Design	ner:	Project#:
Completion Date:	Rufus Johnson	& Associates	
	Contrac	ctor:	C130
November 18, 2020	Boger Cons	struction	0.00
Substantial	Total Project	Paid to Date:	Construction
Completion Date:	Budget Amount:		Percent Complete
	\$4,026,900.00	\$283,227.84	7%

Progress:

- ⇒ Excavations filled in with shot rock to put construction pad at grade level
- Seventy-five percent of the footings have been dug & inspected by the State Fire Marshal; then poured with concrete (the contractor is intentionally leaving out a short section of footings for now to provide access in the middle at the front entrance)
- ⇒ The junction box for the underground drainage has been installed
- ⇒ The masons have completed grouting the c.m.u. up to finish floor grade







Project N	Project Name:		
	Montgomery Central Fueling Station		
Design	Designer:		
DBS & Ass	DBS & Associates		
	Contractor: Pride Concrete		
Total Project Budget Amount:	Paid to Date:	Construction Percent Complete	
\$286,095.00	\$286,095.00	100%	
	Montgomery Ce Static Design DBS & Ass Contrac Pride Con Total Project Budget Amount:	Montgomery Central Fueling Station Designer: DBS & Associates Contractor: Pride Concrete Total Project Budget Amount: Paid to Date:	

Progress:

- ⇒ Fuel dispensers installed and operational
- ⇒ Emergency shutoff switch and fire extinguisher installed
- ⇒ Unserviceable tanks emptied / new fuel tanks installed
- ⇒ Fencing installed around fueling station for security / safety
- Graveled and graded the area between the fence and the bus drivers' office for an accessible walking route to the office







CAPITAL PROJECTS

	g Difference						
Resolution	Project N	lame:	Active Project as of.	Resolution	Project N	Name:	Active Project as of
Number and Date: 18-6-6 6/11/2018	Liberty Eleme Re-Co		March 17, 2020	Number and Date: 18-6-6 6/11/2018 19-12-10 12/19/2019	Barksdale E Re-Re		April 24, 2020
Scheduled	Design	ner:	Project #:	Scheduled	Desig	ner:	Project #:
Completion Date:	Tremco	, Inc.	200000 • Discopera	Completion Date:	Tremco	, Inc.	
	Contra	ctor:	0405		Contra	ctor:	0405 / 0405
July 31, 2020	Brazo's U	rethane	C125	August 7, 2020	Eskola,	LLC	C125 / C135
Substantial	Total Project	Paid to Date:	Construction	Substantial	Total Project	Paid to Date:	Construction
Completion Date:	Budget Amount:		Percent Complete	Completion Date:	Budget Amount:		Percent Complete
	\$374,691.00	\$192,338.00	51%		\$406,100.00	\$323,579.50	80%
ogress:				Progress:			
The contractor has pressure	washed the upper and	lower roof of the	main building.	⇔ Contractor has begun demented	o & removal of section	ns of wet insula	tion.
Rust spots have been surfact a triple-layered system include				⇒ Wet insulation replaced wi	th new insulation boa	rd.	
The base coat application ha	as been started. This in s, and metal roof panels	nitial primer applic s/ribs prior to the	cation helps seal the cleaned colored layers being applied.	Recovery board decking re resistant cover board. The membranes and reduce ad	boards are treated to		
				Modified Bitumen Roofing slope or "flat" roof structure: ⇔ environmental elements. U 12-Year Leak Free Manufa	s) used to withstand I pon project completion	narsh exposure	to extreme



SITE IMPROVEMENT PROJECT

Resolution	Project Name:		Active Project as of:
Number and Date: 18-6-6 6/11/2018	New Provider School Resurfa		March 31, 2020
Scheduled	Contrac	ctor:	Project #:
Completion Date:			
June 26, 2020	Sessions Paving		C125
Substantial	Total Project	Paid to Date:	Construction
Completion Date:	Budget Amount:		Percent Complete
	\$199,828.65	\$0.00	0%

Progress:

- ⇒ Sidewalk removed and set for new pour
- ⇒ Old signage and shrubs removed





GENERAL PURPOSE PROJECTS





ART

GYMNASIUM

Northwest High School Baseball Backstop FY20

Contractor: Triple S. Contracting

Replaced baseball

Description: backstop due to safety

concerns

Project Amount: \$62,061.00

Status: 100% Complete

Northeast High School ADA Signs FY20

Contractor: Division X Specialties

Description: Installed ADA Compliant

Classroom Signs

Project Amount: \$635.00

Status: 100% Complete